Publix #1180 - Shoppes at Price Crossing

1251 S. Toledo Blade Boulevard North Port, FL 34288 Lat 27.067, Long -82.158

FOR LEASE

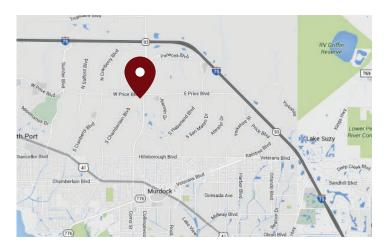


PROPERTY HIGHLIGHTS

- Sarasota Bradenton MSA
- Publix-Anchored
- Sarasota County's Largest and Fastest Growing City
- Located at a Signalized Intersection
- New Shopping Center with Attractive Facade
- Three Access Points
- Excellent Curb Appeal
- Strong Local and Neighborhood Tenant Mix
- Combined Traffic Count: 33,600 VPD



1,050 SF AVAILABLE



DEMOGRAPHICS	1 Mile	3 Miles	5 Miles	
Total Population	9,664	37,489	68,599	
Daytime Population	2,850	28,323	64,825	
Total Households	3,159	13,082	26,826	
Avg. HH Income	\$82,853	\$84,584	\$78,884	
Data provided by Placer Labs Inc. (www.placer.ai) & Esri				

Sandra Woodworth

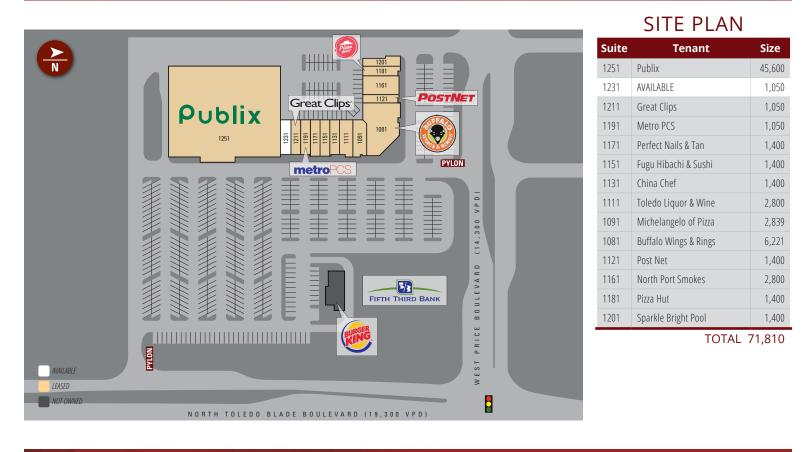
813.210.7509 | swoodworth@crossmanco.com 9950 Princess Palm Avenue, Suite 340, Tampa, FL



Publix #1180 - Shoppes at Price Crossing

1251 S. Toledo Blade Boulevard North Port, FL 34288 Lat 27.067, Long -82.158







Sandra Woodworth

813.210.7509 | **swoodworth@crossmanco.com** 9950 Princess Palm Avenue, Suite 340, Tampa, FL



Publix #1180 - Shoppes at Price Crossing

EST. # OF VISITS ANNUALLY

Saturday

Friday

Sunday

TOP 3 DAYS

1.16M

OF VISITS

189,007

187,966

181,944

1251 S. Toledo Blade Boulevard North Port, FL 34288 Lat 27.067, Long -82.158



OF VISITS

242,499

235,882

210.481

AVG. VISITS / CUSTOMER

6-7 PM

5-6 PM

7-8 PM

4 7.25

TOP 3 HOURS

FOOT TRAFFIC OVERVIEW

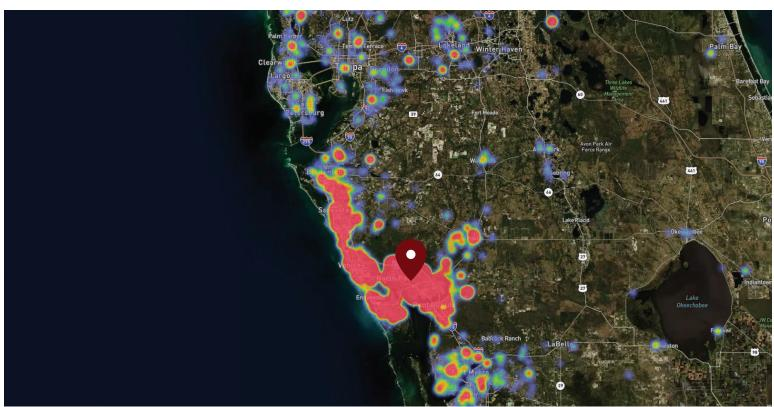




52 MIN

Data provided by Placer Labs Inc. (www.placer.ai) Oct 1, 2019 - Sept 30, 2020

SITE VISIT DENSITY



Red, orange, and yellow colors represent the location of 60% of site visitors

Data provided by Placer Labs Inc. (www.placer.ai)

Sandra Woodworth

813.210.7509 | **swoodworth@crossmanco.com** 9950 Princess Palm Avenue, Suite 340, Tampa, FL



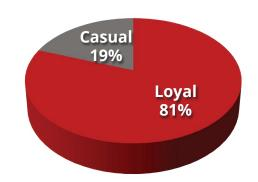
1251 S. Toledo Blade Boulevard North Port, FL 34288 Lat 27.067, Long -82.158

RANKING PERCENTILE - FOOT TRAFFIC

Area Shopping Centers	State	15 Miles	5 Miles
Shoppes at Price Crossing	73%	83%	83%
Area Grocers	State	15 Miles	5 Miles

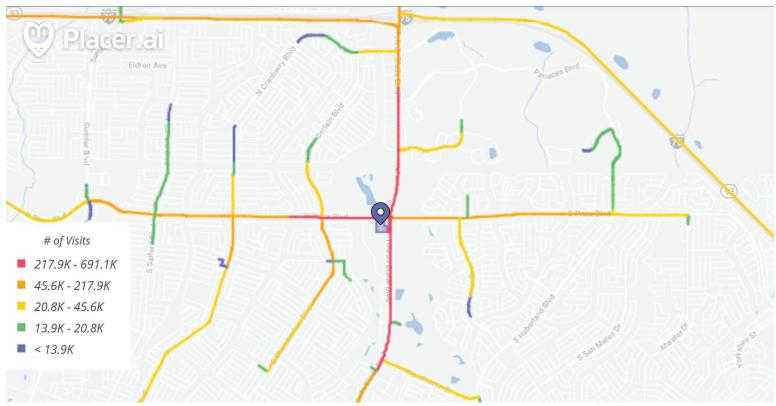
CUSTOMER LOYALTY

CHO



Data provided by Placer Labs Inc. (www.placer.ai)

CUSTOMER JOURNEY



Data provided by Placer Labs Inc. (www.placer.ai)

Sandra Woodworth

813.210.7509 | swoodworth@crossmanco.com 9950 Princess Palm Avenue, Suite 340, Tampa, FL

