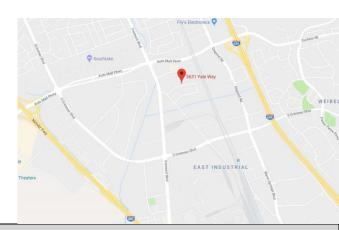
## Industrial Building For Lease 3631 Yale Way, Fremont



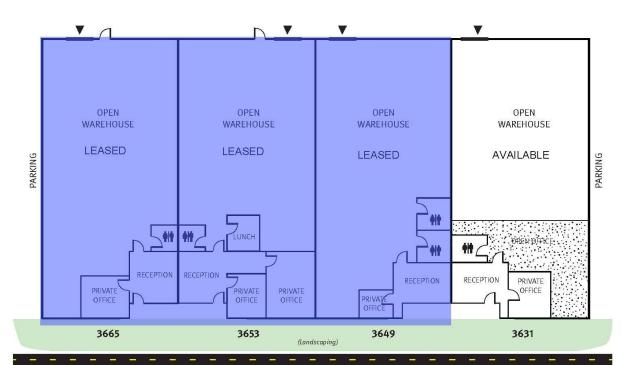
Space Available – 2,760 SF 3631 Yale – 2,760 SF Small office balance warehouse Grade Level Door 16' Clear Height
200 Amps (verify)
Easy access to 680/880
Please call to tour



For more information, please contact: Kevin Peixoto 408-557-0167 kevin@kpacommercial.com www.kpacommercial.com Lic. #: 01411086



## Industrial Building For Lease 3631 Yale Way, Fremont



YALE WAY

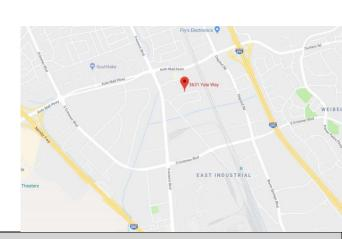
GRADE LEVEL DOOR
\*Not to Scale

R C I A L

For more information, please contact: Kevin Peixoto 408-557-0167

kevin@kpacommercial.com www.kpacommercial.com

Lic. #: 01411086



The information contained herein was obtained from sources believed reliable; however, KPA Commercial, Inc. makes no guarantees, warranties or representations as to the completeness or accuracy thereof. The presentation of this property is submitted subject to errors, omissions, change of price or conditions prior to sale or lease, or withdrawal without notice.