

KENT BUSINESS CENTER, BUILDING A & B

25316 - 25530 74th Avenue S | Kent, WA

Grant Rubenstein

425.289.2220 grant@rosenharbottle.com

Stossi Tsantilas

425.279.7943 stossit@rosenharbottle.com



PO Box 5003 Bellevue, WA 98009 - 5003









The information provided herein has been obtained from sources believed to be reliable, but no representation or warranty, express or implied, is made with respect to the accuracy or completeness of any such information. Each prospective buyer or tenant should independently investigate, evaluate and verify all information provided herein and any other matters deemed material. Please consult your attorney, tax advisor or other professional advisor. The terms of sale or lease set forth herein are subject to change or withdrawal at any time and without notice.

HIGH-IMAGE OFFICE/WAREHOUSE/FLEX SPACES

1,624 SF - 4,080 SF Available

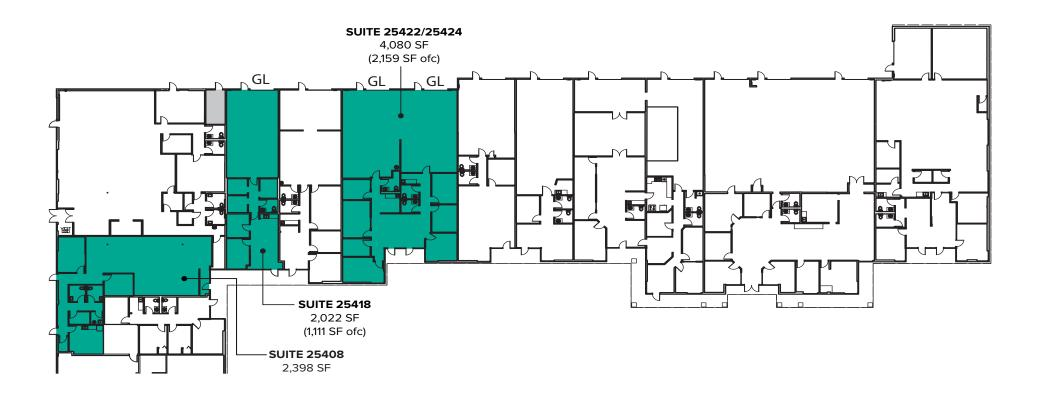
LOCATION FEATURES:

- Landlord Flexible on Office/Warehouse Ratios
- Varying Suite Sizes Ready to Lease
- Grade-Level Loading Doors
- Direct Entry to Suites
- 2.86/1,000 SF Parking Ratio
- Quick Access to State Route 167, SR 516 & Downtown
- Close-by Kent Station, Retail and Restaurant Amenities



BUILDING A FLOOR PLAN

Suite	Square Feet	Rate	Notes
25408	2,398 SF	\$15.00/SF, NNN	Office space with 2 private offices, 2 restrooms, open work area, and kitchenette. Available now.
25418	2,022 SF (1,111 SF ofc)	\$1.55/SF, NNN	Warehouse/Office space with private offices, reception area, 1 restroom, open warehouse area, and 1 grade-level roll-up door. Available now.
25422/25424	4,080 SF (2,159 SF ofc)	Call Agents	Warehouse/Office space with private offices, conference room, 3 restrooms, kitchenette, open warehouse area, and 2 grade-level roll-up doors. Available now for Sublease through 5/31/25.

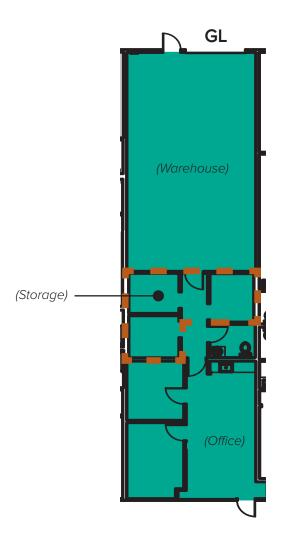




SUTIE 25418 FLOOR PLAN

SUITE FEATURES

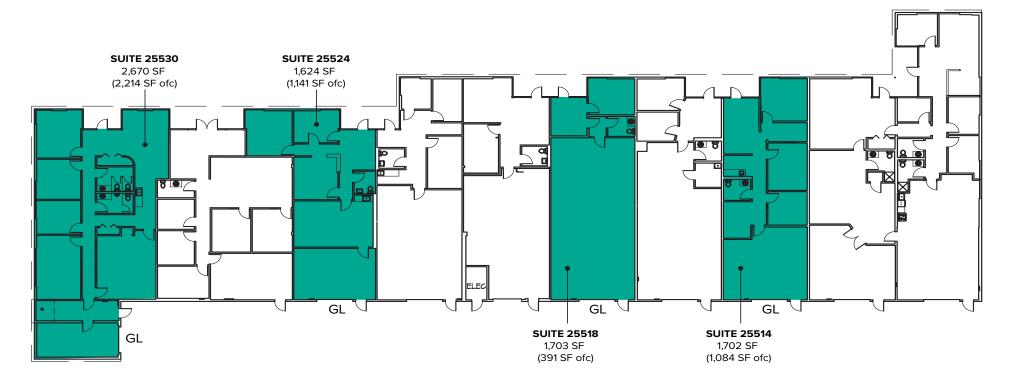
- Available now
- 2,022 SF (1,111 SF ofc)
- \$1.55/SF, NNN
- Landlord flexible with converting private offices to storage spaces
- Warehouse/Office space
- Front office area includes reception,
 private offices, and 1 restroom
- 1 Grade-Level Roll-up Loading Door





BUILDING B FLOOR PLAN

Suite	Square Feet	Rate	Notes
25514	1,702 SF (1,084 SF ofc)	\$1.55/SF, NNN	Warehouse/Office space with several private offices, 1 restroom, kitchenette, open warehouse area, and 1 grade-level roll-up door. Available now.
25518	1,703 SF (391 SF ofc)	\$1.55/SF, NNN	Warehouse/Office space with 1 private office, 1 restroom, open warehouse area, and 1 grade-level roll-up door. Available with 30 days' notice.
25524	1,624 SF (1,141 SF ofc)	\$1.55/SF, NNN	Warehouse/Office space with reception area, 2 private offices, 1 restroom, kitchenette, open warehouse area, and 1 grade-level roll-up door. Available with 30 days' notice.
25530	2,670 SF (2,214 SF ofc)	Call Agents	Endcap, warehouse/office space with private offices, 2 restrooms, kitchenette, open warehouse area, and 1 grade-level roll-up door. Available now for Sublease through 1/31/24.

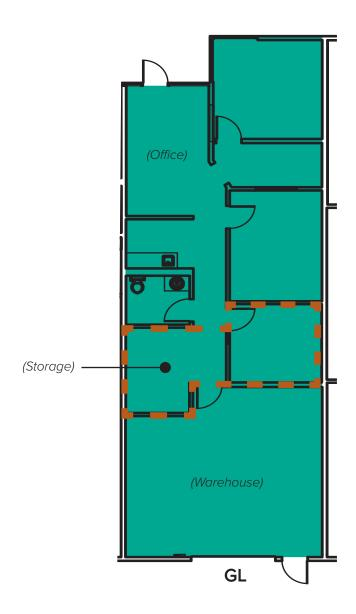




SUITE 25514 FLOOR PLAN

SUITE FEATURES

- Available now
- 1,702 SF (1,084 SF ofc)
- \$1.55/SF, NNN
- Landlord flexible with converting private offices to storage spaces
- Warehouse/Office space
- Front office area includes several private offices,
 kitchenette, and 1 restroom
- 1 Grade-Level Roll-up Loading Door

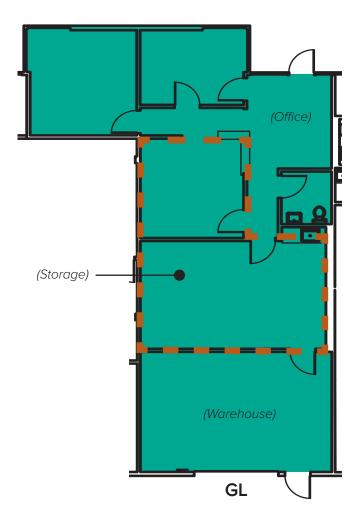




SUITE 25524 FLOOR PLAN

SUITE FEATURES

- · Available with 30 days' notice
- 1,624 SF (1,141 SF ofc)
- \$1.55/SF, NNN
- Landlord flexible with converting private offices to storage spaces
- Warehouse/Office space
- Front office area includes reception,
 2 private offices, kitchenette, and 1 restroom
- 1 Grade-Level Roll-up Loading Door





LOCATION MAP

