

Two New Industrial Buildings | Completion Q2 2021



50,000 - 229,063 SF | For Lease



Andy Irwin RE Lic. #01302674 858 410 6376 andy.irwin@am.jll.com Ryan Spradling RE Lic. #01389321 858 410 1249 ryan.spradling@am.jll.com **Greg Lewis** RE Lic. #01365602 858 410 1251 greg.lewis@am.jll.com





BROWN FIELD TECHNOLOGY PARK ADVANTAGES

- 50-acre corporate industrial and technology park
- Mass transit stop at the site
- Located on 905 freeway at Britannia Boulevard interchange
- All sitework completed
- Ability to fence and secure yard area for CT-PAT certification

- Corporate design guidelines, landscaping and CC&R's
- · LEED/State-of-the-art building designs
- U.S. Department of Commerce Foreign Trade Zone
- Flexible design allows for industrial, R&D, manufacturing and corporate engineering buildings





NORTHERN UNIT

Building A 105,150 SF
Building C 123,913 SF
Total 229,063 SF

BUILDING FEATURES

Clear Height: 32′-34′

Typical Column Spacing: 52' x 56'

Sprinklers: ESFR

Min Truck Yard Depth: 135'

Concrete Truck Yards

Ample Power, Water, and Sewer 2-Story Corporate Atrium Entries

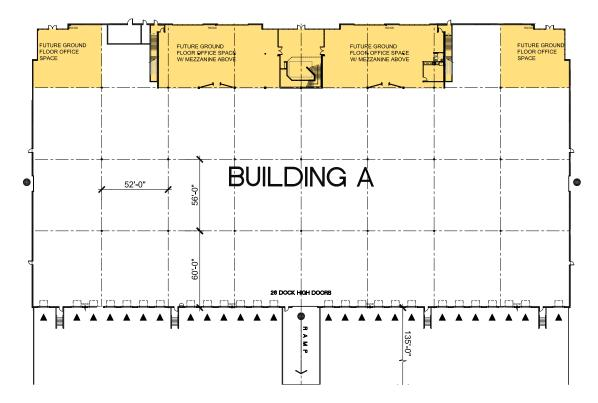
Storm Water Compliant







BUILDING A FLOOR PLAN



NORTH

Grade level door

BUILDING A

6.29 Acres
Total Building Size 105,150 SF

94,500 SF

10,646 SF

50,000 SF

Ground Floor

Mezzanine

Divisible to

BUILDING FEATURES

Clear Height: 32' - 34'

Dock Doors: 26

Grade Doors: 3

Sprinklers: ESFR

Power: 4,000 amps 277 / 480v

Building Depth: 222'

Building Width: 421'

Typical Column Spacing: 52'x 56'

Speed Bay: 60'

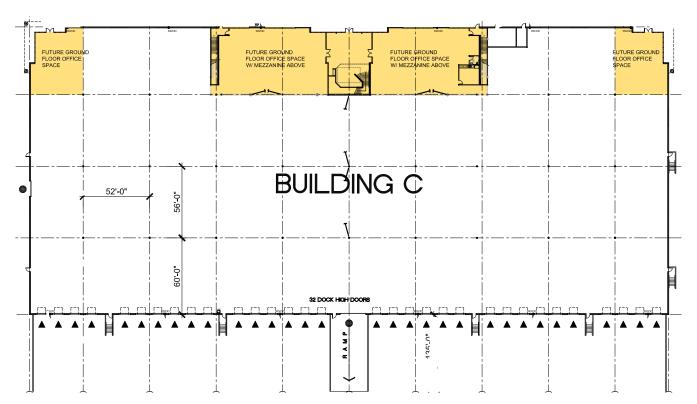
Min Truck Yard Depth: 135'

Parking: 221 spaces (2.13/1,000)





BUILDING C FLOOR PLAN





Dock high door	
Grade level doo	

BUILDING C

7.29 Acres
Total Building Size
Ground Floor
Mezzanine
Divisible to
123,913 SF
113,547 SF
60,000 SF

BUILDING FEATURES

Clear Height: 32' - 34'
Dock Doors: 32
Grade Doors: 2
Sprinklers: ESFR
Power: 4,000 amps 277 / 480v

Parking: 204 spaces (1.64/1,000)

Building Depth: 225'

Building Width: 500'

Typical Column Spacing: 52'x 56'

Speed Bay: 60'

Min Truck Yard Depth: 135'





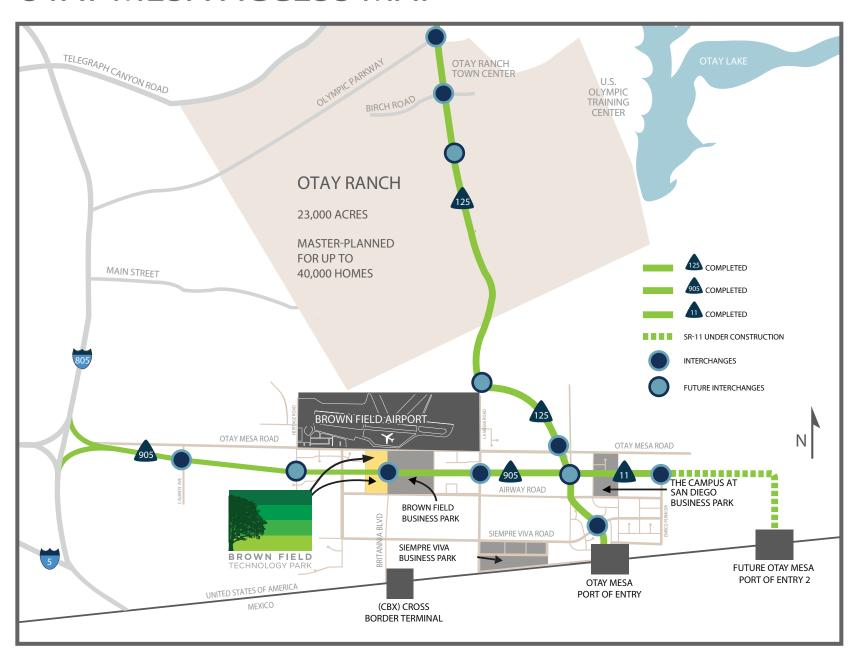
OTAY MESA ADVANTAGES

- Superior Otay location at SR 905 | Britannia Diamond Interchange
- South County offers San Diego County's largest labor supply
- Brown Field Airport is slated for a 330-acre redevelopment
- Recent Community Plan Update promotes new retail and business friendly land uses

- Blocks from the Cross Border Terminal (CBX) accessing Tijuana's International Airport
- Time-saving reverse commutes
- Estate and family-oriented homes in Otay Ranch and Eastlake provide new housing for executives and staff
- Otay I Port of Entry handles more than \$50 billion annually
- \$700 million Otay II Port of Entry scheduled to open in 2023



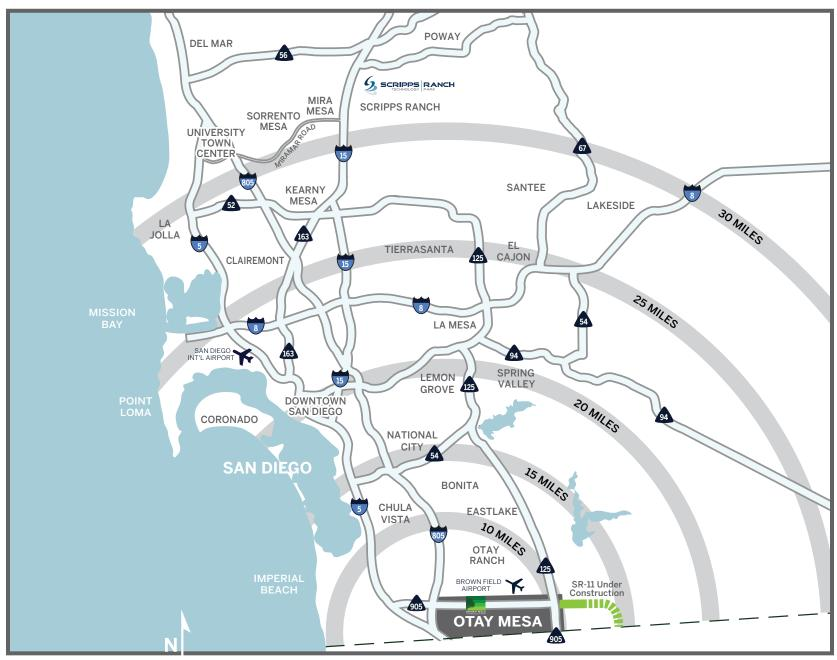
OTAY MESA ACCESS MAP







DISTANCES FROM OTAY MESA





MURPHY OTAY MESA EXPERIENCE

Otay Mesa Master Plan, Build-to-Suit or Lease Transactions

PARK	NET ACRES	MASTER	PLANNED SF	STATUS
San Diego Business Park	80 acres	1,:	324,745 SF	Completed
Brown Field Business Park	155 acres	2,0	000,000 SF	Completed
Siempre Viva Business Park	116 acres	2,0	094,323 SF	Completed
The Campus at San Diego Park	37 acres	(690,806 SF	Current
Brown Field Technology Park	50 acres	2,0	094,323 SF	Current
TOTAL 438 ACRES		7,	109,874 SF	
BROWN FIELD TECHNOLOGY PARK			SQUAF	RE FEET
Master planned			1,0	00,000

TOTAL BROWN FIELD TECHNOLOGY PARK	1,000,000

SAN DIEGO BUSINESS PARK

TOTAL SAN DIEGO BUSINESS PARK

Sanyo: Phase 1	323,745
Sanyo: Phase 2	443,000
Maxell America	108,000
American Home Products	229,000
Casio	76,800
Hitachi Transport System America	57,600
Nippon Seiko / Electrolux	86,600

SQUARE FEET

1,324,745

BROWN FIELD BUSINESS PARK SQUARE FEET

Master planned	2,000,000
Honeywell	205,800
Graphite Design International	84,000
TOTAL BROWN FIELD BUSINESS PARK	289,800

OTAL BROWN FIELD BUSINESS PARK	289
--------------------------------	-----

San Diego Coil Center	82,000
Samwha USA, Inc.	44,185
Triboro	66,243
Pioneer / NYK Distributions	56,120
Air Tiger Express / Art Leather	56,120
UPS-SCS / BOSE	118,550
Iron Mountain	187,625
UPS-SCS / Eaton	59,760
Hitachi Transport (Buildings 8 & 9)	369,972
US Joiner / Mattel	115,290
Kojima America	103,908
VF Corporation / Other	248,136
General Dynamics	225,763
Ajinomoto	159,631

SQUARE FEET

121,970

79,050

2,094,323

SIEMPRE VIVA BUSINESS PARK

Manfreight

TOTAL SVBP BUILDINGS CONSTRUCTED

THE CAMPUS AT SD BUSINESS PARK	SQUARE FEET
2001 Sanyo Avenue	323,821
2055 Sanyo Avenue	208,985
2065 Sanyo Avenue	137,000
TOTAL CAMPUS AT SDRP	669.806

