

PRIME RETAIL LOCATION!



truecre.com

DEMOGRAPHICS POPULATION

1 mile: 6,654 3 miles: 40,483 5 miles: 144,619

HOUSEHOLDS

1 mile: 3,021 3 miles: 16,993 5 miles: 57,738

AVG. HOUSEHOLD \$

1 mile: 112,920 3 miles: 123,474 5 miles: 106,256



TOCATION FOR ATION F

YOUR RETAIL CENTER CAN BE SEEN BY 130,000 CARS PER DAY AT OUR LOCATION — THE CENTER OF THIS HIGH VOLUME RETAIL MARKET. EASY ON/OFF ACCESS TO I-91!

AREA RETAILERS:

Stop & Shop, Walmart, Kohl's and MANY OTHERS!

22,000+ VPD

A TRUE EXCLUSIVE...

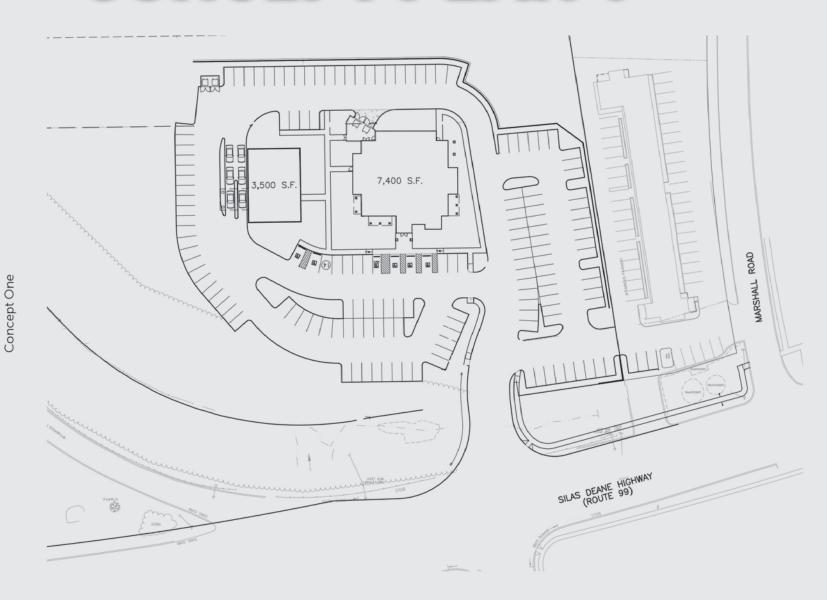
CALL FOR THE DETAILS!

AGENTS:

Tyler Lyman | 203.529.4639 | tl@truecre.com **Ryan Stranko** | 203.210.5057 | wcraft@rhysre.com **Richard Schnider** | 203.762.6173 | rs@truecre.com

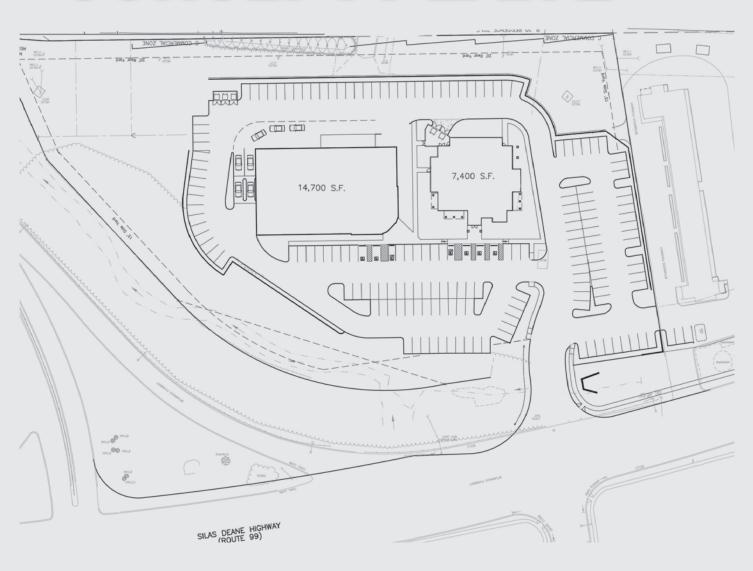


CONCEPT PLAN 1



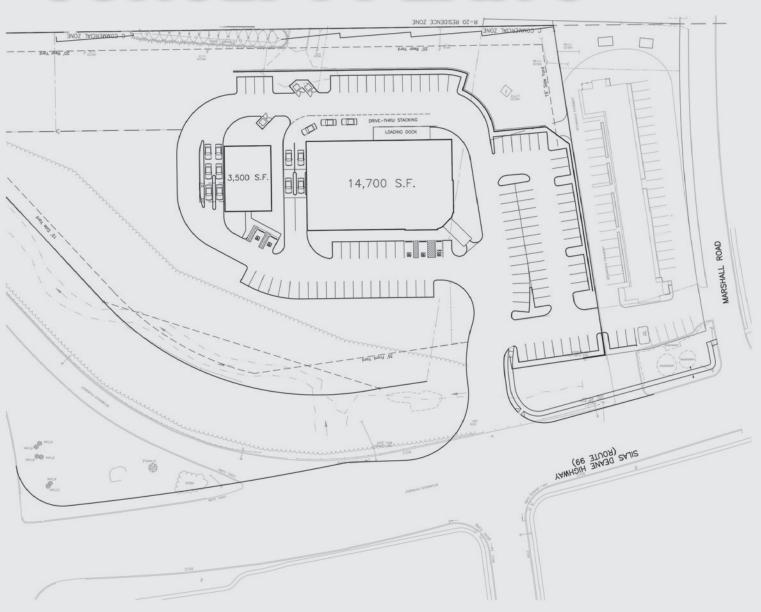


CONCEPTPLAN 2





CONCEPT PLAN 3



Concept Three

TRUE COMMERCIAL REAL ESTATE LLC

1760 SILAS DEAN HIGHWAY | ROCKY HILL, CT

PRIME RETAIL LOCATION!

