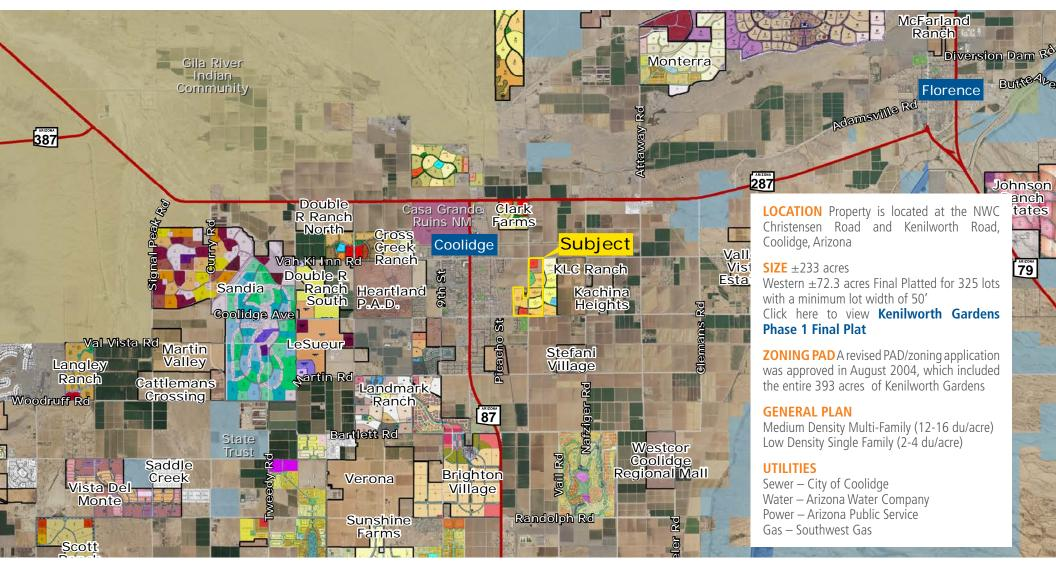
KENILWORTH GARDENS

EXCLUSIVE LISTING | NWC CHRISTENSEN ROAD & KENILWORTH ROAD, COOLIDGE, ARIZONA



Bret Rinehart | brinehart@landadvisors.com **Ryan Semro** | rsemro@landadvisors.com **Ben Heglie** | bheglie@landadvisors.com 4900 North Scottsdale Road, Suite 3000, Scottsdale, Arizona 85251 ph. 480.483.8100 | www.landadvisors.com

The information contained herein is from sources deemed reliable. We have no reason to doubt its accuracy but do not guarantee it. It is the responsibility of the person reviewing this information to independently verify it. This package is subject to change, prior sale or complete withdrawal. AZPL72582 - 10.30.18



REGIONAL MAP

Ben Heglie | Ryan Semro | Bret Rinehart | 480.483.8100 | www.landadvisors.com



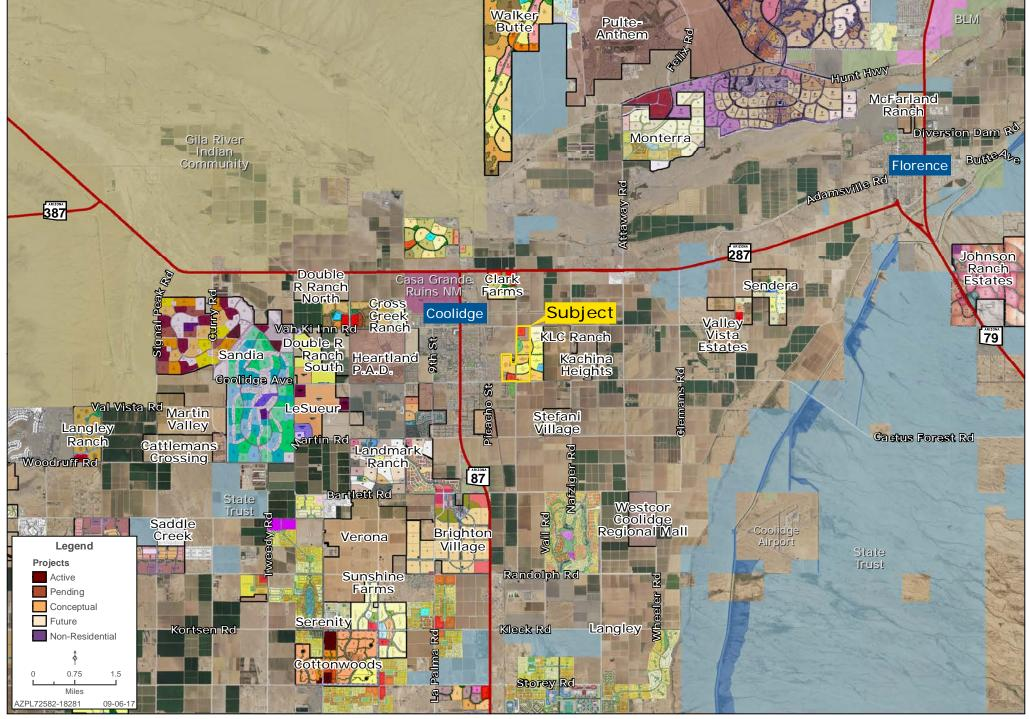


While the Land Advisors® Organization makes every effort to provide accurate and complete information, there is no warranty, expressed or implied, as to the accuracy, reliability or completeness of furnished data. This information can not be reproduced in part or whole without prior written permission. © 2016 The Land Advisors Organization. All rights reserved.

SURROUNDING DEVELOPMENT MAP

Ben Heglie | Ryan Semro | Bret Rinehart | 480.483.8100 | www.landadvisors.com



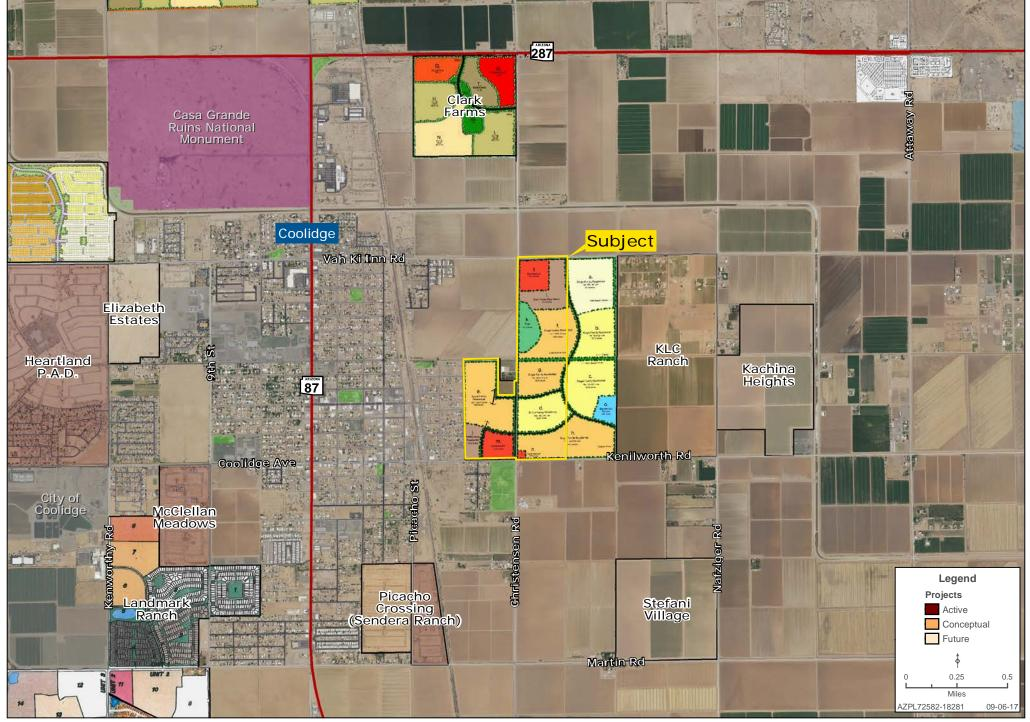


While the Land Advisors @ Organization makes every effort to provide accurate and complete information, there is no warranty, expressed or implied, as to the accuracy, reliability or completeness of furnished data. This information can not be reproduced in part or whole without prior written permission. © 2016 The Land Advisors Organization. All rights reserved.

SURROUNDING AREA MAP

Ben Heglie | Ryan Semro | Bret Rinehart | 480.483.8100 | www.landadvisors.com



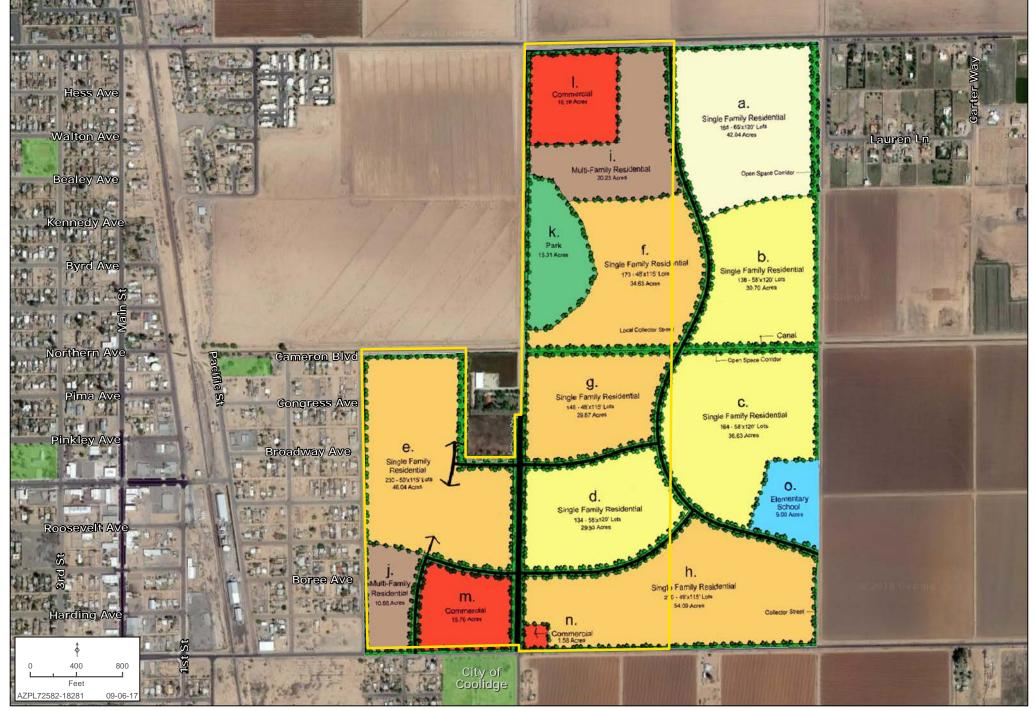


While the Land Advisors® Organization makes every effort to provide accurate and complete information, there is no warranty, expressed or implied, as to the accuracy, reliability or completeness of furnished data. This information can not be reproduced in part or whole without prior written permission. © 2016 The Land Advisors Organization. All rights reserved.

PROPERTY DETAIL MAP

Ben Heglie | Ryan Semro | Bret Rinehart | 480.483.8100 | www.landadvisors.com



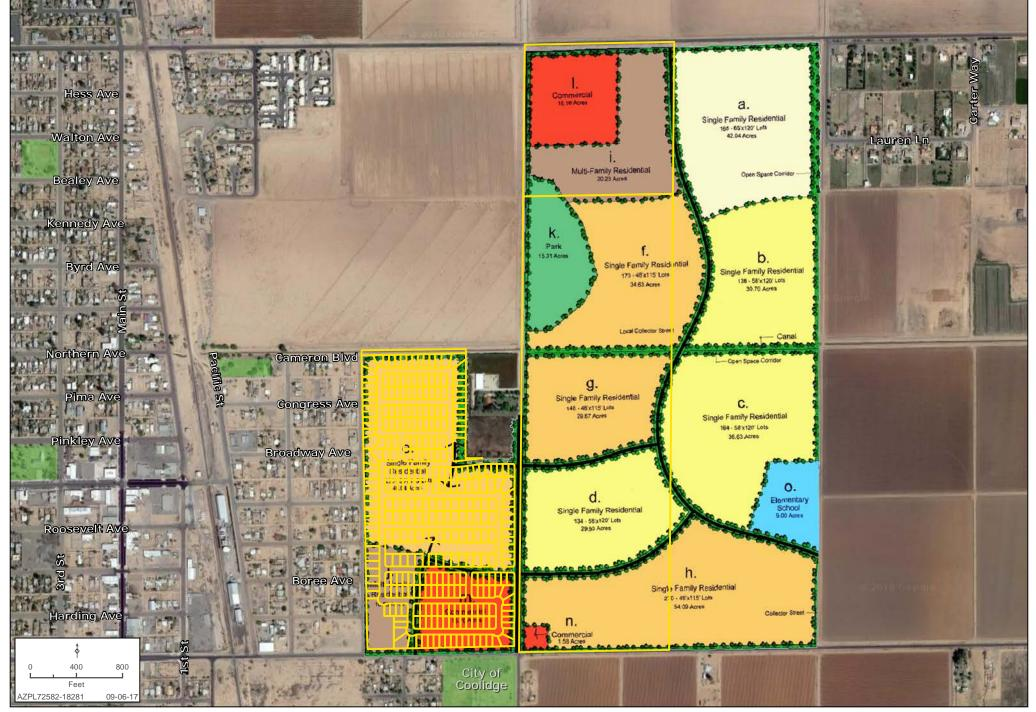


While the Land Advisors Organization makes every effort to provide accurate and complete information, there is no warranty, expressed or implied, as to the accuracy, reliability or completeness of furnished data. This information can not be reproduced in part or whole without prior written permission. S 2016 The Land Advisors Organization. All rights reserved.

PROPERTY DETAIL MAP

Ben Heglie | Ryan Semro | Bret Rinehart | 480.483.8100 | www.landadvisors.com

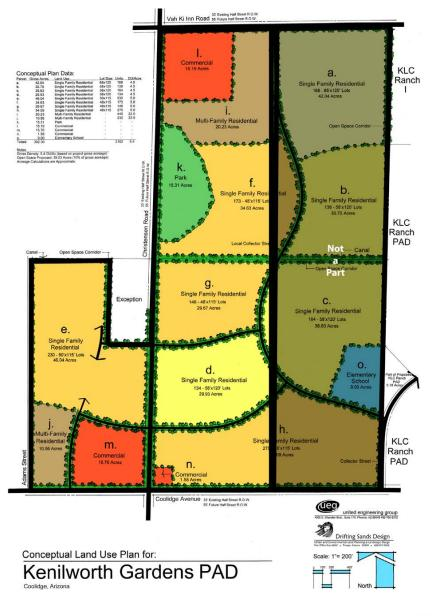




While the Land Advisors® Organization makes every effort to provide accurate and complete information, there is no warranty, expressed or implied, as to the accuracy, reliability or completeness of furnished data. This information can not be reproduced in part or whole without prior written permission. © 2016 The Land Advisors Organization. All rights reserved.

KENILWORTH GARDENS PAD MAP







Kenilworth Gardens