









# CHANGING THE SKYLINE FOREVER

Rising **44 stories** above the Inner Harbor, 414 Light Street stands as the **tallest residential building in the city and the state of Maryland**. Designed by renowned architecture firm Solomon Cordwell Buenz, the tower's sail-like structure honors Baltimore's rich history and nautical heritage, while the steel and glass composition reflects the water in the harbor.



FLANKED BY 3 HOTELS = 1,029 KEYS



0.5 MILES TO CAMDEN YARDS



0.8 MILES TO M&T BANK STADIUM



CO-TENANT RAMEN UTSUKE



66 RESTAURANTS AND RETAIL WITHIN 0.3 MILES



ON-SITE VALET

12,000+ SF RETAIL SPACE



THE INNER HARBOR:
BALTIMORE'S HEART OF COMMERCE, TOURISM,
AND PROFESSIONAL SERVICES

There are 4,252 high-paying jobs from Exelon, T. Rowe Price, Legg Mason and others along the Inner Harbor.

BALTIMORE VISITOR

Seven 5-star hotels sit along the Inner Harbor with more than 3,000 rooms offering spectacular views and state-of-the-art facilities for tourism and conferences.

The 1.3 MSF Baltimore Convention Center hosted 346 events, nearly everyday, with an estimated 590,000 attendees in 2019

9,240 TOTAL POPULATION

\$158K AVERAGE HOUSEHOLD INCOME

71,006
DAYTIME POPULATION

2019 | .5 MILE RADIUS | CBD

#### THE OTTERBEIN NEIGHBORHOOD

Situated in the heart of Downtown Baltimore, Otterbein is a historic residential community just one block west of 414 Light Street. Brick row houses sit along tree-lined streets in Otterbein, exuding a sense of historic charm and urban distinction.

Otterbein is within walking distance of Federal Hill, Baltimore's most popular neighborhood for young professionals, as well as the Inner Harbor. The Inner Harbor has many attractions, including the Maryland Science Center, M&T Bank Stadium, Oriole Park at Camden Yards, National Aquarium, and countless museums and restaurants. Getting around from Otterbein is easy with quick access to light rail and MARC Train stations as well as major highways.

7,130 total population

\$100K AVERAGE HOUSEHOLD INCOME

32,655 DAYTIME POPULATION

2019 | .5 MILE RADIUS





### **M&T**Bank STADIUM 700,000 VPY







1,300 EMPLOYEES







8M VPY



**E** NATIONAL AQUARIUM. 1.3M VPY



1 MILE RADIUS

ORIOLE PARK
CAMDEN YARDS

2.1M VPY



ROYALFARMS A R E N A

800,000 VPY



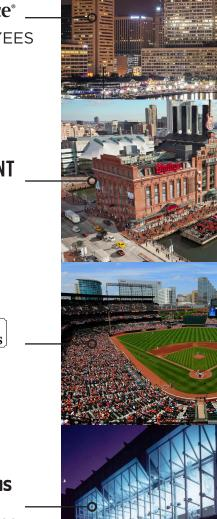






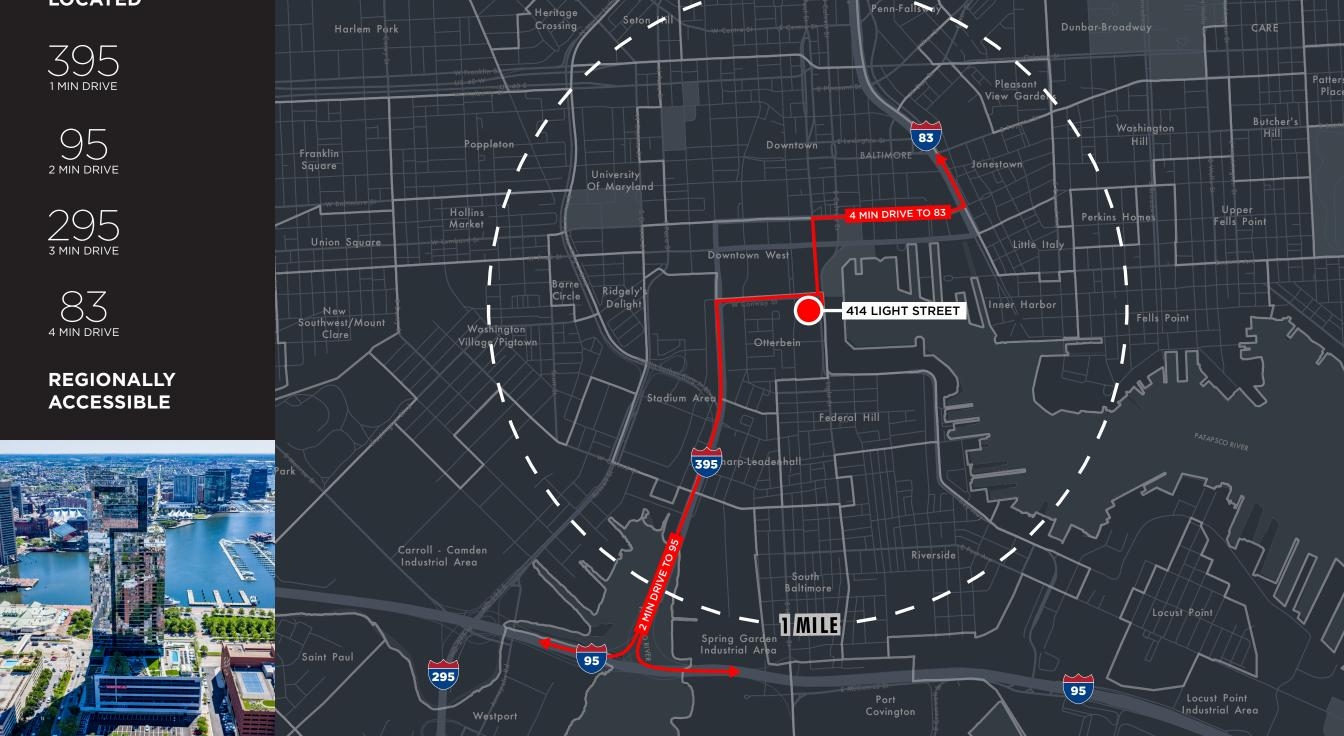







## CONVENIENTLY LOCATED

Sandtown-Winchester



Mount Vernon



13 MILLION

VISITORS PER YEAR | BALTIMORE INNER HARBOR



WALK SCORE



TRANSIT SCORE



**BIKE SCORE** 



PARKING PLENTIFUL


PARKING GARAGES

27,232 TOTAL PARKING SPOTS

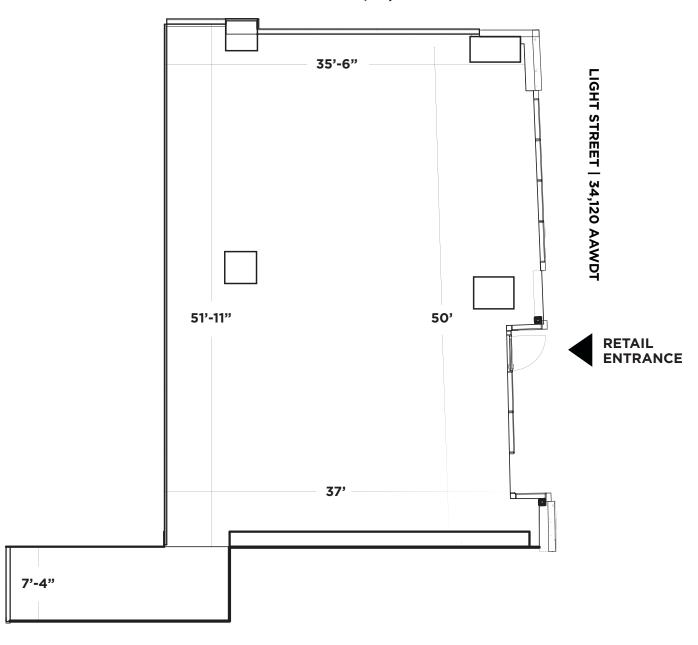
0.5 MILE RADIUS

2,113 SF SPACE A | RETAIL





#### **CONWAY STREET | 39,600 AAWDT**





### 3,463 SF SPACE D | RETAIL

GREASE EXHAUST CAPABLE





