



AVAILABLE: UP TO 125,000± SF

(DIVISIBLE) PADS & JUNIOR/ANCHOR POSITIONS AVAILABLE

The Crystal Mall is a two-level regional mall located in southeastern Connecticut. The site is located directly off I-95 (exit 82) and is visible to the over 70,000 VPD that travel on it daily. This anchor position is the most visible space in the center and has great access and parking. The development serves the entire coastal community as well as far inland as Norwich.

EXISTING ANCHORS ON SITE: JC Penney, Macy's, Bed Bath & Beyond, H&M, **Christmas Tree Shops**

AREA RETAILERS: Target, Home Depot, Petco, Longhorn Steakhouse, Olive Garden

A TRUE EXCLUSIVE. **CALL FOR THE DETAILS!**

AGENTS:

Tvler Lvman

203.529.4639 | tl@truecre.com

Jason Wuchiski

203.529.6943 | jw@truecre.com

Rvan Stranko

203.210.5057 | ryan@truecre.com

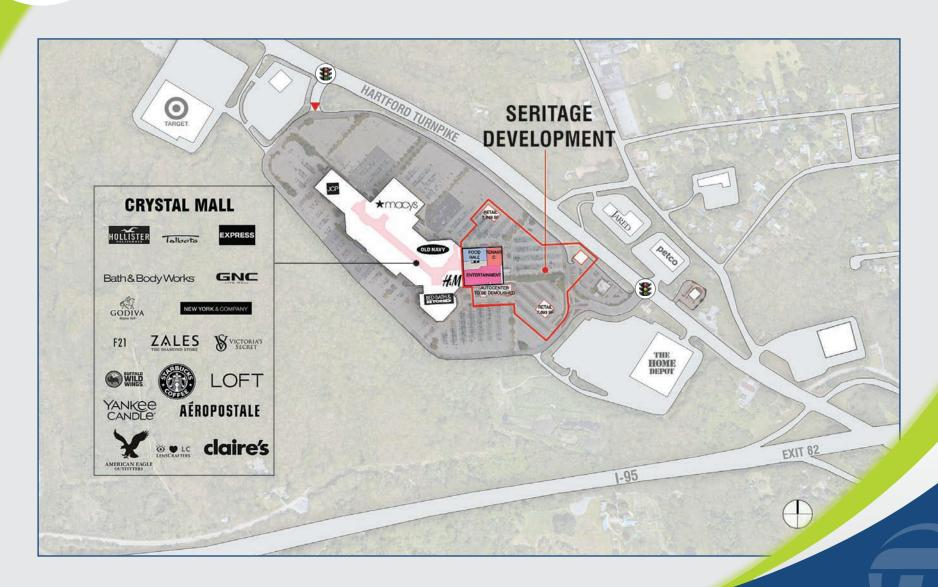
Ownership: Seritage Growth Properties Connor Nolan

646.876.7338 | cnolan@seritage.com

DEMOGRAPHICS

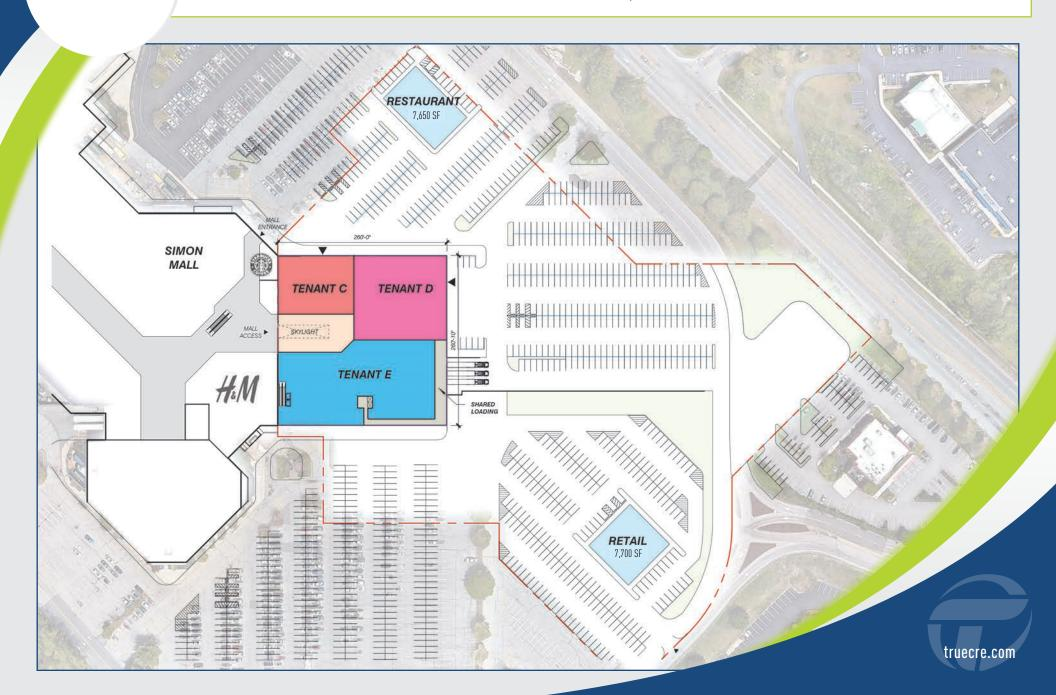
POPULATION





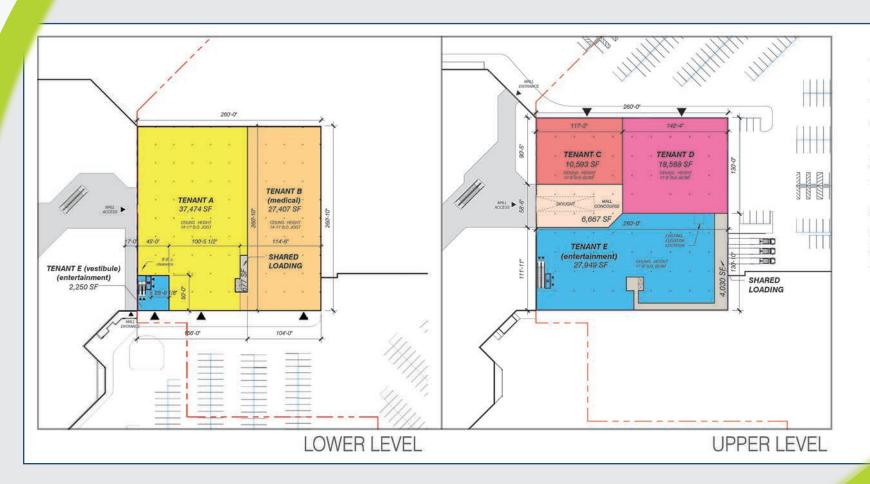


TRUE 850 HARTFORD TURNPIKE | WATERFORD, CT | POTENTIAL DIVISIONS & PADS





TRUE 850 HARTFORD TURNPIKE | WATERFORD, CT | POTENTIAL DIVISIONS



Total Shared:	11,400 SF
Mall Concourse:	6,700 SF
Shared Loading:	4,700 SF
Total Retail:	124,300 SF
Tenant E:	30,200 SF
Tenant D:	18,500 SF
Tenant C:	10,600 SF
Tenant B:	27,500 SF
Tenant A:	37,500 SF











