# Wedgewood Office Park

3751-3847 Attucks Drive, Powell, Ohio 43065



## For Lease

lee-associates.com

(Benchmark Offices presents affordable, brand new office space for lease in Powell, OH)



#### **Easy Leasing Process**

- No hidden costs, lease terms start at just 1 year
- Expansion options for growing companies
- Short and simple lease documents

#### **Affordable**

- Starting at \$14.40 per SF
- All CAM, Taxes, Water and Sewer included
- No city income tax!!!
- Customer pays only for own gas and electric, phone and data (Utilities are included in rent for Quad units only)

#### Location

- Convenient location off Sawmill Parkway at the intersection of Attucks Drive and Sawmill Road
- High growth area with numerous restaurants, banks, day care facilities, fitness centers, shops and grocery stores
- Four miles north of I-270, three miles east of Route 315

#### Dax A. Hudson

**Principal** 

Office: 614.923.3300 Mobile: 614.309.3409

dax.hudson@lee-associates.com

Lee & Associates - Columbus 5100 Parkcenter Avenue, Suite 100 Dublin, OH 43017

#### **Standard Space Includes:**

- Private entrance
- Individual offices
- Reception area / waiting room
- Conference room
- Private bathroom
- Kitchenette with microwave and refrigerator
- Storage closet
- The most efficient lighting and HVAC systems available on market, maintained by landlord
- Pre-wired for Time Warner Cable throughout
- Oak trim and six-panel solid oak doors
- Wall-to-wall carpeting
- Ceramic tile in kitchenette and bathroom
- Handicap accessible
- Abundant parking









Visit www.BenchmarkOffices.com for more details.

local expertise. national reach. world class.



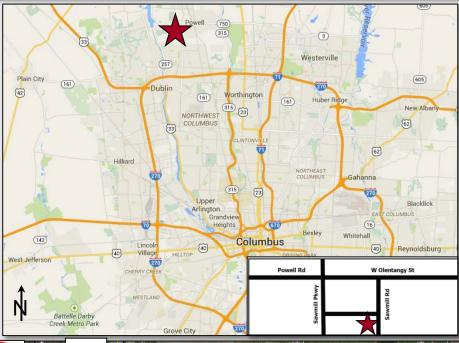
# Wedgewood Office Park

3751-3847 Attucks Drive, Powell, Ohio 43065



For Lease

lee-associates.com





LEE & ASSC

# Wedgewood Office Park

3751-3847 Attucks Drive, Powell, Ohio 43065




For Lease

lee-associates.com


### SAMPLE PLANS





Single Unit







Lee & Associates – Columbus 5100 Parkcenter Avenue, Suite 100, Dublin, OH 43017

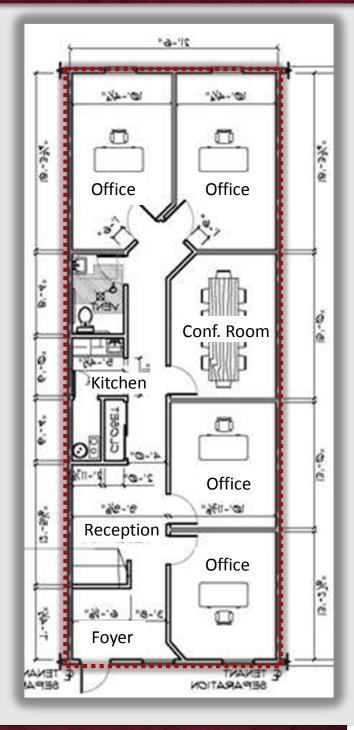
614.923.3300



Existing Vacancy Floor Plan
(3753 Attucks Dr. – Bldg. E)
Single Unit – 1,333 SF Total
(\$1,600/Month – utilities not included)
Available Immediately



lee-associates.com

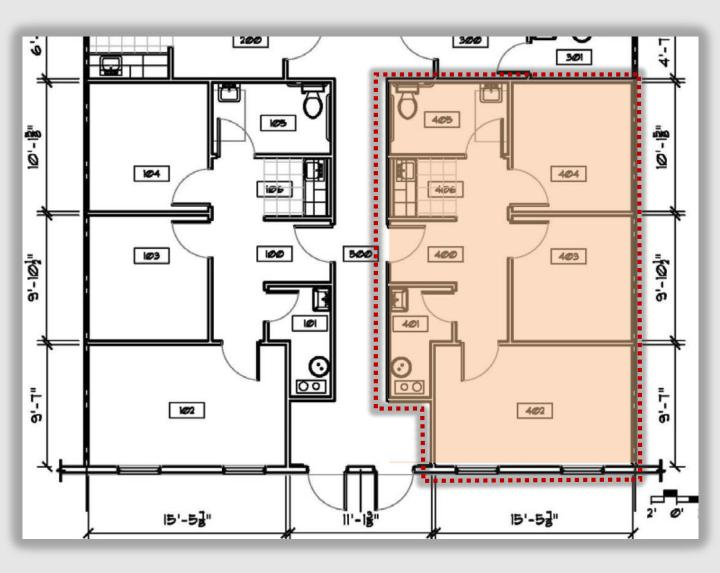


Existing Vacancy Floor Plan (3805-A Attucks Dr. – Bldg. A) Quad Unit – 638 SF Total (\$960/Month – utilities included) Available Immediately



COMMERCIAL REAL ESTATE SERVICES

lee-associates.com

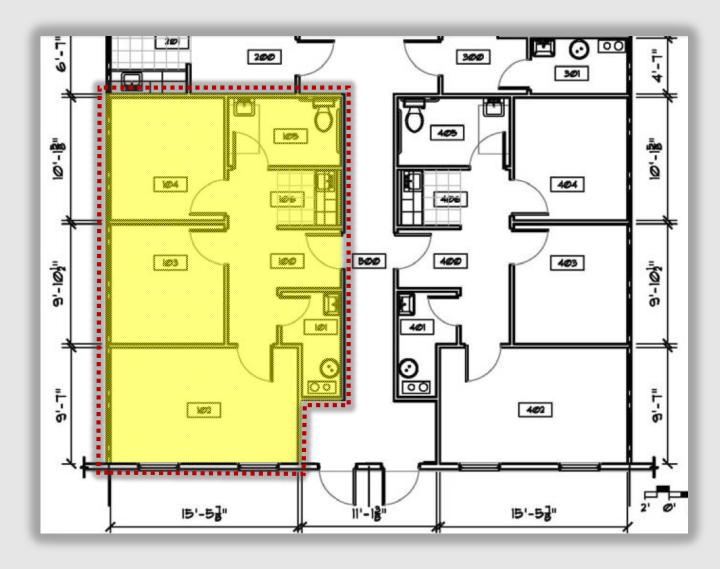


Existing Vacancy Floor Plan (3841-A Attucks Dr. – Bldg. D) Quad Unit – 638 SF Total (\$960/Month – utilities included) Available 3/1/17



COMMERCIAL REAL ESTATE SERVICES

lee-associates.com

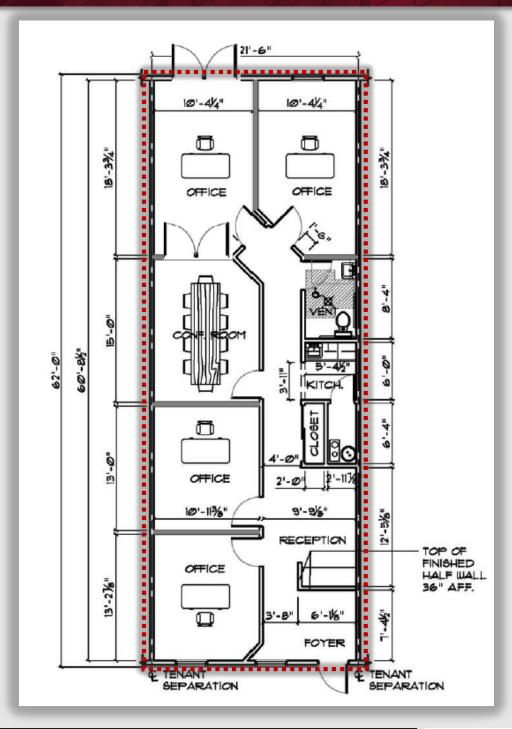


Existing Vacancy Floor Plan
(3781 Attucks Dr. – Bldg. C)
1,333 SF – Single Unit
(\$1,650/Month – utilities not included)
Available 7/1/17



COMMERCIAL REAL ESTATE SERVICES

lee-associates.com



Lee & Associates – Columbus 5100 Parkcenter Avenue, Suite 100, Dublin, OH 43017

LEE & ASSOCIATES®

## Sample Floor Plans for Shell Space (3815 Attucks Dr. – Bldg. B) Single Unit – 1,333 SF Total

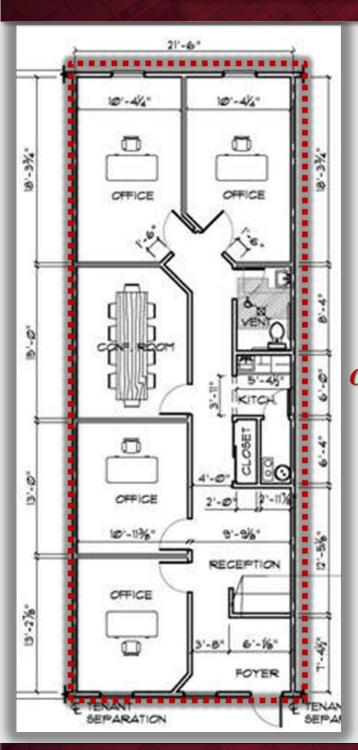
(starting at \$1,600/Month – utilities not included)

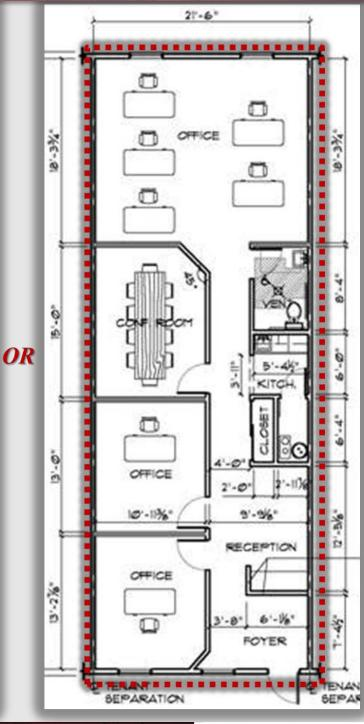
Other plans available at <a href="http://www.benchmarkoffices.com/floorplans.htm">http://www.benchmarkoffices.com/floorplans.htm</a>



COMMERCIAL REAL ESTATE SERVICES

lee-associates.com





Lee & Associates – Columbus 5100 Parkcenter Avenue, Suite 100, Dublin, OH 43017 LEE & ASSOCIATES\*

# Wedgewood Office Park Sample Photos of Benchmark's Build Out



lee-associates.com















Visit www.BenchmarkOffices.com for more details.

Lee & Associates – Columbus 5100 Parkcenter Avenue, Suite 100, Dublin, OH 43017

614.923.3300



# Wedgewood Office Park Asking Rent Summary



lee-associates.com

### Wedgewood Rent Schedule

Unit Type	SF	Monthly	Annual	Per SF
Half Unit (Utilities Not Included)	667	875	10,500	15.74
Quad Half Unit (utilities incl.)	667	960	11,520	17.27
Quad Suite 100	638	960	11,520	18.06
Quad Suite 200	695	960	11,520	16.58
Quad Suite 300	695	960	11,520	16.58
Quad Suite 400	638	960	11,520	18.06
Single Unit (Utilities Not Included) 1,333		1,600	19,200	14.40
Single Unit Center	1,333	1,650	19,800	14.85
Single Unit End	1,333	1,700	20,400	15.30
Single Unit Medical	1,333	1,700	20,400	15.30
Single Unit Medical Center	1,333	1,750	21,000	15.75
Single Unit Medical End	1,333	1,800	21,600	16.20
1.5 Unit (Utilities Not Included)	2,000	2,425	29,100	14.55
1.5 Unit Center	2,000	2,500	30,000	15.00
1.5 Unit End	2,000	2,575	30,900	15.45
1.5 Unit Medical	2,000	2,575	30,900	15.45
1.5 Unit Medical Center	2,000	2,650	31,800	15.90
1.5 Unit Medical End	2,000	2, <b>725</b>	32,700	16.35
2.0 Unit (Utilities Not Included)	2,666	3,200	38,400	14.40
2.0 Unit Center	2,666	3,300	39,600	14.85
2.0 Unit End	2,666	3,400	40,800	15.30
2.0 Unit Medical	2,666	3,400	40,800	15.30
2.0 Unit Medical Center	2,666	3,500	42,000	15.75
2.0 Unit Medical End	2.666	3,600	43,200	16.20

Visit www.BenchmarkOffices.com for more details.

