

#### **40 LAKE BELLEVUE** OFFICE BUILDING

40 Lake Bellevue Drive | Bellevue, WA 98005

#### PROPERTY FEATURES

ACCESSIBILITY	Easy Access to I-405	
	Close Proximity to SR-520 & I-90	
	Bus Stop Locations Nearby Making Location Central to Eastside Workforce	
	Future Light Rail Stations Located Nearby	
	Nearby Downtown Bellevue	
	• Elevator in Building	
	Near Facebook Headquarters & Microsoft Campus	
AMENITIES	Abundance of Retail & Restaurant Locations Nearby and within Walking Distance	
PARKING	Ample Free Parking Available	
TELECOM OPTIONS	Comcast, Business Class	
	<b>∷</b> Century <b>Link</b> ™	

FIBER OPTICS AVAILABLE

#### **OFFICE SPACE** FOR LEASE

**AVAILABILITY** 

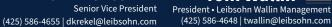
SUITE 200		
AVAILABLE SPACE	5,204 RSF	
LEASE RATE	\$36.00/RSF, Full Service	
AVAILABILITY	December 1, 2023	
SUITE HIGHLIGHTS	Water Views Market Ready Condition Extensive Window-Line	

SUITE 260		
AVAILABLE SPACE	1,439 RSF	
LEASE RATE	\$39.50/RSF, Full Service	
AVAILABILITY	Immediately	
SUITE HIGHLIGHTS	Water Views Market Ready Condition Extensive Window-Line	

Dan Krekel [CCIM

Tom Wallin 👊

President • Leibsohn Wallin Management

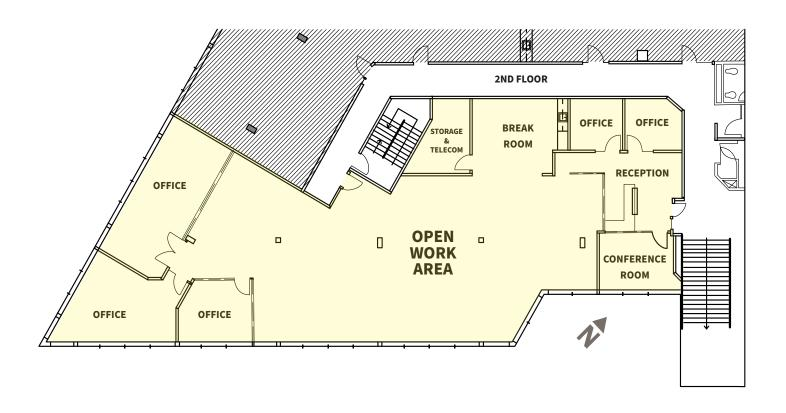


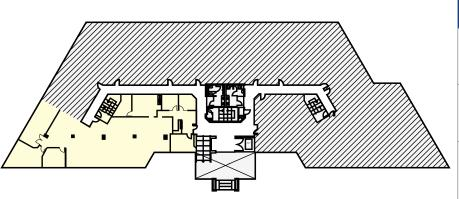


# 40 LAKE BELLEVUE OFFICE BUILDING



## **40 LAKE BELLEVUE** SUITE 200





SUITE 200		
AVAILABLE SPACE	5,204 RSF	
AVAILABILITY	December 1, 2023	
LEASE RATE	\$15,612.00 per month, Full Service	

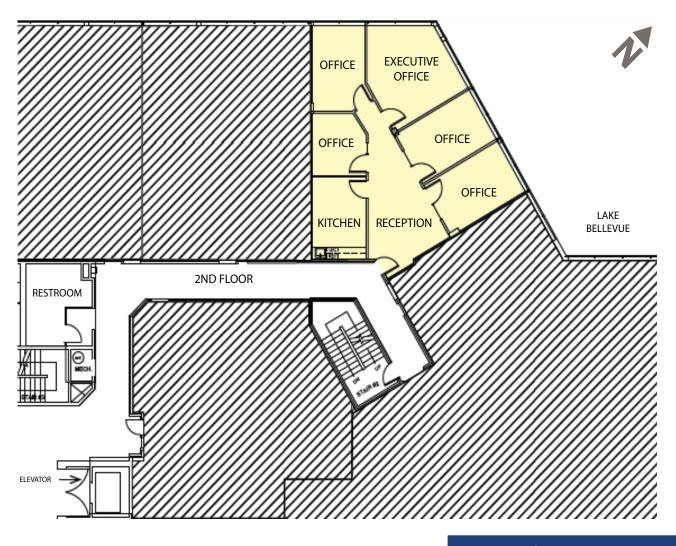


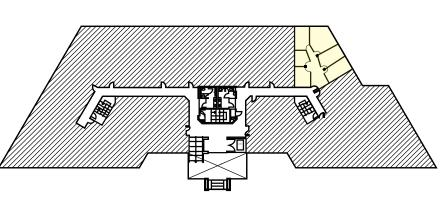






### **40 LAKE BELLEVUE** SUITE 260





SUITE 260		
AVAILABLE SPACE	1,439 RSF	
AVAILABILITY	Immediately	
LEASE RATE	\$4,737.00 per month, Full Service	







