

# FOR LEASE RETAIL AND RESTAURANT SPACE AT EUCLID PLAZA 601-697 N. EUCLID STREET | ANAHEIM, CA 92801

**AARON GUIDO** 

CA REAL ESTATE LIC #01924254 714.769.6117 AARON@CBM1.COM **DANIEL BARRIGA** 

CA REAL ESTATE LIC #02031360 949.608.4886 DANIEL@CBM1.COM 1590 N. BATAVIA STREET, #4 | ORANGE, CA 92867 CBM1.COM





### RETAIL + RESTAURANT SPACE AT EUCLID PLAZA

601-697 N. EUCLID STREET | ANAHEIM, CA 92801



### **NEIGHBORING RETAILERS**















DEMOGRAPHICS SNAPSHOT	1-MILE	3-MILE	5-MILE
POPULATION	37,432	295,358	695,798
AVG HH INCOME	\$75,306	\$76,738	\$84,464

### FEATURES + AMENITIES

- ±134,000 SF GLA NEIGHBORHOOD SHOPPING CENTER IN ANAHEIM
- ANCHORED BY 99 RANCH MARKET
- EASY ACCESS FROM THE 91 FREEWAY
- MULTIPLE ACCESS POINTS FROM EUCLID STREET AND CRESCENT AVENUE (SIGNALIZED INTERSCTION)
- MULTIPLE MONUMENT SIGNAGE SLOTS **AVAILABLE**
- THE CENTER ALSO FEATURES STARBUCKS, JOLLIBEE, DAISO JAPAN, GOODLWILL, YOGURTLAND, AT&T, AND MORE.
- NEARBY RETAILERS INCLUDE WAL-MART, FOREVER 21, ROSS DRESS FOR LESS, TJ MAXX, EL SUPER SUPERMARKET, SMART N FINAL, OFFICE MAX, PETCO, PARTY CITY, CHASE AND MORE.
- TRAFFIC COUNTS: 54,000 CPD EUCLID STRFFT

**EXCLUSIVELY REPRESENTED BY** 

### **AARON GUIDO**

CA REAL ESTATE LIC #01924254 714.769.6117 AARON@CBM1.COM

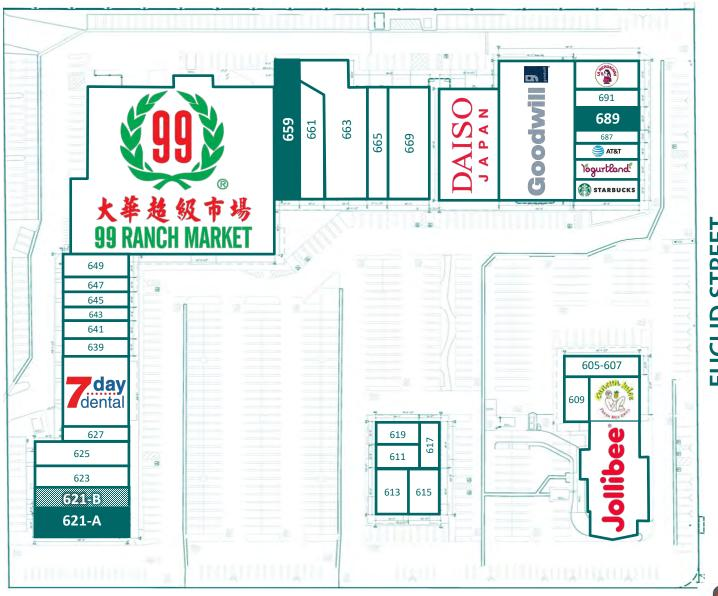
### DANIFI BARRIGA

CA REAL ESTATE LIC #02031360 949.608.4886 DANIEL@CBM1.COM



### **SITE PLAN**

601-697 N. EUCLID STREET | ANAHEIM, CA 92801



# STREE

### **CRESCENT AVENUE**



LA MICHOACANA

JOLLIBEE

**CANCUN JUICE** 

LBC EXPRESS

CHIROPRACTOR

**HOUSE OF SHABU SHABU** 

**TAX & FINANCIAL SERVICES** 

NOODLE HOUSE (CHINESE CUISINE)

**KAPIT BAHAY (FILIPINO CUISINE)** 

**PHO 94 (VIETNAMESE CUISINE)** 

601

603

605

609

611

613

615

617

619



























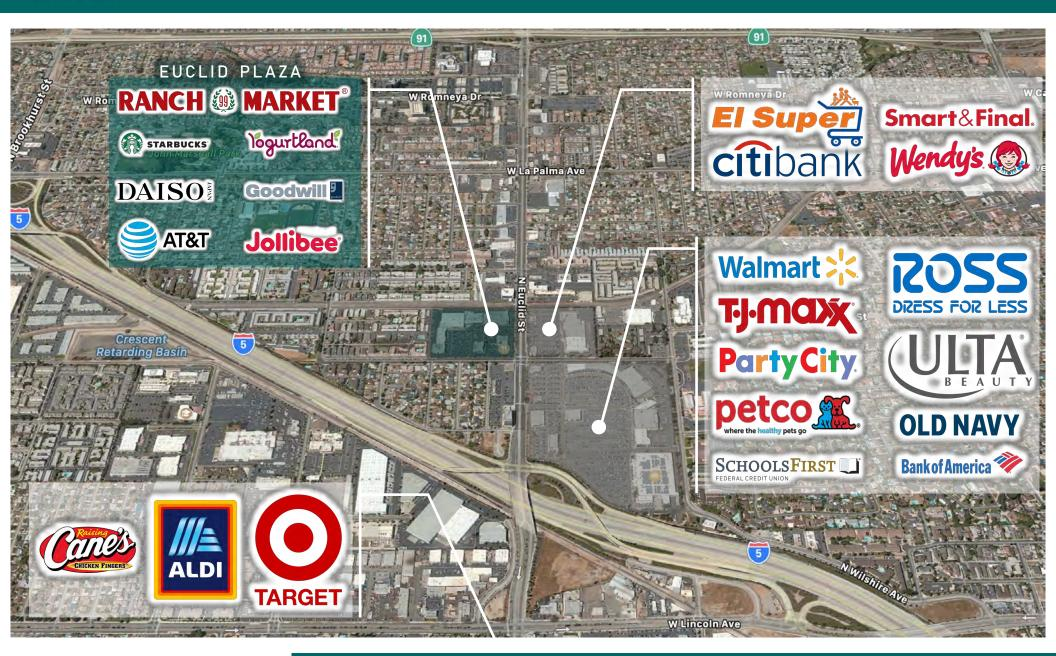








### **AERIAL PHOTO**





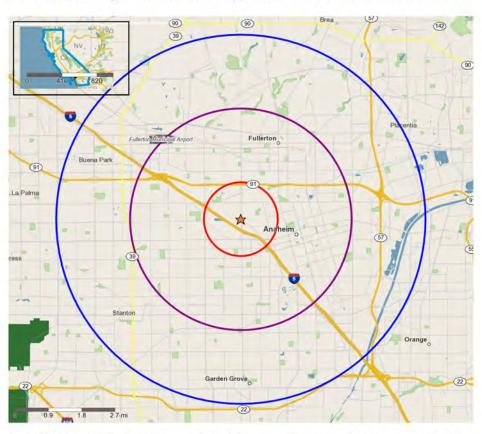
### **DEMOGRAPHICS**

### 601-697 N. EUCLID STREET | ANAHEIM, CA 92801

### Demographic Snapshot Comparison Report for 603 N Euclid St, Anaheim, CA, 92801:

	1 mile(s)	3 mile(s)	5 mile(s)
Population: 2018A			
Total Population	37,432	295,358	695,978
Female Population	50.06%	50.08%	50.18%
Male Population	49.94%	49.92%	49.82%
Population Density	11,914	10,445	8,861
Population Median Age	31.5	32.9	34.3
Employed Civilian Population 16+	18,603	149,077	356,349
% White Collar	44.8%	47.3%	53.3%
% Blue Collar	55.2%	52.7%	46.7%
Total Q1 2019 Employees	11,252	92,239	294,758
Total Q1 2019 Establishments*	1,226	9,132	24,51
Population Growth 2000-2010	2.68%	2.88%	3.78%
Population Growth 2018A-2023	0.42%	-0.39%	0.52%
Income: 2018A			
Average Household Income	\$75,306	\$76,738	\$84,464
Median Household Income	\$54,974	\$57,221	\$61,658
Per Capita Income	\$21,301	\$21,704	\$25,009
Avg Income Growth 2000-2010	29.63%	31.66%	32.46%
Avg Income Growth 2018A-2023	15.61%	15.99%	16.08%
Households: 2018A			
Households	10,489	82,618	203,484
Average Household Size	3.57	3.47	3.32
Hhld Growth 2000-2010	2.45%	0.51%	2.04%
Hhid Growth 2018A-2023	0.72%	1.35%	2.21%
Housing Units: 2018A			
Occupied Units	10,489	82,618	203,484
% Occupied Units	97.47%	97.62%	97.94%
% Vacant Housing Units	2.53%	2.38%	2.06%
Owner Occ Housing Growth 2000-2010	-7.00%	-2.57%	-0.61%
Owner Occ Housing Growth 2000-2023	-11.34%	-2.57%	1.00%
Owner Occ Housing Growth 2018A-2023	0.56%	-0.06%	1.11%
Occ Housing Growth 2000-2010	2.45%	0.51%	2.04%
Occ Housing Growth 2010-2023	8.86%	10.01%	9.81%
Occ Housing Growth 2018A-2023	0.72%	1.35%	2.21%
Race and Ethnicity: 2018A			
% American Indian or Alaska Native Population	0.70%	0.85%	0.79%
% Asian Population	15.89%	16.14%	23.63%
% Black Population	4.03%	3.02%	2.91%
% Hawaiian or Pacific Islander Population	0.43%	0.48%	0.51%
% Multirace Population	4.67%	4.56%	4.61%
% Other Race Population	30.36%	28.30%	23.379
% White Population	43.93%	46.66%	44.18%
		60.39%	
% Hispanic Population	64.65%	37.7 17.5 19.	50.73%
% Non Hispanic Population	35,35%	39.61%	49.279

Overview map showing the requested trade area(s) around 603 N Euclid St, Anaheim, CA, 92801:



Copyright 2006-2018 TomTom. All rights reserved. This material is proprietary and the subject of copyright protection, database right protection and other intellectual property rights owned by TomTom or its suppliers. The use of this material is subject to the terms of a license agreement. Any unauthorized copyring or disclosure of this material will lead to criminal and civil liabilities.

N Trade Areas (in miles) - 1

Trade Areas (in miles) - 3

Trade Areas (in miles) - 5