32,000 SF

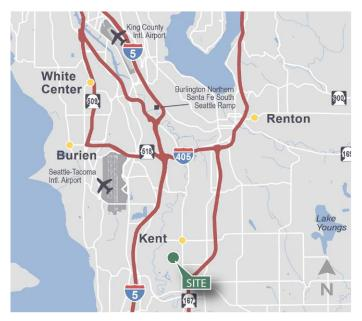
Industrial Space For Lease





Prologis Park Kent

22027 68th Avenue South Kent, Washington 98032



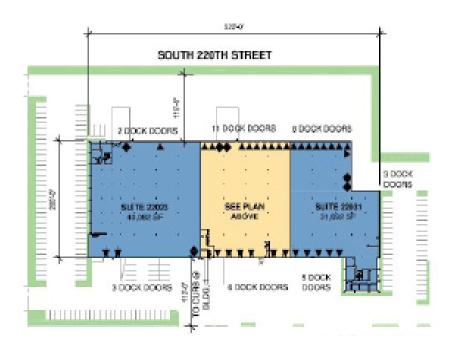
PROPERTY INFORMATION

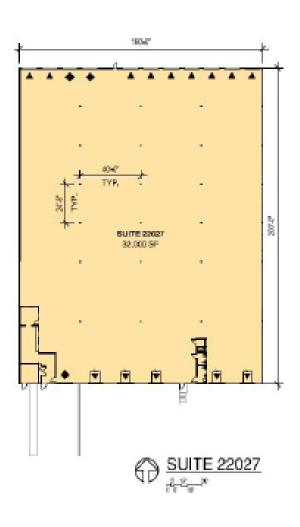
- 888 SF of office space
- 14 dock high doors
- 3 grade level doors
- 24' clear height
- · Double-loaded
- Great North Kent Valley location with easy access to I-5, I-405, Hwy-167
- Nice corporate image

32,000 SF

Industrial Space For Lease







CBRE, Inc.

John Gilliland john.gilliland@cbre.com ph +1 206 442 2745 cell +1 206 226 7930 1420 5th Avenue, Suite 1700 Seattle, WA 98101

CBRE, Inc.

Andrew Stark andrew.stark@cbre.com ph +1 206 442 2746 cell +1 206 310 9044 1420 5th Avenue, Suite 1700 Seattle, WA 98101

Prologis

Lucca Merlino Imerlino@prologis.com ph +1 206 414 7621 cell +1 206 498 6511 12720 Gateway Drive, Suite 110 Tukwila, WA 98168