Shops at Camp Lowell NWC Camp Lowell & Swan





Property Highlights

- High daytime population
- Located on Swan Road, a major north/south corridor connecting the affluent Foothills with Midtown Tucson

Availability

• Shops A:

Suite A-103-105: ± 3,025 SF*

(\$24.00/SF, NNN)

*Second generation end cap restaurant space

Suite A-115: ± 1,280 SF

(\$20.00/SF, NNN)

Suite A-119: ± 1,635 SF

(\$20.00/SF, NNN)

Shops B:

Suite B-100: ± 1,150 SF

(\$17.00/SF, NNN)

Suite B-105: ± 1,200 SF

(\$17.00/SF, NNN)



Traffic Counts VPD

N Swan Rd 39,199 E Camp Lowell Dr 22,636

Shops at Camp Lowell NWC Camp Lowell & Swan Tucson, Arizona



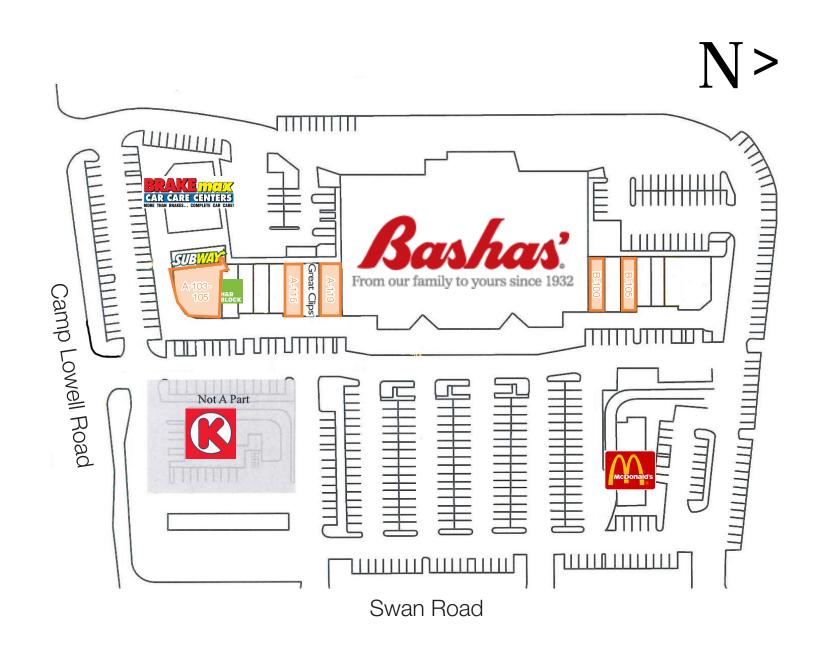








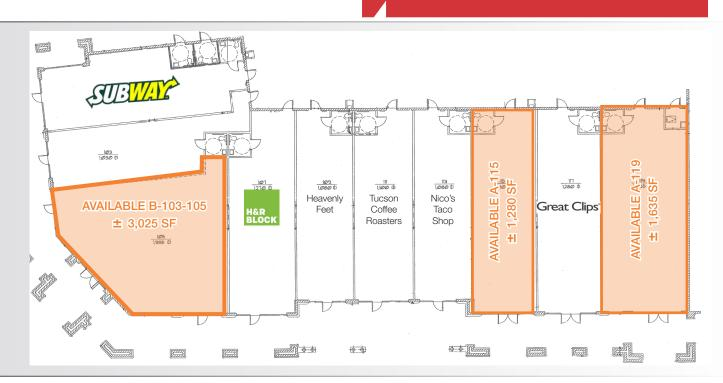
Shops at Camp Lowell NWC Camp Lowell & Swan Tucson, Arizona

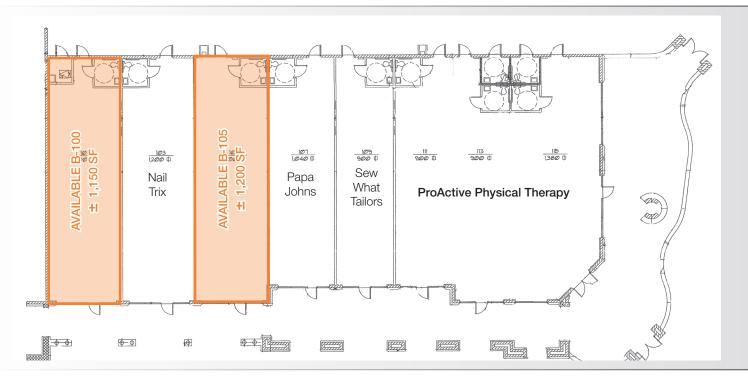




Shops at Camp Lowell NWC Camp Lowell & Swan

Tucson, Arizona







AERIAL

For Lease

Shops at Camp Lowell NWC Camp Lowell & Swan Tucson, Arizona





ALL INFORMATION FURNISHED REGARDING PROPERTY FOR SALE, RENTAL OR FINANCING IS FROM SOURCES DEEMED

DEMOGRAPHICS

For Lease
Shops at Camp Lowell
NWC Camp Lowell & Swan

Tucson, Arizona

		4 3 507	0.7.517	W 3 513
		1 Mile	3 Mile	5 Mile
POPULATION	2018 Estimated Population	10,083	91,205	263,215
	2023 Projected Population	10,310	93,308	269,985
	2010 Census Population	10,042	90,662	257,329
	Growth 2010-2018	0.41%	0.60%	2.29%
	Growth 2018-2023	2.25%	2.31%	2.57%
	2018 Estimated Median Age	41.50	39.70	37.00
	2018 Estimated Average Age	42.10	40.50	39.20
	2018 Estimated Households	5,079	44,368	119,005
DS	2023 Projected Households	5,195	45,405	122,113
HOUSEHOLDS	2010 Census Households	5,069	44,118	116,591
JSE	Growth 2010-2018	0.20%	0.57%	2.07%
HO1	Growth 2018-2023	2.28%	2.34%	2.61%
	2018 Estimated Average Household Size	1.90	2.00	2.10
)ME	2018 Median Household Income	\$41,774	\$39,664	\$40,584
INCOME	2018 Estimated Average Household Income	\$63,426	\$59,944	\$62,204
HOUSING	2018 Estimated Housing Units	5,752	50,405	134,452
	2018 Estimated Occupied Units	5,079	44,368	119,004
	2018 Estimated Owner Occupied Units	2,463	18,779	55,256
	2018 Estimated Renter Occupied Units	2,616	25,589	63,748
	2018 Estimated Median Housing Value	\$182,639	\$199,610	\$203,208
,	<u> </u>			

