FEDERAL HILL RETAIL / MIXED-USE 43 E. CROSS STREET | BALTIMORE, MARYLAND 21230

AVAILABLE

2.384 sf

BUILDING STORIES

3 (+ basement)

C-1 (Neighborhood Business Dist.)

TRAFFIC COUNT

9,793 AADT (Light St)

SALE PRICE

\$499.000


REAL ESTATE TAXES

\$5,452.38 (2018-19)

HIGHLIGHTS

- ► Federal Hill retail/office/ mixed-use opportunity
- ► Currently configured as a 6-bedroom, 2-unit apt. building
- ► Prime Federal Hill location with commercial zoning designation
- ► Directly across from the newly renovated Cross Street Market
- ► West Street garage located immediately behind the building







CROSS



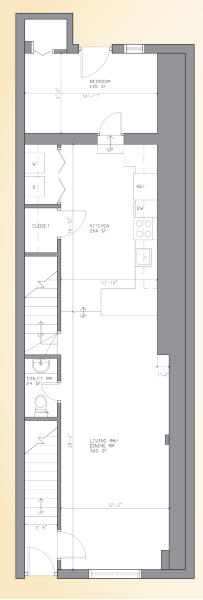
Mike Ruocco | Vice President

Henry Deford | Vice President

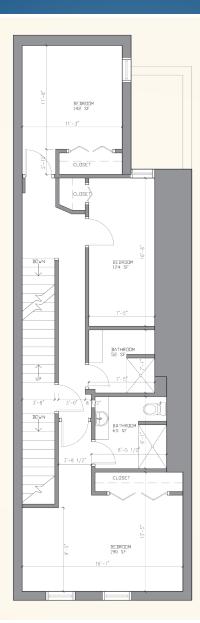
🛣 410.494.4861 🔀 hdeford@mackenziecommercial.com

FLOOR PLANS

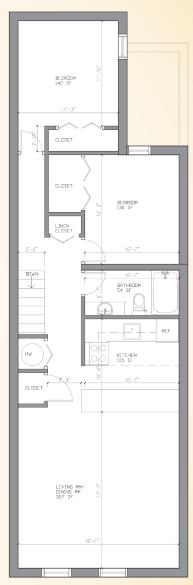
43 E. CROSS STREET | BALTIMORE, MARYLAND 21230



STREET LEVEL FLOOR PLAN



SECOND LEVEL FLOOR PLAN



THIRD LEVEL FLOOR PLAN



CROSS STREET MARKET REDEVELOPMENT 43 E. CROSS STREET | BALTIMORE, MARYLAND 21230





Mike Ruocco | Vice President 7 443.798.9338 mruocco@mackenziecommercial.com

Henry Deford | Vice President

★ 410.494.4861 hdeford@mackenziecommercial.com

A WALKABLE RETAIL PLAYGROUND 43 E. CROSS STREET | BALTIMORE, MARYLAND 21230





Mike Ruocco | Vice President

443.798.9338 mruocco@mackenziecommercial.com




🛣 410.494.4861 🔀 hdeford@mackenziecommercial.com

FEDERAL HILL BIRDSEYE 43 E. CROSS STREET | BALTIMORE, MARYLAND 21230





DOWNTOWN BALTIMORE TRADE AREA 43 E. CROSS STREET | BALTIMORE, MARYLAND 21230





LOCATION / DEMOGRAPHICS

43 E. CROSS STREET | BALTIMORE, MARYLAND 21230



RESIDENTIAL POPULATION
4,581
.25 MILES
13,096 .5 MILES
24,905

NUMBER OF HOUSEHOLDS 2.373 .25 MILES

6,785 .5 MILES 13,285 1 MILE

AVERAGE HH SIZE 1.92 .25 MILES

> 1.92 34.2 .5 MILES .5 MILES 33.5 1.84 1 MILE 1 MILE

AVERAGE HH INCOME

1 MILE

\$120,925 .25 MILES

\$115,272 .5 MILES

\$109,262 1 MILE

EDUCATION (COLLEGE+)

> 82.8% .25 MILES

81.8% .5 MILES

> 81.6% 1 MILE

EMPLOYMENT (AGE 16+ IN LABOR FORCE

> 96.0% .25 MILES

95.6% .5 MILES

95.3% 1 MILE

DAYTIME **POPULATION**

MEDIAN

AGE

32.0

.25 MILES

3,805 .25 MILES

10,707 .5 MILES

81,918 1 MILE

METRO RENTERS .5 MILES

The popularity of urban life continues to increase for these consumers in their late twenties and thirties. Residents spend a large portion of their wages on rent, clothes, and the latest technology.

1.67 AVERAGE HH SIZE

32.5 MEDIAN AGE

\$67,000 MEDIAN HH INCOME



These residents are predominantly single, well-educated professionals in business, finance, legal, computer and entertainment occupations. They are affluent and partial to city living and its amenities.

1.87 AVERAGE HH SIZE

37.4 MEDIAN AGE

\$112,200 MEDIAN HH INCOME



These residents take price in fiscal responsibility and keep a close eye on their finances. They enjoy going to the theater, golfing and taking vacations. While some enjoy cooking, many would rather dine out.

1.88 AVERAGE HH SIZE

53.9 MEDIAN AGE

\$40,800 MEDIAN HH INCOME



Well educated and well employed, half have a college degree and a professional occupation. Highly connected, they use the Internet for entertainment and environmentally friendly purchases.

2.06 **AVERAGE HH SIZE**

37.4 **MEDIAN AGE**

\$59,200 MEDIAN HH INCOME

