

# Miller Plaza

Valley Center, CA 92082

#### **Valley Centers Newest Convenience Center!**

- Chevron Station anchored site
- Drive-thru site available
- 1200-3750 sf of retail space available
- 1000-3900 sf of office space available
- Going to work side of the road
- Signalized intersection



Demographics						
2014 (Est.)	1 Mile	3 Miles	5 Miles			
Total Population	786	9,156	18,515			
Median Income	\$81,756	\$82,852	\$83,403			

18,200
Cars Per Day
@ Valley Center Rd

This information is compiled from data which we believe to be correct but no liability is assumed by this company as to accuracy of such data. V1

Nick Zech #01721457 858.232.2100 nzech@cdccommercial.com Matt Orth #01857155 858.736.1337 morth@cdccommercial.com



#### Map

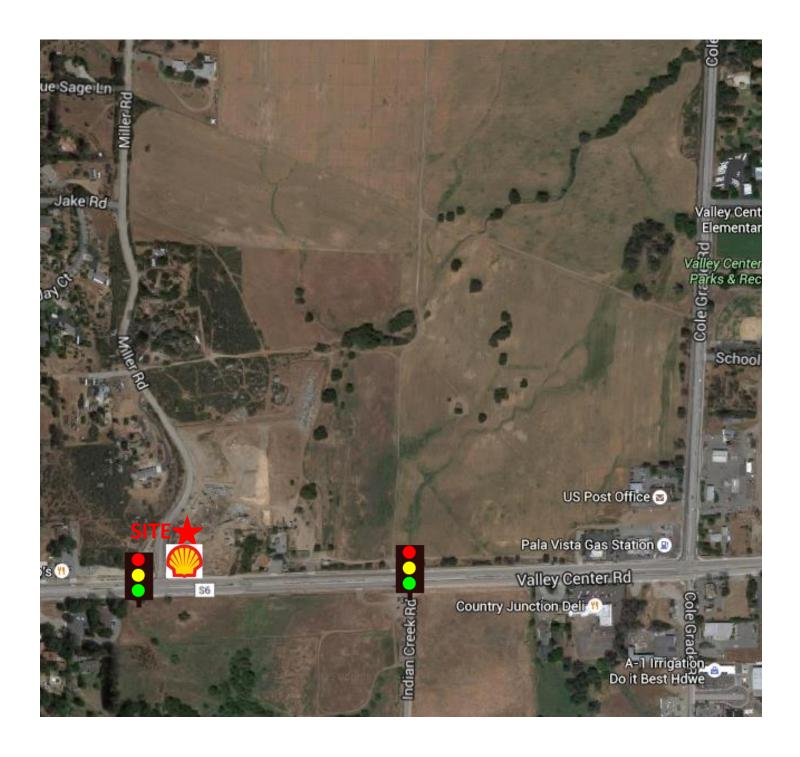


This information is compiled from data which we believe to be correct but no liability is assumed by this company as to accuracy of such data. V1

Nick Zech #01721457 858.232.2100 nzech@cdccommercial.com Matt Orth #01857155 858.736.1337 morth@cdccommercial.com



## Map



This information is compiled from data which we believe to be correct but no liability is assumed by this company as to accuracy of such data. V1

Nick Zech #01721457 858.232.2100 nzech@cdccommercial.com Matt Orth #01857155 858.736.1337 morth@cdccommercial.com



#### Area Plan

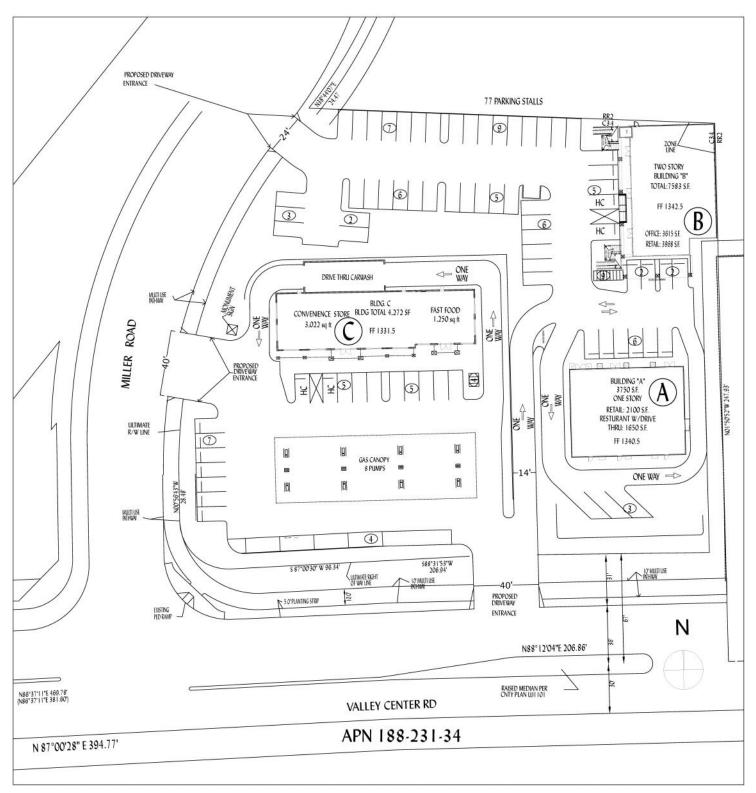


This information is compiled from data which we believe to be correct but no liability is assumed by this company as to accuracy of such data. V1

Nick Zech #01721457 858.232.2100 nzech@cdccommercial.com Matt Orth #01857155 858.736.1337 morth@cdccommercial.com



#### Site Plan



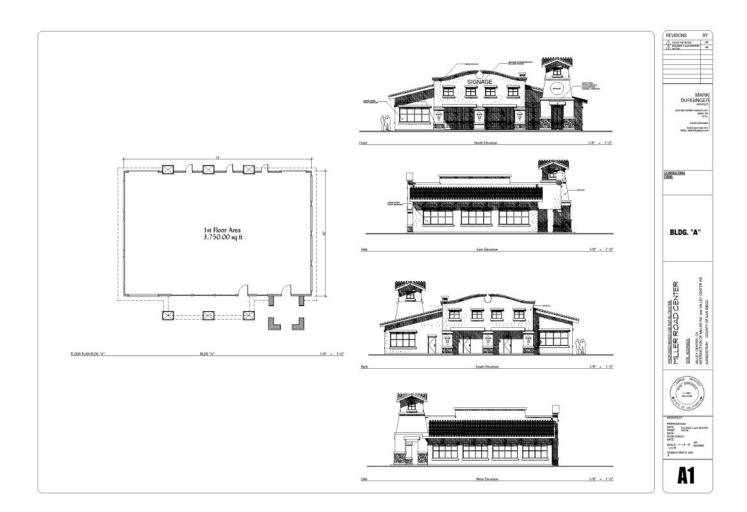
#### Miller Plaza Site Plan

This information is compiled from data which we believe to be correct but no liability is assumed by this company as to accuracy of such data. V1

Nick Zech #01721457 858.232.2100 nzech@cdccommercial.com Matt Orth #01857155 858.736.1337 morth@cdccommercial.com



# Miller Plaza Building A



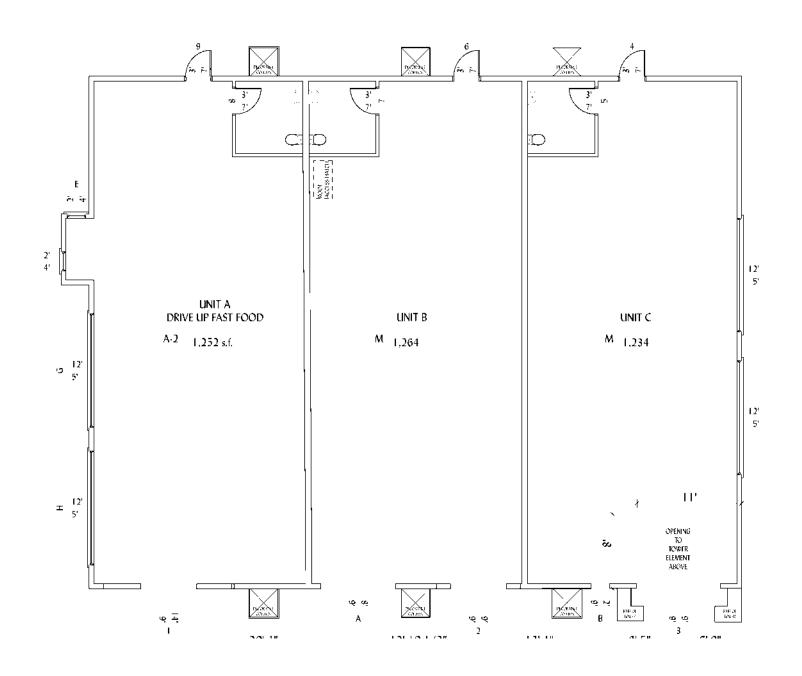
#### Miller Plaza—Building A

This information is compiled from data which we believe to be correct but no liability is assumed by this company as to accuracy of such data. V1

Nick Zech #01721457 858.232.2100 nzech@cdccommercial.com Matt Orth #01857155 858.736.1337 morth@cdccommercial.com



### Miller Plaza Building A



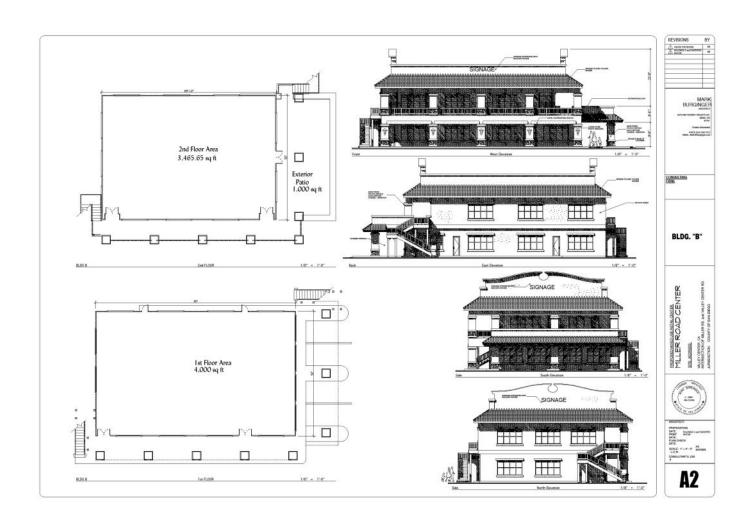
#### Miller Plaza—Building A Floor Plan

This information is compiled from data which we believe to be correct but no liability is assumed by this company as to accuracy of such data. V1

Nick Zech #01721457 858.232.2100 nzech@cdccommercial.com Matt Orth #01857155 858.736.1337 morth@cdccommercial.com



### Miller Plaza Building B



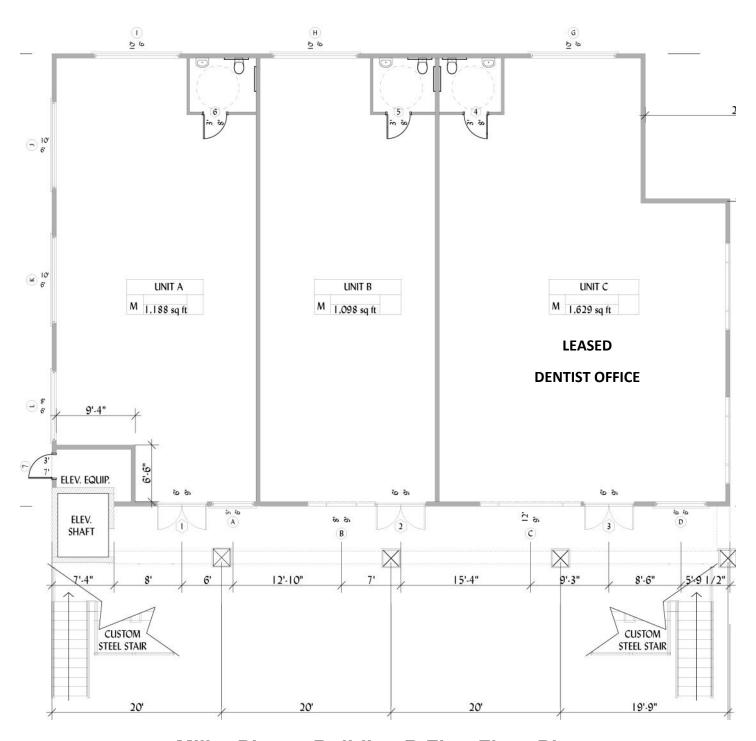
#### Miller Plaza—Building B

This information is compiled from data which we believe to be correct but no liability is assumed by this company as to accuracy of such data. V1

Nick Zech #01721457 858.232.2100 nzech@cdccommercial.com Matt Orth #01857155 858.736.1337 morth@cdccommercial.com



### Miller Plaza Building B



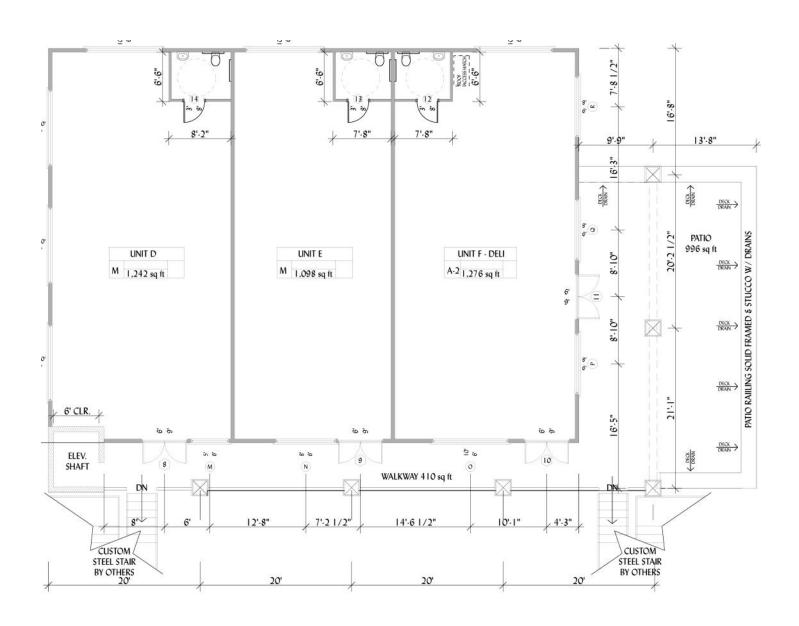
Miller Plaza—Building B First Floor Plan

This information is compiled from data which we believe to be correct but no liability is assumed by this company as to accuracy of such data. V1

Nick Zech #01721457 858.232.2100 nzech@cdccommercial.com Matt Orth #01857155 858.736.1337 morth@cdccommercial.com



### Miller Plaza Building B



#### Miller Plaza—Building B Second Floor Plan

This information is compiled from data which we believe to be correct but no liability is assumed by this company as to accuracy of such data. V1

Nick Zech #01721457 858.232.2100 nzech@cdccommercial.com Matt Orth #01857155 858.736.1337 morth@cdccommercial.com



# Demographics

Radius	1 Mile		3 Mile		5 Mile	
Population						
2020 Projection	796		9,310		19,009	
2015 Estimate	786		9,156		18,515	
2010 Census	882		10,109		19,691	
Growth 2015 - 2020	1.27%		1.68%		2.67%	
Growth 2010 - 2015	-10.88%		-9.43%		-5.97%	
2015 Population by Hispanic Origin	253		2,899		5,116	
2015 Population	786		9,156		18,515	
White	653	83.08%	7,545	82.40%	15,466	83.53%
Black	10	1.27%	114	1.25%	229	1.24%
Am. Indian & Alaskan	62	7.89%	725	7.92%	1,184	6.39%
Asian	27	3.44%	377	4.12%	909	4.91%
Hawaiian & Pacific Island	4	0.51%	34	0.37%	62	0.33%
Other	31	3.94%	361	3.94%	664	3.59%
U.S. Armed Forces	3		39		73	
Households						
2020 Projection	255		3,035		6,419	
2015 Estimate	251		2,977		6,235	
2010 Census	280		3,263		6,575	
Growth 2015 - 2020	1.59%		1.95%		2.95%	
Growth 2010 - 2015	-10.36%		-8.76%		-5.17%	
Owner Occupied	192	76.49%	2,331	78.30%	5,030	80.679
Renter Occupied	59	23.51%	646	21.70%	1,205	19.339
2015 Households by HH Income	252		2,978		6,234	
Income: <\$25,000	24	9.52%	375	12.59%	869	13.949
Income: \$25,000 - \$50,000	51	20.24%		18.20%	1,047	16.799
Income: \$50,000 - \$75,000	41	16.27%	425	14.27%	881	14.139
Income: \$75,000 - \$100,000	37	14.68%	468	15.72%	952	15.279
Income: \$100,000 - \$125,000	37	14.68%	396	13.30%	801	12.859
Income: \$125,000 - \$150,000	15	5.95%	189	6.35%	452	7.25%
Income: \$150,000 - \$200,000	27	10.71%	287	9.64%	547	8.779
Income: \$200,000+	20	7.94%	296	9.94%	685	10.999
2015 Avg Household Income	\$100,179		\$102,763		\$104,332	
2015 Med Household Income	\$81,756		\$82,852		\$83,403	

This information is compiled from data which we believe to be correct but no liability is assumed by this company as to accuracy of such data. V1

Nick Zech #01721457 858.232.2100 nzech@cdccommercial.com Matt Orth #01857155 858.736.1337

Don Zech #00885909 858.486.9999 morth@cdccommercial.com dzech@cdccommercial.com

