

For Lease

Seattle Distribution Center

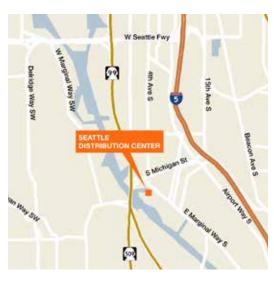
6719 E Marginal Way S Seattle, WA

SeattleDistributionCenter.com
Call for rates
See attached plan for office/ warehouse configuration
Seismic: building upgraded to current code in 2005
Zoning: IG1/U-85
Construction type: concrete tilt-up (1967)
Column spacing: 24' x 48'
8 dock high loading positions
Ceilings: 26'
14,520 SF Total; 1,191 SF Office





Location





Contact

Leasing agent:

Evan Lugar 206.248.6505 elugar@kiddermathews.com



.....

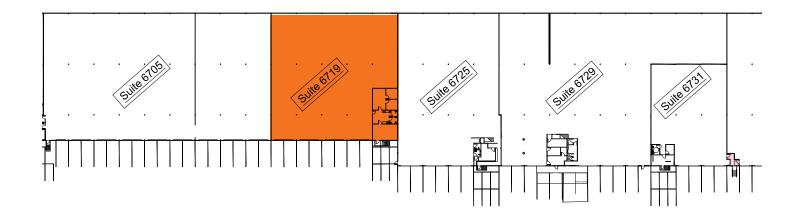
This property is owned by:

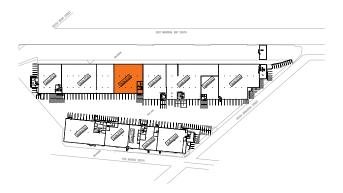
CLARION PARTNERS



Seattle Distribution Center

Suite 6719 14,520 SF





Contact

Evan Lugar 206.248.6505 elugar@kiddermathews.com

SeattleDistributionCenter.com

This property is owned by:



This information supplied herein is from sources we deem reliable. It is provided without any representation, warranty or guarantee, expressed or implied as to its accuracy. Prospective Buyer or Tenant should conduct an independent investigation and verification of all matters deemed to be material, including, but not limited to, statements of income and expenses. Consult your attorney, accountant, or other professional advisor.

kiddermathews.com