

# Our Work Life Balance

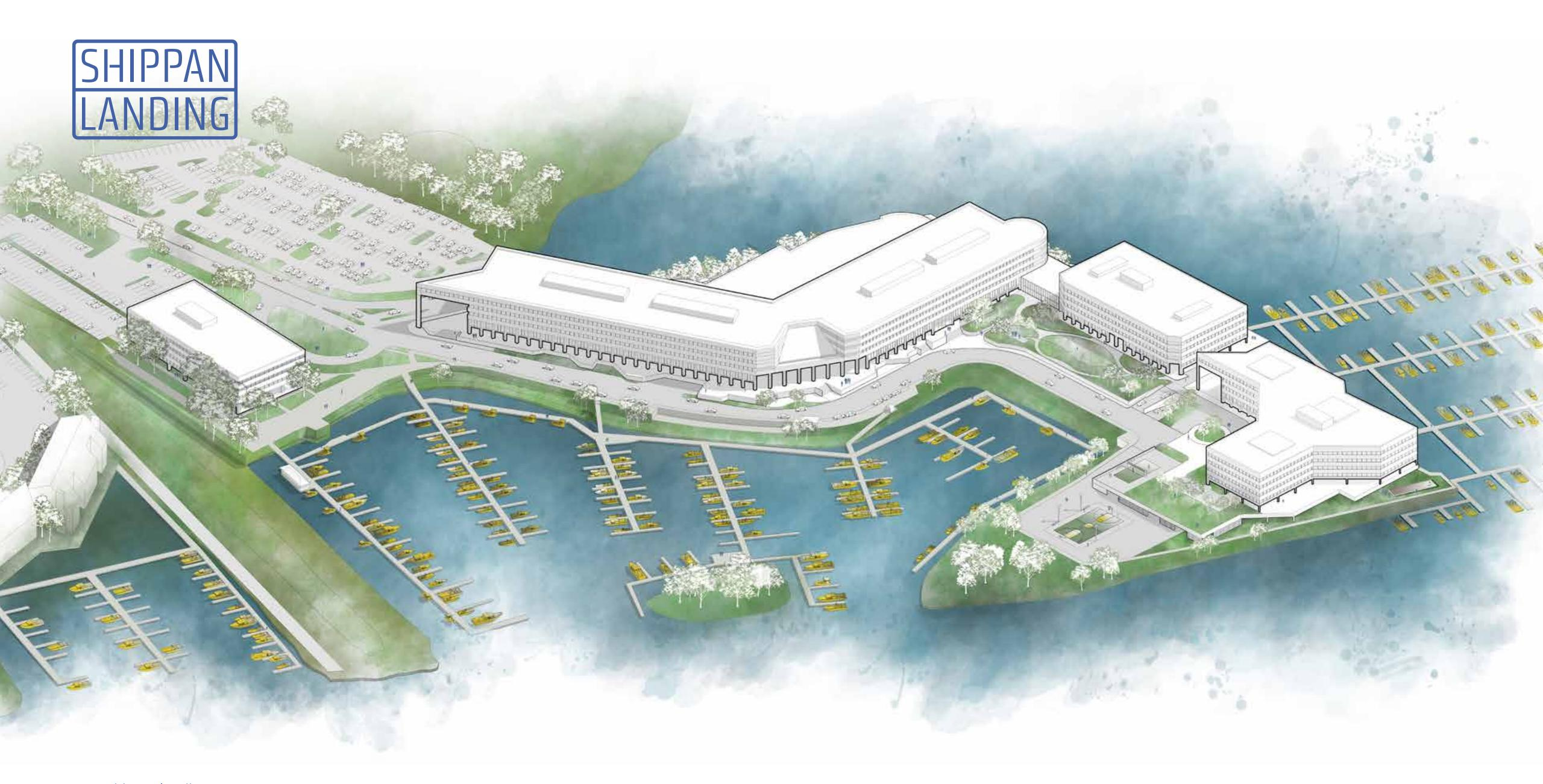
Shippan Landing is a 17-acre waterfront property geared towards the next generation workforce striving for the ultimate work life balance.

Arriving by car, boat, or private shuttle, this office park is ideally located on Shippan Point in Stamford, Connecticut. Contemporary offices with flexible floor plates feature unobstructed views of the Long Island Sound.

The campus features a tidal wave of brandnew amenities including a one-of-a-kind waterfront cafeteria with a juice and coffee bar, state-of-the-art fitness center, flexible workspace, and conference facilities— all with direct access to our waterfront walking path and outdoor collaboration areas. Not to mention a seasonal Beer Garden!

Imagine meetings on the expansive landscaped outdoor terrace overlooking the Marina or conducting town hall events overlooking the Long Island Sound. Envision brainstorming sessions on a private deck over the water. When a working environment is modern and attractive, with exciting indoor and outdoor lifestyle perks, employees feel energized, valued, and ready to take on the world.































# Harbor Terrace Amenity Center


Shippan's health-oriented options for breakfast and lunch. Take a seat in the café's glass atrium or out on the expanded patio overlooking the Long Island Sound and enjoy gourmet sandwiches and salads, refreshing beverages, or a warm cup of coffee. Our food service professionals can give one-on-one guidance on catering for a conference or an event.











# 24-Hour Stateof-the-Art Fitness Center


Work out in our ultra-modern, two-story health club that provides a full assortment of top of the line equipment including Peloton bikes, one-on-one training, fitness classes and well-appointed locker room facilities.

The first-floor yoga room with calming views of the Long Island Sound is the perfect place to stretch and unwind.



# Collaborative Spaces at WorkPoint

Businesses at Shippan
Landing can reserve flexible
co-working spaces with our
in-house provider WorkPoint,
which offers hot desks, private
offices, access to TV/Media
studio facilities, a full kitchen
and dining area, as well as
free admission to member
events.








# Trade in Your Bar Car for Our Beer Garden

With a sizable draft selection and plenty of seating, Happy Hour is redefined at The Beer Garden at Shippan Landing, where you can sip your suds in the sun and take your pick from the parade of food trucks providing the tastiest offerings from local restaurants.














## The Marina

Take a break from the AC and add a little extra
Vitamin D to your workday.
Surrounded by lush water
views of the Stamford Harbor,
is the marina, Safe Harbor
Yacht Haven. Employees
who love to sail can relax and
recharge on the water.

# Our Parking Lot www.shippanlanding.com




## Our Breakrooms

Walking paths envelope the entire site along the waterline so you can take a break and revel in nature on your busy workday. From bocce ball to complimentary kayaks and paddle boards, our water features add a relaxing element and focal point to the expansive patio space.







# Our Board Room



### **Our Commute**

With easy access by land and sea, Shippan Landing has something for every company making it the perfect location for your business.

#### **TRAIN**

Travel time to Grand Central Terminal is 48 minutes on Metro-North Railroad's New Haven line.

#### **SHUTTLE**

1.5 miles in 6 minutes from the Stamford Transportation Center via our 2 complimentary private shuttle buses. The shuttles accommodate rush hour trips to the Metro-North train station and downtown mid-day for easy access to over 100 topname retailers and restaurants.

#### CAR

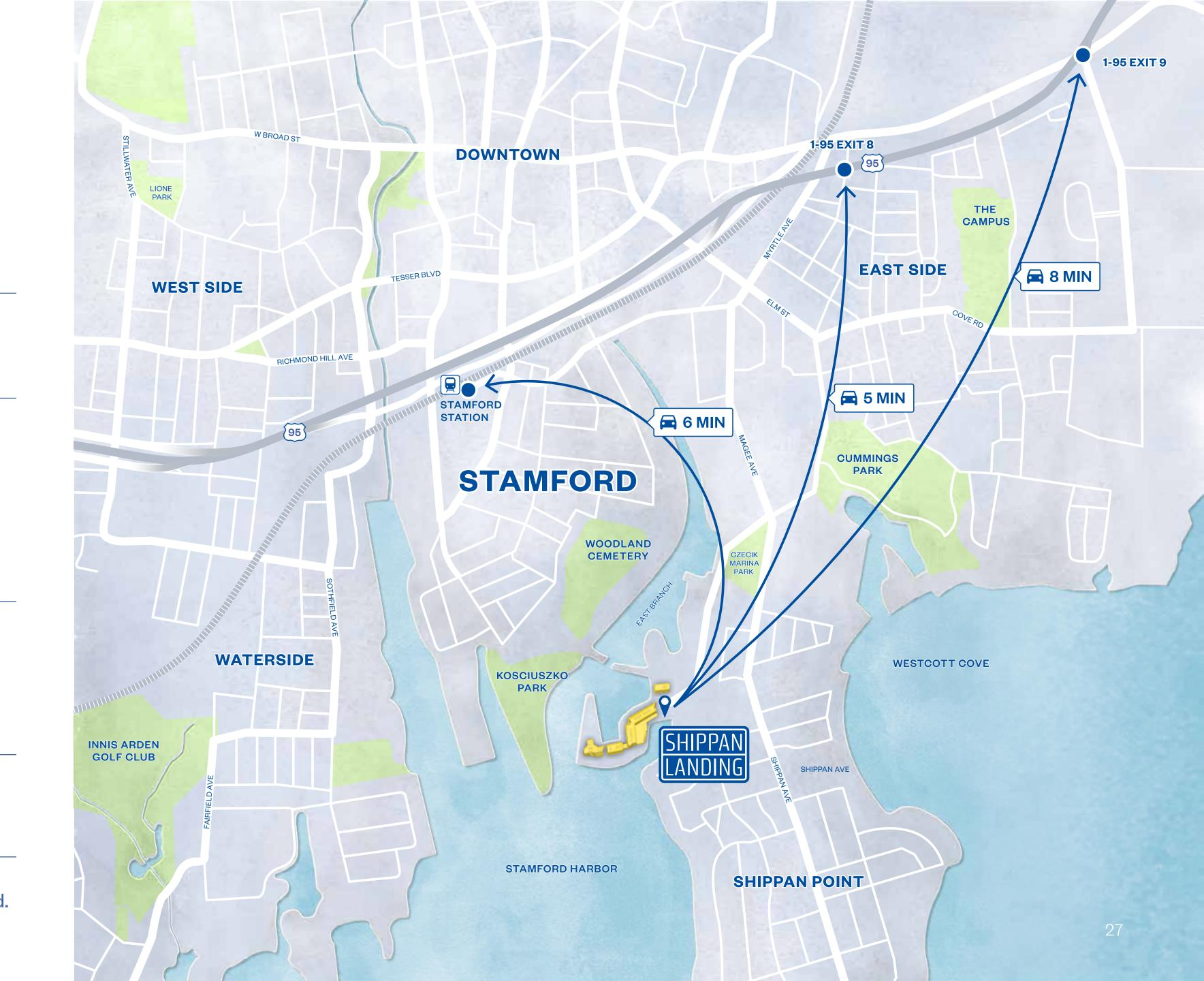
2.5 miles in 8 minutes to EXIT 9 entrance to I-95 for tenants coming from the North and East.1.3 miles in 5 minutes to EXIT 8 entrance to I-95 for tenants coming from the North.

#### **BOAT**

Dock at Shippan Landing's marina, Safe Harbor Yacht Haven.

#### **AIRPORT**

For traveling business executives, the Westchester County Airport is just a 15-minute drive from Stamford.



# Floor Plans









#### **208 Harbor Drive Entire 3rd Floor 52,879 RSF**

Open and Collaborative Installation

#### **OFFICE WORKSTATION COUNTS**

Private Offices	39
Workstations	203
Reception	1
TOTAL SEATS	243
CONFERENCING	
Conference Rooms	9
Conference Lounge	6



#### FOR MORE INFORMATION, PLEASE CONTACT

**MICHAEL NORRIS** 212 318 9760

Collaborative Areas

**TOTAL CONFERENCE AREAS** 

Cafeteria/Coffee

**TRIP HOFFMAN** 203 326 5812

34

49

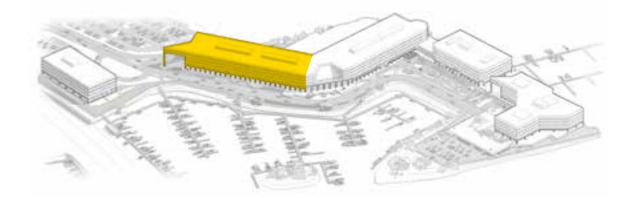
**ADAM KLIMEK** 203 326 5856

**DANA PIKE** 212 542 2116













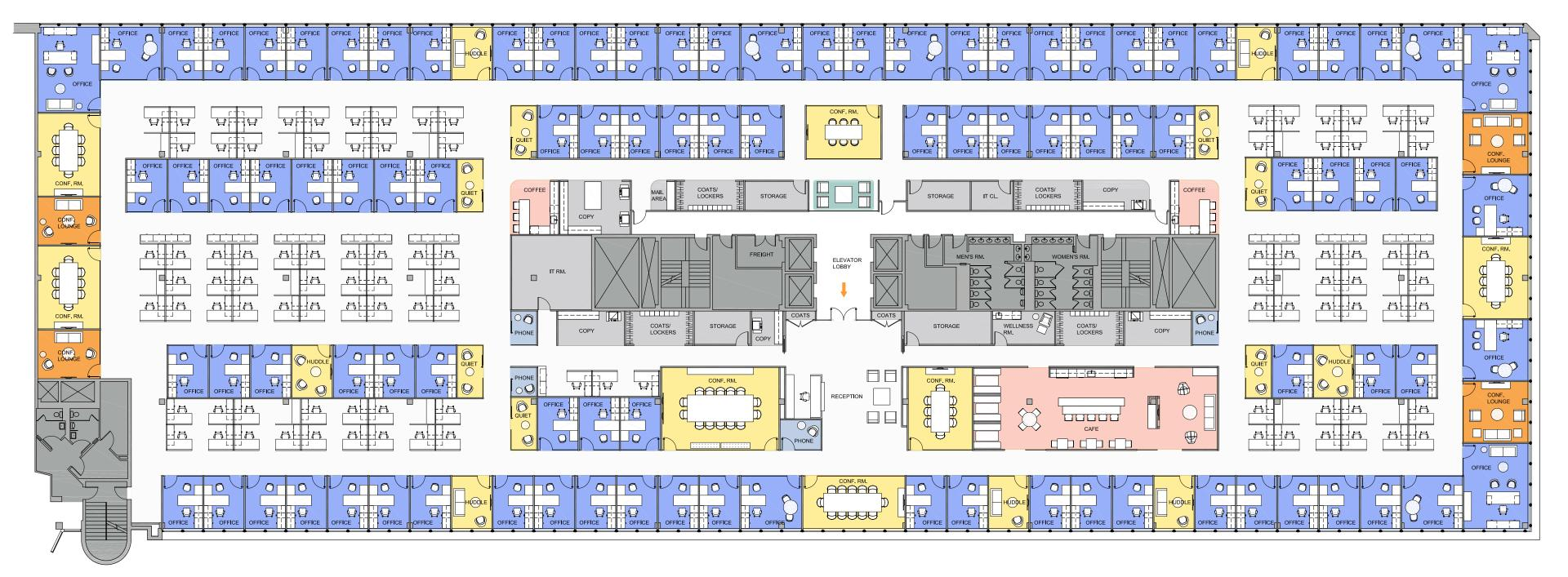


#### **208 Harbor Drive Entire 3rd Floor 52,879 RSF**

Office Intensive Installation

#### **OFFICE WORKSTATION COUNTS**

Private Offices	90
Workstations	99
Reception	
TOTAL SEATS	190
CONFERENCING	
Conference Rooms	
Conference Lounge	4
Collaborative Areas	1
Cafeteria/Coffee	,
TOTAL CONFERENCE AREAS	29



#### FOR MORE INFORMATION, PLEASE CONTACT

**MICHAEL NORRIS** 212 318 9760

**TRIP HOFFMAN** 203 326 5812

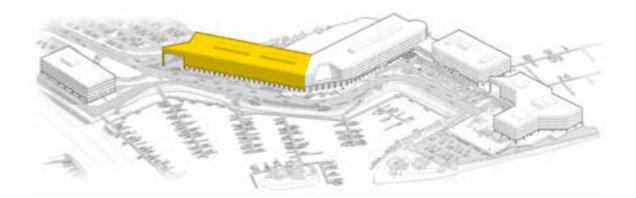
**ADAM KLIMEK** 203 326 5856

**DANA PIKE** 212 542 2116











#### 290 Harbor Drive **Entire 4th Floor** 45,800 RSF

Open & Collaborative Installation

#### OFFICE WORKSTATION COUNTS

OFFICE WORKSTATION COUNTS	
Private Offices	10
Workstations	219
Reception	1
TOTAL SEATS	230
CONFERENCING  Conference Rooms	 8
Collaborative Areas	24
Cafeteria/Coffee	
	4



FOR MORE INFORMATION, PLEASE CONTACT

**MICHAEL NORRIS** 212 318 9760

**TRIP HOFFMAN** 203 326 5812

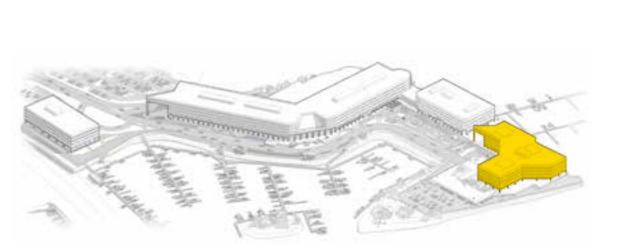
**ADAM KLIMEK** 203 326 5856

**DANA PIKE** 212 542 2116









WWW.SHIPPANLANDING.COM

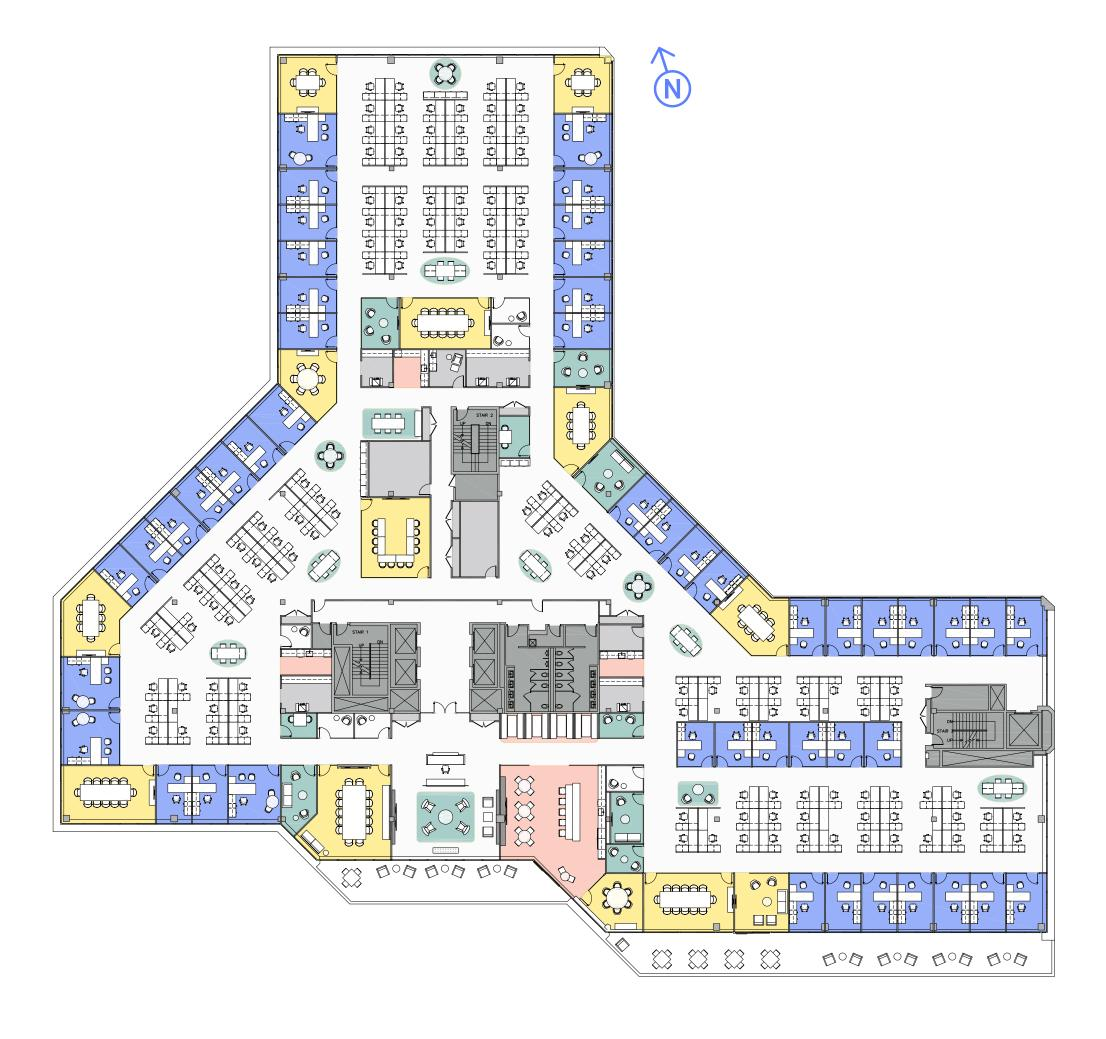


#### 290 Harbor Drive **Entire 4th Floor** 45,800 RSF

Office Intensive Installation

#### **OFFICE WORKSTATION COUNTS**

Private Offices	49
Workstations	126
Reception	1
TOTAL SEATS	176
CONFERENCING	
CONFERENCING  Conference Rooms	8
	8 23
Conference Rooms	



#### FOR MORE INFORMATION, PLEASE CONTACT

**MICHAEL NORRIS** 212 318 9760

**TRIP HOFFMAN** 203 326 5812

**ADAM KLIMEK** 203 326 5856

**DANA PIKE** 212 542 2116











# **Building Specs**

**OWNER** 

Harbor Drive Acquisitions LLC

ON SITE MANAGEMENT

Rubenstein Property Operations

HEIGHT

208 – 5 Stories

232 - 4 Stories

250 - 5 Stories

262 – 5 Stories

290 - 5 Stories

**YEAR BUILT** 

1980-1981

YEAR RENOVATED

2012 / 2014 / 2020

**RENOVATIONS ARCHITECTS** 

Perkins Eastman / Gensler

CONSTRUCTION

Structural steel frame and poured concrete over a metal deck. Façade is brick curtainwall.

**ACRES** 

17

**CEILING HEIGHTS** 

Slab-to-slab 12' 0"

**FINISHED CEILING HEIGHTS** 

Office floors – 9' to 12'

**FLOOR LOADS** 

50 lbs. psf live load.

**BUILDING ACCESS** 

24 Hours / 7 Days

**HVAC FOR BUILDINGS 208 & 290** 

The newly installed (2013) closed loop system includes individually controlled heat pumps, condenser water pumps, cooling tower pumps, heat exchanger, boilers and cooling tower.

Ventilation is provided by roof mounted energy recovery units. The system provides proper backbone for tenant's flexible zoning and distribution. Heating and cooling to be distributed through the plenum alleviating the need for perimeter radiators.

**HVAC FOR BUILDINGS 232, 250 & 262** 

The buildings are cooled by four self-contained roof top units manufactured by McQuay. (Building 232 is cooled by one self-contained roof top unit) These air-cooled condenser constant volume packaged air conditioning units are one-piece in a horizontal arrangement. The system is generally split into quadrants, with each 100-ton unit serving one quarter of the building through a ducted supply riser and ducted return connected I the ceiling plenum of each floor. Heat is provided by two boilers located on the roof. Hot water is circulated to perimeter fin tube convector units controlled by VAV boxes.

**HVAC HOURS** 

Monday - Friday 8 am to 6 pm (excluding Holidays)

Extended hours available at the building standard rates.

**TELECOM** 

All floors have access to the building's fiber optics. Current providers include AT&T, Lightpath, Cogent and Level 3.

**ELEVATORS** 

Each building features newly installed elevators (2020)

LIFE/SAFETY

Fully sprinklered. State of the art addressable fire alarm system.

**PARKING** 

Newly renovated covered and surface parking. Parking ratio: 3 per 1,000 RSF

# Overlooking the Long Island Sound, Shippan Landing is home to offices of various companies including:





















"The casual, indoor/ outdoor ambiance of Shippan Landing is a perfect fit for our brand and a constant source of inspiration for our staff."

MIKE GAUMER
PRESIDENT VINEYARD VINES





#### FOR MORE INFORMATION, PLEASE CONTACT

MICHAEL NORRIS

212 318 9760 MICHAEL.NORRIS@CUSHWAKE.COM TRIP HOFFMAN

203 326 5812 TRIP.HOFFMAN@CUSHWAKE.COM **ADAM KLIMEK** 

203 326 5856 ADAM.KLIMEK@CUSHWAKE.COM **DANA PIKE** 

212 542 2116 DPIKE@GCOMFORT.COM







A full commission computed and earned in accordance with the rates and conditions of our agency agreement with our principal, when received from our principal, will be paid to the cooperating broker who consummates a lease which is unconditionally executed and delivered by and between lessor and lessee (a copy of the rates and conditions referred to above is available upon request).