

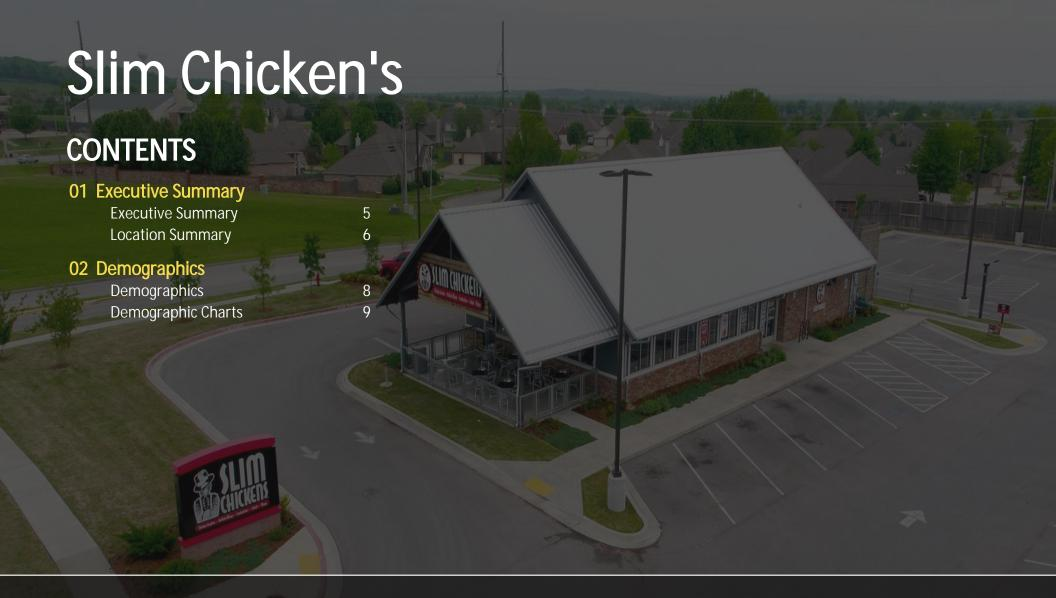


SLIM CHICKEN'S

ABSOLUTE NNN \$2,686,141 1100 E. HILLSIDE DRIVE, BROKEN ARROW, OK



CLICK HERE FOR DRONE VIDEO



Steven Davis

Managing Member 480-429-4580 Lic: 101032000 steven@retail1031.com

Sean Stephenson

Associate 480-429-4580 Lic: 672380000 sean@retail1031.com


8255 East Raintree Drive Suite 100 Scottsdale, AZ 85260

We obtained the following information above from sources we believe to be reliable. However, we have not verified its accuracy and make no guarantee, warranty or representation about it. It is submitted subject to the possibility of errors, omissions, change of price, rental or other conditions, prior sale, lease or financing, or withdrawal without notice. We include projections, opinions, assumptions or estimates for example only, and they may not represent the current or future performance of the property. You and your tax and legal advisors should conduct your own investigation of the property and transaction.

CONFIDENTIALITY AND DISCLAIMER:

The information contained in the following offering memorandum is proprietary and strictly confidential. It is intended to be reviewed only by the party receiving it from Retail Investment Group and it should not be made available to any other person or entity without the written consent of Retail Investment Group.

By taking possession of and reviewing the information contained herein the recipient agrees to hold and treat all such information in the strictest confidence. The recipient further agrees that recipient will not photocopy or duplicate any part of the offering memorandum. If you have no interest in the subject property, please promptly return this offering memorandum to Retail Investment Group. This offering memorandum has been prepared to provide summary, unverified financial and physical information to prospective purchasers, and to establish only a preliminary level of interest in the subject property. The information contained herein is not a substitute for a thorough due diligence investigation. Retail Investment Group has not made any investigation, and makes no warranty or representation with respect to the income or expenses for the subject property, the future projected financial performance of the property, the size and square footage of the property and improvements, the presence of absence of contaminating substances, PCBs or asbestos, the compliance with local, state and federal regulations, the physical condition of the improvements thereon, or financial condition or business prospects of any tenant, or any tenant's plans or intentions to continue its occupancy of the subject property. The information contained in this offering memorandum has been obtained from sources we believe reliable; however, Retail Investment Group has not verified, and will not verify, any of the information contained herein, nor has Retail Investment Group conducted any investigation regarding these matters and makes no warranty or representation whatsoever regarding the accuracy or completeness of the information provided. All potential buyers must take appropriate measures to verify all of the information set forth herein. Prospective buyers shall be responsible for their costs and expenses of investigating the subject property.



Slim Chicken's Executive Summary | 05

| OFFERING SUMMARY | |
|----------------------|--|
| ADDRESS | 1100 E. Hillside Drive Broken Arrow OK 74012 |
| COUNTY | Tulsa |
| LEASE TYPE | Absolute NNN, Zero LL Responsibilities |
| CAP RATE | 7.00% |
| BUILDING SQUARE FEET | ±2,992 |
| LAND SQUARE FEET | ±56,132 |
| YEAR BUILT | 2015 |
| LEASE OPTIONS | 4 x 5 Year Options |
| LEASE EXPIRATION | 17 Years Remaining |
| INCREASES | 1.10% Annually |

| FINANCIAL SUMMARY | |
|-------------------|-------------|
| OFFERING PRICE | \$2,686,141 |
| PRICE PSF | \$945 |
| NOI | \$188,030 |
| CAP RATE | 7.00% |

| DEMOGRAPHICS | 1 MILE | 3 MILE | 5 MILE |
|------------------------|----------|----------|----------|
| 2017 Population | 7,335 | 54,991 | 135,861 |
| 2017 Median HH Income | \$61,296 | \$61,493 | \$62,959 |
| 2017 Average HH Income | \$79,078 | \$77,719 | \$79,533 |

- 4 x 5 Year Options
- Drive Thru Location
- 5 Mile Population of 135,000+ people
- Corporate Owned and Operated Lease
- 1.5 Miles away from Broken Arrow Oklahoma's largest high school with 3,500 students.
- Adjacent to Hwy 51 and S 117 with over 80,000 vehicles per day
- Less than 1 Mile to 130,000 square foot Bass Pro Shop
- Nearby Attractions include Philbrook Museum of Art, Tulsa Zoo, and Oklahoma Aquarium

Retail Investment Group is pleased to be the exclusive listing agent for the Slim Chicken's in Broken Arrow, Oklahoma. The building is $\pm 2,992$ square feet with a land area of 56,132 square feet and is located near the intersection of Highway 51 and S 117 with 80,000 + vehicles per day.

This property location is nearby supporting retailers including Target, DICK'S sporting goods, Sprouts Farmers Market, and Hobby Lobby. The property location is within 1 mile to Oklahoma's largest High School with ± 3500 students and less than 1 mile to a 130,000 square foot Bass Pro Shop.

Less than 20 Minutes to Tulsa, with a 981,000+ MSA population, Broken Arrow has become the largest suburb in the Tulsa Area. Large nearby attractions include Tulsa International Airport, Tulsa Zoo, and Oklahoma Aquarium.

Slim Chicken's Location Summary | 06

Regional Map

The City of Broken Arrow has seen significant growth and its 2017 estimated population has climbed to 112,000 — making it Oklahoma's fourth largest City. Broken Arrow was also named the 9th Most Customer Friendly U.S City in 2016.

A number of new commercial developments are being built throughout the city, most notably along Oklahoma State Highway 51, which runs through the city. A Bass Pro Shops Outdoor World opened several years ago as the anchor to a development that includes hotels, restaurants, shopping, and offices. A new full-service hospital and medical office building were constructed nearby in 2010 as an anchor to another large commercial development that will include retail space and two hotels. Oklahoma's first Dick's Sporting Goods opened in late 2011. In 2007 the city created the Broken Arrow Economic Development Corporation to help oversee economic development.


Also located in Broken Arrow since 1985, FlightSafety International (FSI) designs and builds aviation crew training devices called Flight Simulators at its Simulation Systems Division. With currently over 675 employees located there, of which about half are engineers, FSI is the largest private employer in the city

In 2005, the city adopted a downtown revitalization master plan to help revive the city's historic downtown area. Numerous buildings and homes have since been renovated, many new shops and offices have moved to downtown, and new townhomes are being built. The new historical museum, farmers market, and performing arts center opened in 2008. Broken Arrow is a thriving community that is growing larger every year.



Locator Map





Slim Chicken's Demographics | 08

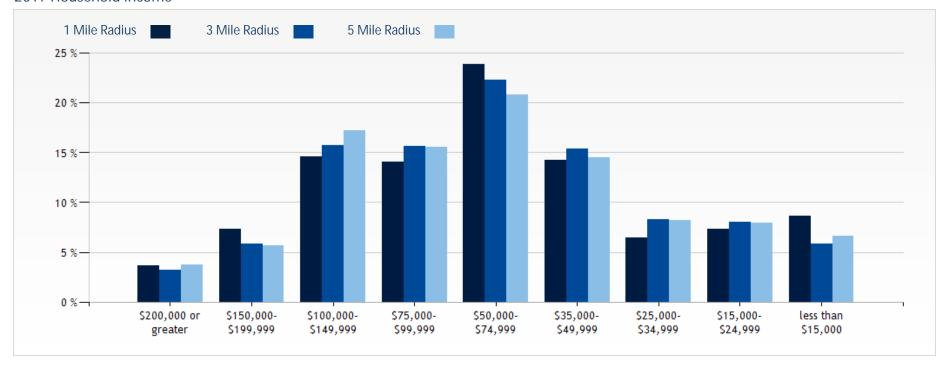
| POPULATION | 1 MILE | 3 MILE | 5 MILE |
|------------------------------------|--------|--------|---------|
| 2000 Population | 4,317 | 34,342 | 97,672 |
| 2010 Population | 6,400 | 47,161 | 120,175 |
| 2017 Population | 7,335 | 54,991 | 135,861 |
| 2022 Population | 7,986 | 60,059 | 146,580 |
| 2017 African American | 442 | 2,896 | 8,587 |
| 2017 American Indian | 431 | 3,045 | 7,108 |
| 2017 Asian | 429 | 2,510 | 7,850 |
| 2017 Hispanic | 574 | 5,184 | 17,479 |
| 2017 White | 5,374 | 41,069 | 95,301 |
| 2017 Other Race | 193 | 1,972 | 8,598 |
| 2017 Multiracial | 463 | 3,445 | 8,287 |
| 2017-2022: Population: Growth Rate | 8.60 % | 8.90 % | 7.65 % |

| 2017 HOUSEHOLD INCOME | 1 MILE | 3 MILE | 5 MILE |
|-----------------------|----------|----------|----------|
| less than \$15,000 | 228 | 1,169 | 3,289 |
| \$15,000-\$24,999 | 194 | 1,604 | 3,896 |
| \$25,000-\$34,999 | 171 | 1,666 | 4,028 |
| \$35,000-\$49,999 | 377 | 3,085 | 7,138 |
| \$50,000-\$74,999 | 631 | 4,466 | 10,274 |
| \$75,000-\$99,999 | 372 | 3,135 | 7,662 |
| \$100,000-\$149,999 | 385 | 3,156 | 8,477 |
| \$150,000-\$199,999 | 193 | 1,171 | 2,776 |
| \$200,000 or greater | 97 | 641 | 1,842 |
| Median HH Income | \$61,296 | \$61,493 | \$62,959 |
| Average HH Income | \$79,078 | \$77,719 | \$79,533 |
| | | | |

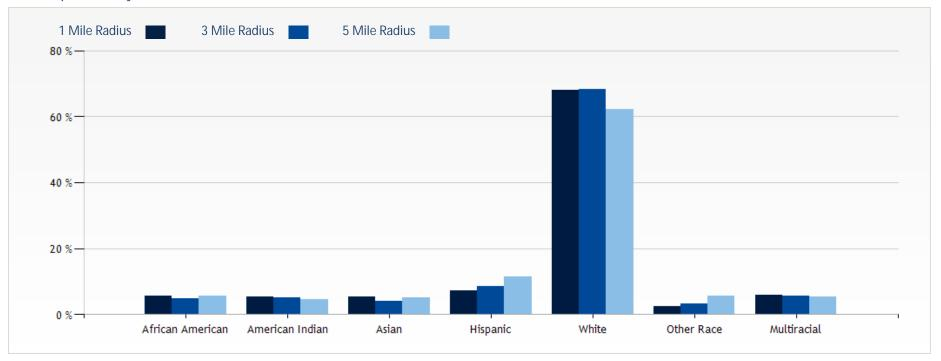
| HOUSEHOLDS | 1 MILE | 3 MILE | 5 MILE |
|------------------------------------|--------|--------|--------|
| 2000 Total Housing | 1,706 | 13,122 | 37,277 |
| 2010 Total Households | 2,342 | 17,567 | 44,409 |
| 2017 Total Households | 2,647 | 20,093 | 49,382 |
| 2022 Total Households | 2,870 | 21,822 | 53,013 |
| 2017 Average Household Size | 2.74 | 2.72 | 2.74 |
| 2000 Owner Occupied Housing | 959 | 8,818 | 24,939 |
| 2000 Renter Occupied Housing | 649 | 3,745 | 10,928 |
| 2017 Owner Occupied Housing | 1,595 | 13,483 | 33,924 |
| 2017 Renter Occupied Housing | 1,052 | 6,610 | 15,458 |
| 2017 Vacant Housing | 96 | 834 | 2,249 |
| 2017 Total Housing | 2,743 | 20,927 | 51,631 |
| 2022 Owner Occupied Housing | 1,737 | 14,637 | 36,489 |
| 2022 Renter Occupied Housing | 1,133 | 7,185 | 16,524 |
| 2022 Vacant Housing | 100 | 795 | 2,272 |
| 2022 Total Housing | 2,970 | 22,617 | 55,285 |
| 2017-2022: Households: Growth Rate | 8.15 % | 8.30 % | 7.15 % |


Slim Chicken's Demographic Charts | 09

2017 Household Income



2017 Population by Race





Steven Davis

Managing Member 480-429-4580 Lic: 101032000 steven@retail1031.com

Sean Stephenson

Associate 480-429-4580 Lic: 672380000 sean@retail1031.com



8255 East Raintree Drive Suite 100 Scottsdale, AZ 85260