

AVAILABLE: 15,985 SF

FLAGSHIP OPPORTUNITY

- 3 blocks from the Metro North and Amtrak Station.
- 9.7 million SF of office space & over 67,000 daytime employees in immediate area.
- Next door to 42,000 SF of office suites & daycare center.
- 650 Residences on-site.* *325 Units in Tower One: 325 Units in Tower Two.
- Dedicated retail parking stalls.

AREA RETAILERS: Off SAKS, Cheesecake Factory, Capital Grille, Target and many more!

A TRUE EXCLUSIVE... CALL FOR THE DETAILS!

AGENTS:

Jason Wuchiski

203.529.6943 | jw@truecre.com

Tyler Lyman

203.529.4639 | tl@truecre.com

Ryan Stranko

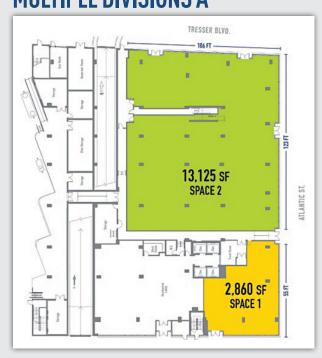
203.210.5057 | ryan@truecre.com

truecre.com

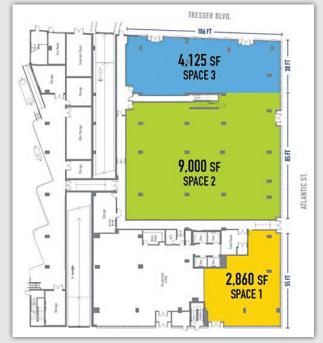


TRUE 355 ATLANTIC STREET | STAMFORD, CT

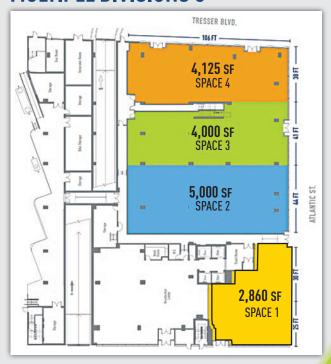
MULTIPLE DIVISIONS A



MULTIPLE DIVISIONS B



MULTIPLE DIVISIONS C





355 ATLANTIC STREET | STAMFORD, CT | MARKET DEMOGRAPHICS

MEET YOUR DOWNTOWN STAMFORD RESIDENT

AVERAGE AGE

36

Young: 84% of households in the Downtown have someone 18-34.

SMART:

94% of households have someone with a college or advanced degree.

46% have a master's degree or higher.

RESIDENTS:

46,549 People live within a one mile radius of downtown.

7,730 Apartments and Condos located in downtown.

997 Residential units under construction with another 612 proposed units in downtown.

AFFLUENT:

\$114,000 is the median income for Downtown residents

(as compared to \$70,331 in-state, \$84,233 in Fairfield County and \$79,359 in the City of Stamford).



TRUE 355 ATLANTIC STREET | STAMFORD, CT | MARKET DEMOGRAPHICS

BETWEEN 2010 AND 2018, IN A 1 MILE RADIUS, **THE POPULATION GROWTH INCREASED BY 14.17%**

