5815 & 5859 E. EXECUTIVE DR. WESTLAND, MICHIGAN

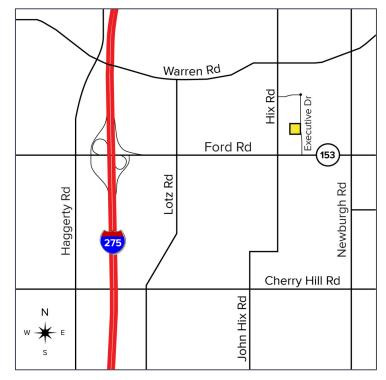


HI-TECH FOR SALE 31,627 Square Feet Available



PROPERTY FEATURES

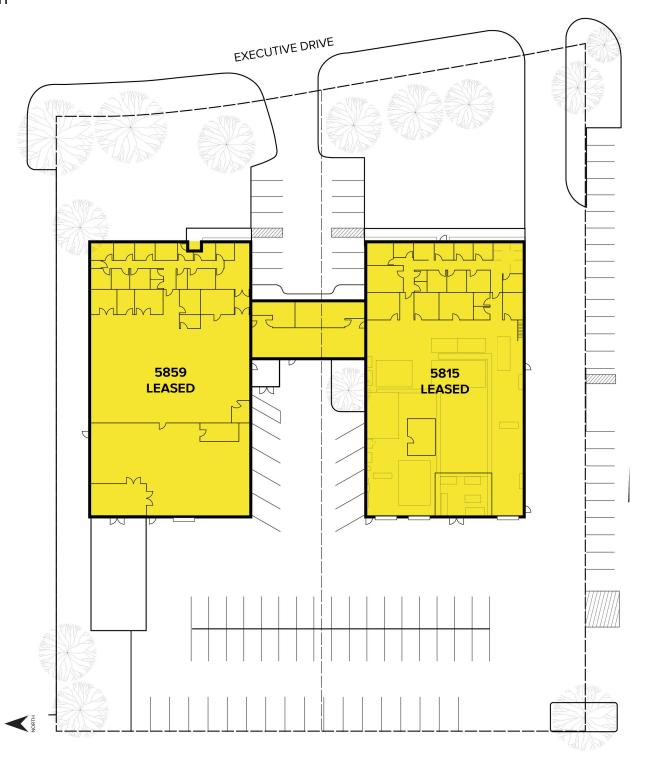
- 31,627 square feet total for sale
- 17' clear height
- (2) 12x14, 10x12 grade level doors
- The entire property is for sale to an investor
- · Previously used as a testing facility
- Heavy power, fully air-conditioned, and fire suppression system
- Sale Price: \$2,375,000



For more information, please contact:

RICK BIRDSALL (248) 799 3145 rbirdsall@signatureassociates.com SIGNATURE ASSOCIATES
One Towne Square, Suite 1200
Southfield, MI 48076
www.signatureassociates.com

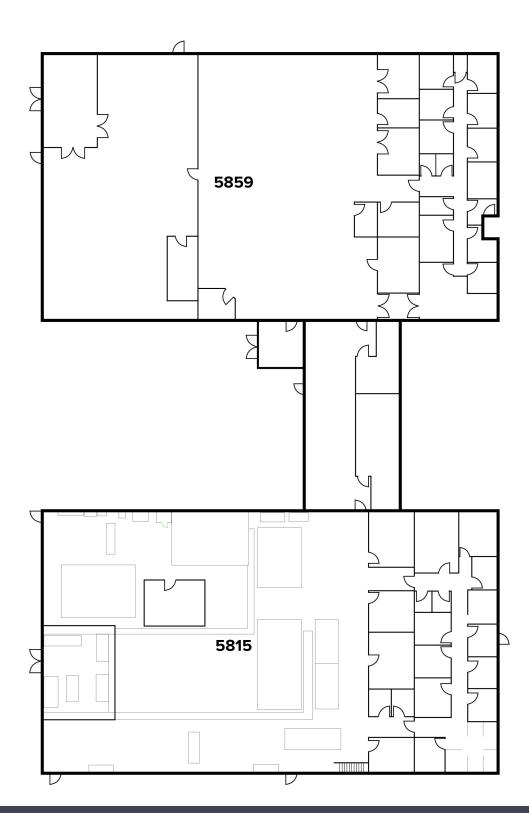
Site Plan



For more information, please contact:

RICK BIRDSALL (248) 799 3145 rbirdsall@signatureassociates.com SIGNATURE ASSOCIATES

One Towne Square, Suite 1200 Southfield, MI 48076 www.signatureassociates.com Floor Plan





For more information, please contact:

RICK BIRDSALL (248) 799 3145 rbirdsall@signatureassociates.com SIGNATURE ASSOCIATES

One Towne Square, Suite 1200 Southfield, MI 48076 www.signatureassociates.com

5815 & 5859 E Executive Drive – Westland, MI

Hi-Tech For Sale

31,627 Square Feet AVAILABLE

Aerial



For more information, please contact:

RICK BIRDSALL (248) 799 3145 rbirdsall@signatureassociates.com SIGNATURE ASSOCIATES One Towne Square, Suite 1200 Southfield, MI 48076 www.signatureassociates.com