

### Tract 3-B-2-B

Cortana Place, Baton Rouge, Louisiana 70815

#### **Property Features**

• 1.00 acre tract: \$12.00/SF

• 1.96 acre tract; \$6.00/SF

• PSF Blend; \$8.03/SF

• This parcel has high daily traffic counts of 44,600+



\$512,266 - \$1,034,985 LOT SIZE: 2.96 Acres

#### For more information:

#### Evan Scroggs, CCIM

225 297 7415 • evanscroggs@latterblum.com

NO WARRANTY OR REPRESENTATION, EXPRESS OR IMPLIED, IS MADE AS TO THE ACCURACY OF THE INFORMATION CONTAINED HEREIN, AND THE SAME IS SUBMITTED SUBJECT TO ERRORS, OMISSIONS, CHANGE OF PRICE, RENTAL OR OTHER CONDITIONS, PRIOR SALE, LEASE OR FINANCING, OR WITHDRAWAL WITHOUT NOTICE, AND OF ANY SPECIAL LISTING CONDITIONS IMPOSED BY OUR PRINCIPALS NO WARRANTIES OR REPRESENTATIONS ARE MADE AS TO THE CONDITION OF THE PROPERTY OR ANY HAZARDS CONTAINED THEREIN ARE ANY TO BE IMPLIED.

NAI Latter & Blum 1700 City Farm Drive, Baton Rouge, LA 70806 225 295 0800 latterblum.com

### Land



#### **Property Summary**

**Sale Price:** \$1,034,985

Lot Size: 2.96 Acres

Blended Price/SF: \$8.03

Zoning: C-2

Market: Baton Rouge MSA

Sub Market: Cortana Mall

Subdivison

Cross Streets: Florida Blvd & Airline

Hwy

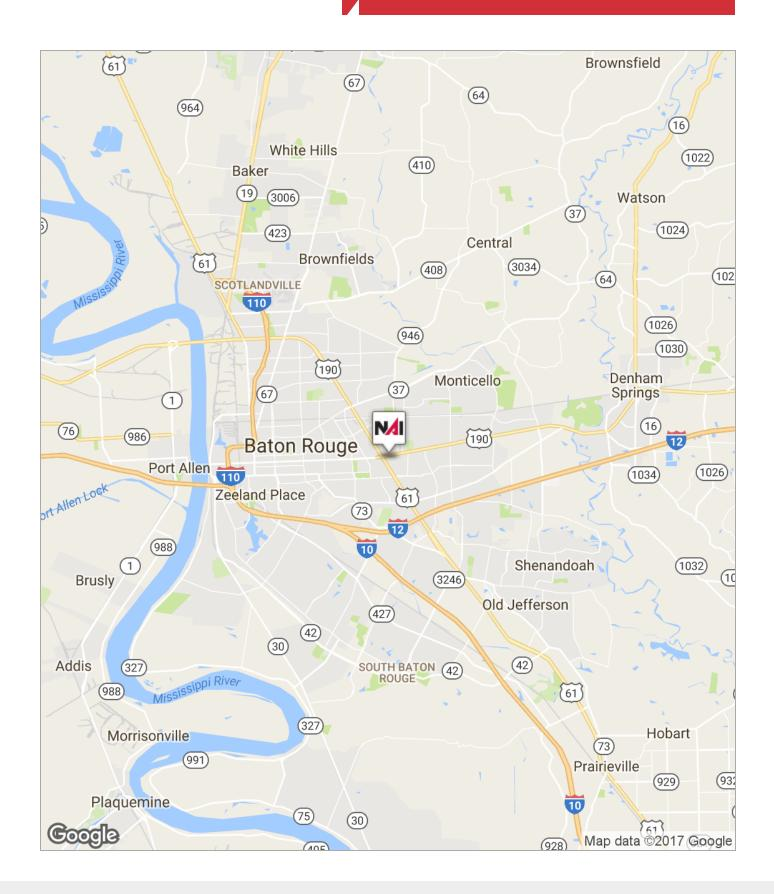
#### **Property Overview**

The N. Florida Service Rd frontage lends itself to a quick service restaurant on a parcel that could be subdivided and site planned similar to Raising Cane's Chicken Fingers. The remaining tract just north of Raising Cane's along Centerway Blvd. would be approx. 1.75 - 2.00 acres. This tract would be best suited for strip retail, business park or flex spaces development.

Demographics	1 Mile	3 Miles	5 Miles
Total Households:	2,663	29,910	81,971
Total Population:	6,698	72,934	204,541
Average HH Income:	\$62,511	\$58,717	\$60,814

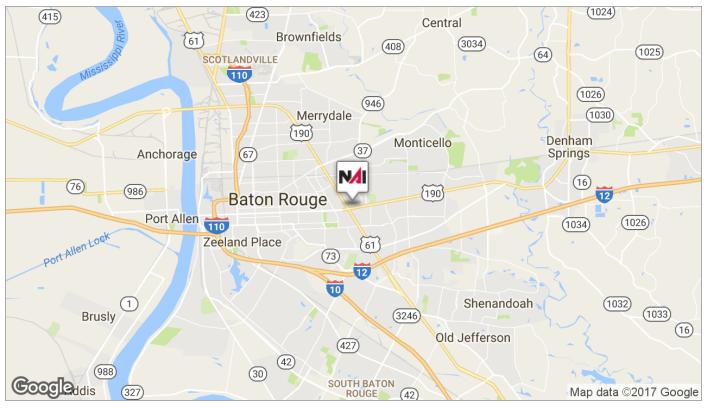


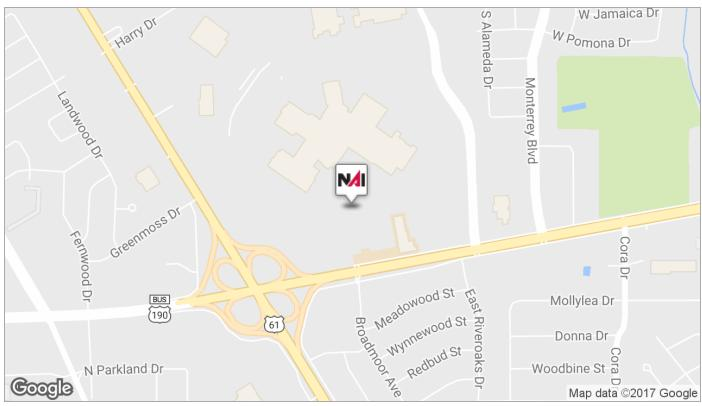
# For Sale Land





# For Sale Land








#### For Sale

## Land







195,392 **POPULATION** 



2.48 **AVERAGE** HOUSEHOLD SIZE



33.9 MEDIAN AGE



\$375,644 **AVERAGE NET WORTH** 



\$61,484 **AVERAGE** HOUSEHOLD **INCOME** 



\$41,207 **MEDIAN** HOUSEHOLD **INCOME** 



\$2,708 **AVERAGE SPENT** ON MORTGAGE



\$649 MEDIAN CONTRACT RENT



DEMOGRAPHICS



\$194,314

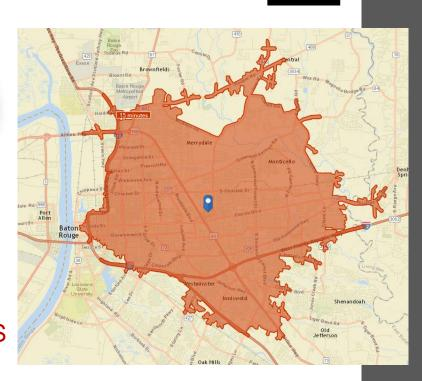
**AVERAGE HOME** 

**VALUE** 

12,326 **TOTAL BUSINESSES** 



150,316 TOTAL **EMPLOYMENT** 



#### PROPERTY DRIVE TIMES