

Medallion Professional Suites

2604 Cypress Ridge Blvd, Wesley Chapel, FL 33544





Mark Carlson
Tailwind Commercial Brokers, LLC
2654 Cypress Ridge Blvd,Suite 101, Wesley Chapel, FL 33544
mark@tailwindfl.com
(813) 494-5127
License: BK3101656



Front Elevation Medallion Suites

Medallion Professional Suites

\$1.71 - \$5.24 /SF/Month

These Professional Suites are a new offering in highly sought Medallion Corporate park. Professionally managed with amenities important to a variety of professionals that value prime location, professional look, clean and quiet environment. Includes electric and internet and common conference room. 24 x 7 access to your office.

Total Space Available:	N/A
Rental Rate:	\$1.71 - \$5.24 /SF/Month
Min. Divisible:	105 SF
Max. Contiguous:	1,970 SF
Property Type:	Office
Dranarty Cula type	Executive Suite
Property Sub-type:	Executive Suite
Building Size:	5,672 SF
. 3	
Building Size:	5,672 SF





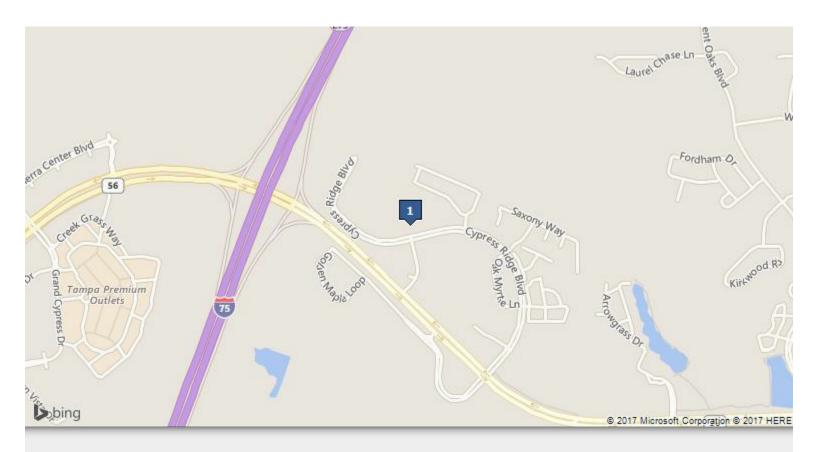
	Space 102 1				
	Space 102-1				
	Space Available	200 SF	Large 14 x 14 plus office. May be combined with neighboring office for more space.		
	Rental Rate	\$750 /Month	neighboning office for more space.		
1	Space / Lot Type	Executive Suite			
	Max. Contiguous	410 SF			
	Lease Type	Full Service			
	Date Available	Oct 2017			
	Lease Term	12 Months			
	Space 102-4				
2	Space Available	160 SF	10 x 16 office with 2 windows for lots of daylight.		
	Rental Rate	\$600 /Month	, -		
	Space / Lot Type	Executive Suite			
	Lease Type	Full Service			
	Date Available	Oct 2017			
	Lease Term	12 Months			
	Space 102-5				
	Opace 102-3				
	Space Available	105 SF	Interior office approx 8 x 13		
	Rental Rate	\$550 /Month			
3	Space / Lot Type	Executive Suite			
	Max. Contiguous	210 SF			
	Lease Type	Full Service			
	Date Available	Oct 2017			
	Lease Term	12 Months			
	Space 102-6				
		105 SF	Interior office approx 8 x 13		
	Space 102-6 Space Available Rental Rate	105 SF \$550 /Month	Interior office approx 8 x 13		
A	Space Available	105 SF \$550 /Month Executive Suite	Interior office approx 8 x 13		
4	Space Available Rental Rate	\$550 /Month	Interior office approx 8 x 13		
4	Space Available Rental Rate Space / Lot Type	\$550 /Month Executive Suite	Interior office approx 8 x 13		
4	Space Available Rental Rate Space / Lot Type Max. Contiguous	\$550 /Month Executive Suite 210 SF	Interior office approx 8 x 13		

Space 102-7

Space Available	1,400 SF
Rental Rate	\$2,400 /Month
Space / Lot Type	Executive Suite
Max. Contiguous	1,970 SF
Lease Type	Full Service
Date Available	Oct 2017
Lease Term	12 Months

This Junior Suite has 3 private offices, large open area, rear door and access to common bath/break and conference room.


5

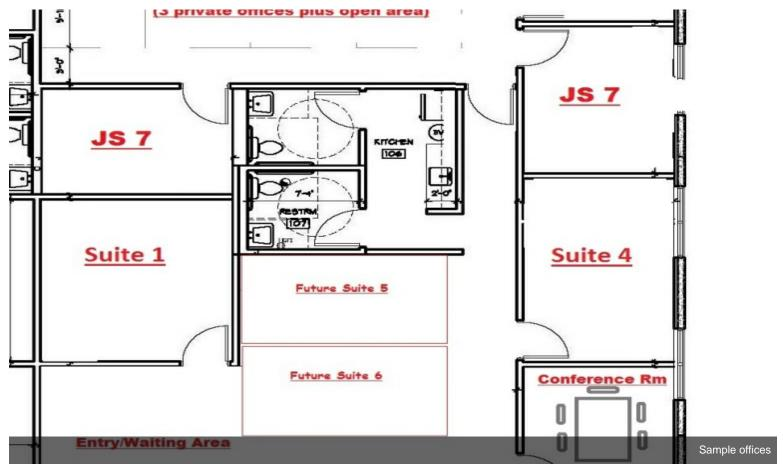


2604 Cypress Ridge Blvd, Wesley Chapel, FL 33544

Strategically located at the entry point to the Seven Oaks/Wiregrass areas of Wesley Chapel. Close to the I-75 and SR 56 interchange. Building is at front of the park with ample parking.

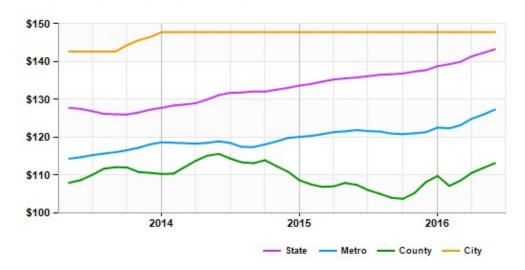
Property Photos





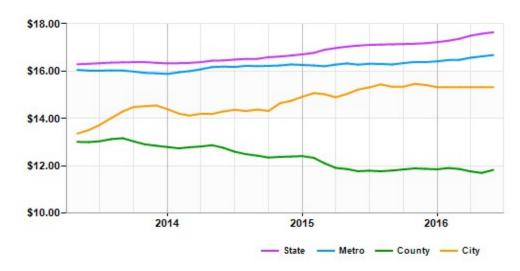
Market Trends

Asking Prices Office for Sale Wesley Chapel, FL (\$/SF)



	Jun 16	vs. 3 mo. prior	Y-O-Y
State	\$143	+2.4%	+5.5%
Metro	\$127	+3.4%	+4.5%
County	\$113	+4.3%	+5.4%
City	\$148	0.0%	0.0%

Asking Rent Office for Lease Wesley Chapel, FL (\$/SF/Year)



	Jun 16	vs. 3 mo. prior	Y-O-Y
State	\$17.63	+1.6%	+3.3%
Metro	\$16.67	+1.2%	+2.5%
County	\$11.82	-0.3%	+0.5%
City	\$15.32	0.0%	+0.7%