

PRIME COMMERCIAL CORNER IN THE HEART OF THE BEACH CITIES AVAILABLE FOR LEASE



#### SITE OVERVIEW

## building details

Building Size


±18,000 SF

**Land Size** ±70,245 SF


**Asking Rent** \$75,000/mo NNN

### property highlights

- Located at Anita St and PCH in the heart of the Beach Cities
- Main retail thoroughfare
- Traffic counts in excess of 72,000 CPD
- Blocks from the ocean
- Prime automotive, retail or office opportunity



## THE PROPERTY



### SITE MAP



# SITE PLAN








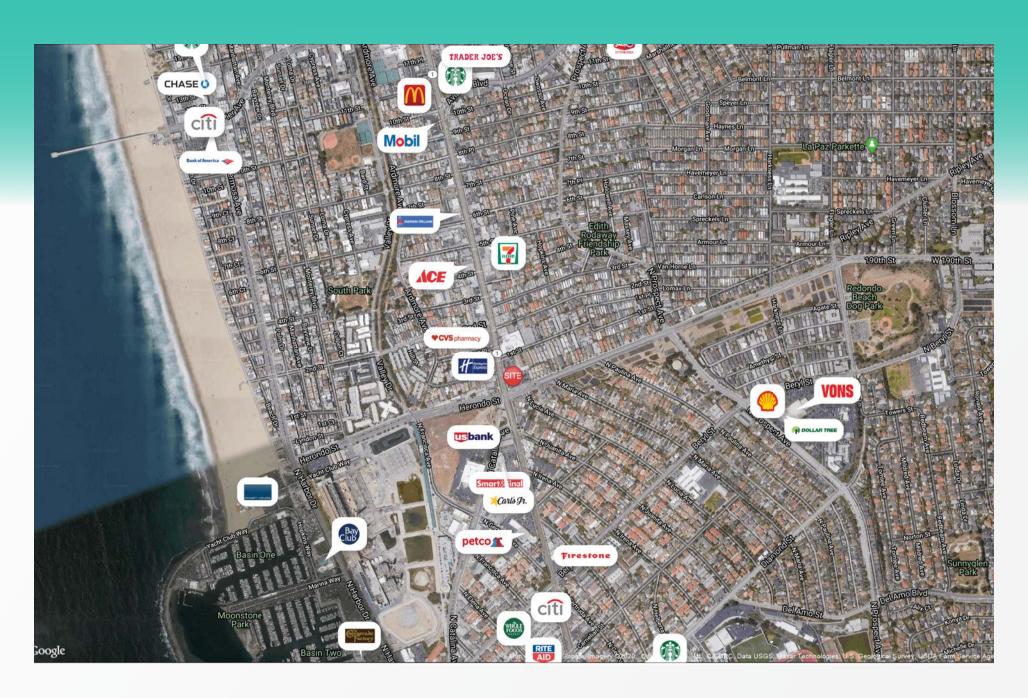


#### LOCATION

900 Pacific Coast Highway is located in the HEART OF THE SOUTH BAY BEACH CITIES and is situated in a main retail thoroughfare on amenity rich Pacific Coast Highway



## **RETAILER MAP**



# DEMOGRAPHICS (2019)

	1 mile	3 miles	5 miles
POPULATION			
Estimated Population (2019)	29,501	178,326	397,616
Projected Population (2024)	29,196	176,259	393,289
Census Population (2010)	29,488	177,390	394,013
Census Population (2000)	27,964	169,944	378,750
Projected Annual Growth (2019-2024)	-0.2%	-0.2%	-0.2%
Historical Annual Growth (2000-2010)	0.5%	0.4%	0.4%
HOUSEHOLDS			
Estimated Households (2019)	14,023	76,032	158,378
Projected Households (2024)	14,363	77,855	162,197
Census Households (2010)	13,490	72,771	151,100
Census Households (2000)	13,422	72,184	149,499
Projected Annual Growth (2019-2024)	0.5%	0.5%	0.5%
Historical Annual Change (2000-2019)	0.2%	0.3%	0.3%
AVERAGE HOUSEHOLD INCOME			
Estimated Average Household Income	\$172,851	\$158,671	\$134,568
Estimated Median Household Income	\$125,109	\$111,055	\$98,161
Estimated Per Capita Income	\$82,217	\$67,710	\$53,660

	1 mile	3 miles	5 miles
DAYTIME DEMOGRAPHICS (2019)			
Estimated Total Businesses	2,114	11,227	25,401
Estimated Total Employees	12,672	80,628	225,584
AGE (2019)			
Median Age	38.1	39.3	38.7
LABOR FORCE (2019)			
Labor Population Age 16 Years or Over	24,996	147,414	325,174
Unemployment Rate	1.8%	1.9%	2.2%




for more information:

MIKE GRANNIS Lic. 01393628 +1 310.379.2228 ext 2 mike@highlandpartnerscorp.com

HIGHLAND PARTNERS CORP

BOB HEALEY Lic. 01021735 +1 310.363.4970 bob.healey@cbre.com

**CBRE** 



© 2020 CBRE, Inc. The information contained in this document has been obtained from sources believed reliable. While CBRE, Inc. does not doubt its accuracy, CBRE, Inc. has not verified it and makes no guarantee, warranty or representation about it. It is your responsibility to independently confirm its accuracy and completeness. Any projections, opinions, assumptions or estimates used are for example only and do not represent the current or future performance of the property. The value of this transaction to you depends on tax and other factors which should be evaluated by your tax, financial and legal advisors. You and your advisors should conduct a careful, independent investigation of the property to determine to your satisfaction the suitability of the property for your needs. CBRE and the CBRE logo are service marks of CBRE, Inc. and/or its affiliated or related companies in the United States and other countries. All other marks displayed on this document are the property of their respective owners. Photos herein are the property of their respective owners and use of these images without the express written consent of the owner is prohibited.