Beltvay BUSINESS PARK

Five Buildings Totaling 497,120 SF Available for Build-to-Suit

Front Load, Rear Load and Cross Dock Options Available Located at Beltway 8 and Almeda Road



Robert L. Alinger, CCIM, LEED AP, SIOR Principal & Director +1 713 830 2167 robert.alinger@colliers.com

Colliers 1233 W Loop South | Suite 900 Houston, TX 77027 P: +1 713 222 2111

Colliers



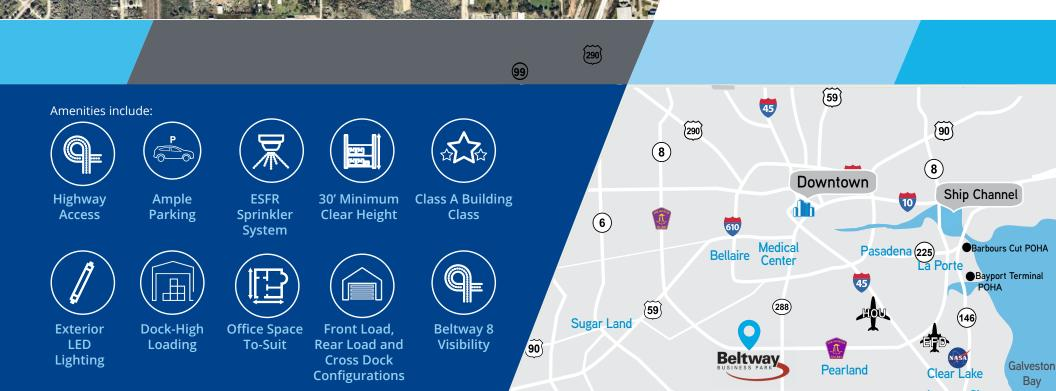
loeckner met

BELTWA

8

HUNT

Immediate access to one of Houston's arterial highways on Beltway 8 (Sam Houston Tollway) in close proximity to SH288.



BELTWAY8

STONE SYSTEMS

Available

±13.66 Acres

Shermco industr

KLINGER

Thermoseal*

Available ±23.84 Acres

ONE STAF

Site

HOUSTON HUMANE SOCIETY

FUTURE CAMPUS





The Area

The location offers great connectivity along Beltway 8 and newly expanded 288 highway. Beltway 8 will include (8) new direct connector/ramp bridges. Between the addition of toll lanes and the improved functionality of interchanges, traveling on SH 288 will be more direct and more accessible than ever before. Beltway Business Park is also located in Harris County, outside the City of Houston.

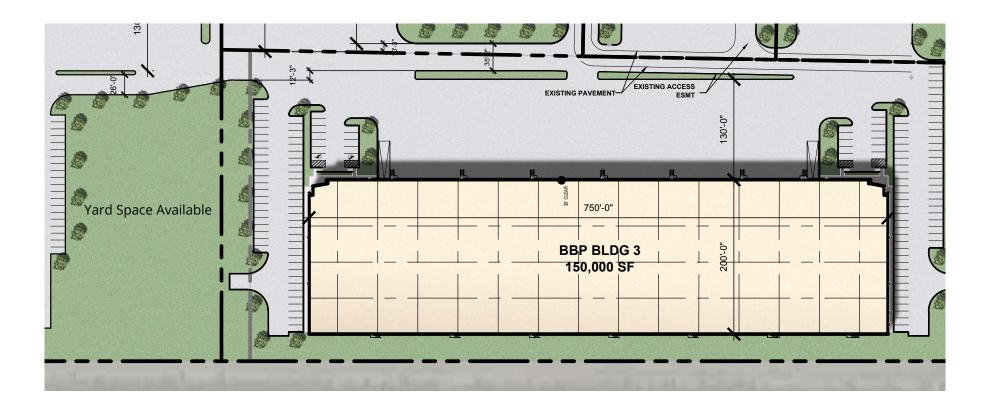
The Business Park

Beltway Business Park offers Class "A" space suitable for a variety of uses within a Deed Restricted Park. Amenities include build-to suit office space, off-site detention and City water provided. The project offers Beltway visibility and is also near the Tom Bass Regional Park, an all around recreation destination for all ages and abilities on 115 acres.

The Space

The project offers institutional grade tilt-wall buildings with high efficiency TPO roofs. Ample clear height, LED lighting, ESFR sprinkler systems, and Build-to-Suit office space are standard accommodations within the park. The Beltway frontage and/or visibility creates valuable signage opportunities for our tenants.

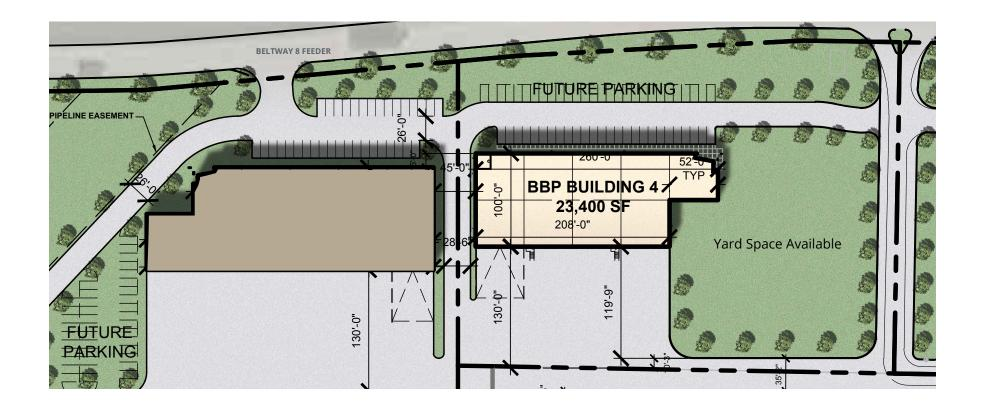




Name	Building 3	
Address	S. Sam Houston Pkwy W. Houston, TX 77047	
Building Size	150,000 SF Total	
Available	150,000 SF	
Divisible to	75,000 SF	
Office	Build to Suit	
Configuration	Front Load	
Clear Height	32'	

ESFR Sprinkler System	
Dock-High	
Oversized Drive-In Ramps	
Minimum 52' on Interior Bays	
LED Exterior Lighting	
Outside of 500-year	
Beltway 8	
Direct access to Beltway 8 Frontage Road	

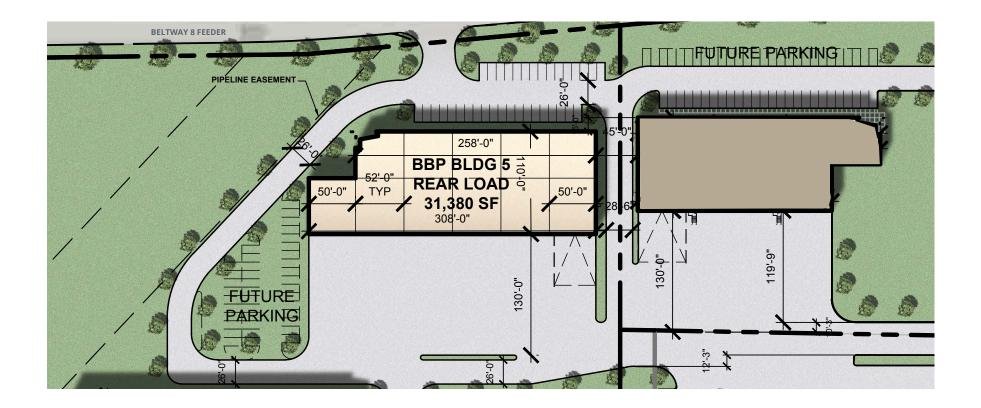




Name	Building 4	
Address	S. Sam Houston Pkwy W. Houston, TX 77047	
Building Size	23,400 SF Total	
Available	23,400 SF	
Divisible to	Not Divisible	
Office	Build-to-suit	
Configuration	Rear Load	
Clear Height	30′	

	Sprinklers	ESFR Sprinkler System	
	Loading	Dock-High; Grade Level	
-	Ramps	Oversized Drive-In Ramps	
	Column Spacing	Minimum 52' on Interior Bays	
	Lighting	LED Exterior Lighting	
	Flood Plain	Outside of 500-year	
	Visibility	Beltway 8	
	Access	Direct access to Beltway 8 Frontage Road	

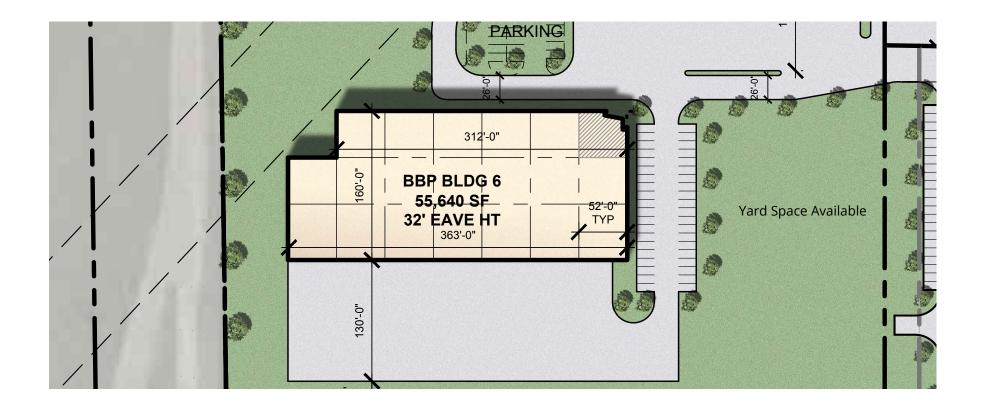




Name	Building 5	
Address	S. Sam Houston Pkwy W. Houston, TX 77047	
Building Size	31,380 SF Total	
Available	31,380 SF	
Divisible to	Not Divisible	
Office	Build-to-suit	
Configuration	Rear Load	
Clear Height	30′	

	Sprinklers	ESFR Sprinkler System	
	Loading	Dock-High; Grade Level	
	Ramps	Oversized Drive-In Ramps	
	Column Spacing	Minimum 52' on Interior Bays	
	Lighting	LED Exterior Lighting	
	Flood Plain	Outside of 500-year	
	Visibility	Beltway 8	
	Access	Direct access to Beltway 8 Frontage Road	

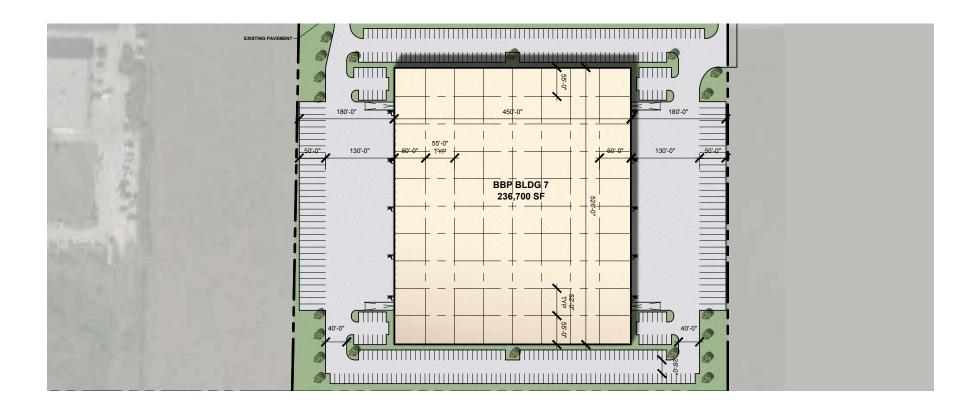




Name	Building 6	
Address	S. Sam Houston Pkwy W. Houston, TX 77047	
Building Size	55,640 SF Total	
Available	55,640 SF	
Divisible to	Not Divisible	
Office	Build-to-suit	
Configuration	Rear Load	
Clear Height	32'	

	Sprinklers	ESFR Sprinkler System	
	Loading	Dock-High; Grade Level	
	Ramps	Oversized Drive-In Ramps	
	Column Spacing	Minimum 52' on Interior Bays	
	Lighting	LED Exterior Lighting	
	Flood Plain	Outside of 500-year	
	Visibility	Beltway 8	
	Access	Direct access to Beltway 8 Frontage Road	





Name	Building 7	Sprinklers	ESFR Sprinkler System
Address	S. Sam Houston Pkwy W. Houston, TX 77047	Loading	Dock-High
	· · · · · · · · · · · · · · · · · · ·	- Ramps	Oversized Drive-In Ramps
Building Size	236,700 SF Total	- Column Spacing	Minimum 52' on Interior Bays
Available	236,700 SF		
Divisible to	59,175 SF	Lighting	LED Exterior Lighting
Office	Build-to-suit	Flood Plain	Outside of 500-year
		- Visibility	Beltway 8
Configuration	Cross Dock	Access	Direct access to Beltway 8 Frontage Road
Clear Height	36'		

Robert L. Alinger, CCIM, LEED AP, SIOR Principal & Director +1 713 830 2167 robert.alinger@colliers.com



This document has been prepared by Colliers International for advertising and general information only. Colliers International makes no guarantees, representations or warranties of any kind, expressed or implied, regarding the information including, but not limited to, warranties of content, accuracy and reliability. Any interested party should undertake their own inquiries as to the accuracy of the information. Colliers International excludes unequivocally all inferred or implied terms, conditions and warranties arising out of this document and excludes all liability for loss and damages arising there from. This publication is the copyrighted property of Colliers International and/or its licensor(s). ©2021. All rights reserved.