4,177 SF

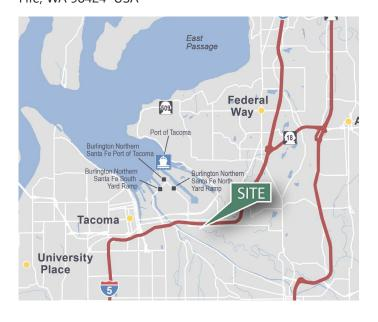
Industrial Space For Lease





Prologis Park Trans-Pacific

3202 20th Street E Building 9 Fife, WA 98424 USA



LOCATION

- Immediate access to Interstate 5
- Three miles to the Port of Tacoma main gate
- No City of Fife B&O taxes
- Union Pacific Rail service

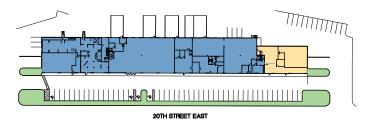
FACILITY

- Total building size: 30,142 SF
- Suite 3202:
 - ▶ 4,177 SF shell
 - ▶ 2,398 SF office
 - ► Drive-in door: 1
 - ► Dock-high door: 1
- Available December 1, 2019

4,177 SF

Industrial Space For Lease





BUILDING 9, SUITE 3202 OVERALL PLAN

DOCK POSITION

DRIVE-IN DOOR

RAIL DOOR

LEASED AREA

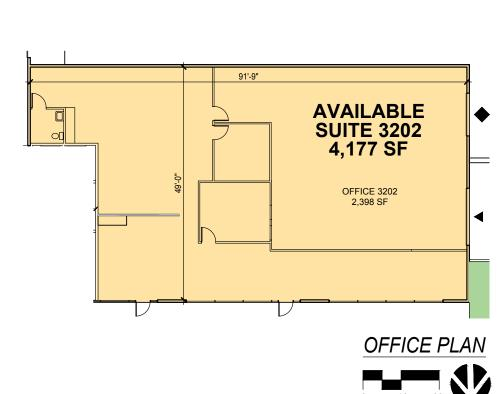
AVAILABLE AREA

LAND

OVERSIZED DOCK POSITION

DOCK POSITION W/ LEVELER

LEGEND:



CBRE

Monte Decker

CBRE, Inc. monte.decker@cbre.com ph +1 253 596 0041 1201 Pacific Avenue Suite 1502 Tacoma, WA 98402 USA

Mark Roddy

mroddy@prologis.com ph +1 206 414 7617 12720 Gateway Drive Suite 110 Tukwila, WA 98168 USA

No warranty or representation, expressed or implied, is made as to the accuracy of the information contained herein, and same is submitted subject to error and omissions.

www.prologis.com www.cbre.us

© 2018 CBRE, Inc. All rights reserved. This information has been obtained from sources believed reliable, but has not been verified for accuracy or completeness. You should conduct a careful, independent investigation of the property and verify all information. Any reliance on this information is solely at your own risk. CBRE and the CBRE logo are service marks of CBRE, Inc. All other marks displayed on this document are the property of their respective owners. Photos herein are the property of their respective owners. Use of these images without the express written consent of the owner is prohibited. RB 07.18.19