The Highline Building

VIEVAL THE ATTEL

HI & I FASHION

Newmark Grubb Knight Frank Retail

www.ngkf.com/retail



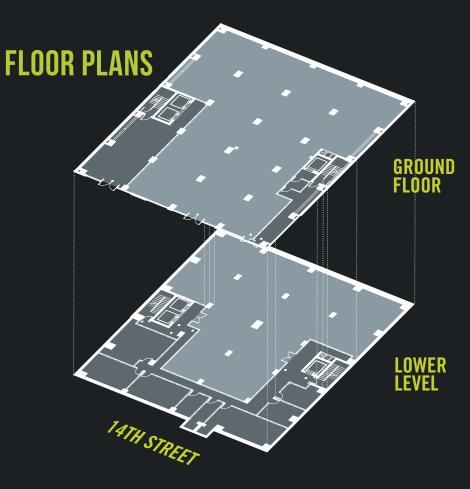



• 75 FEET OF FRONTAGE •······

HIGHLIGHTS:

- 7,636 SQUARE FEET ON THE GROUND FLOOR
- 4,308 SQUARE FEET IN THE LOWER LEVEL
- LOCATED AT THE BASE OF THE HIGHLINE
- UNLIMITED SIGNAGE AND BRANDING
- 23 FOOT CEILINGS THROUGHOUT THE SPACE
- GENEROUS COLUMN SPACING

• 75 FEET OF FRONTAGE ON WEST 14TH STREET








LOCATED ONE BUILDING OUTSIDE OF THE HISTORIC DISTRICT, 450 WEST 14TH STREET IS NOT LIMITED BY THE SAME RESTRICTIONS THAT GOVERN THE REST OF THE AREA. FLY YOUR FLAG ABOVE YOUR STORE AND BRAND THE TOP OF THE BUILDING FOR MAXIMUM EXPOSURE AND VISIBILITY FROM 9TH AVENUE.

VIEW OF SIGNAGE FROM



WASHINGTON ST AND 14TH ST



9TH AVE AND 14TH ST



EXCLUSIVE AGENTS:

MATTHEW S. KRELL SENIOR MANAGING DIRECTOR 212.372.2254 MKRELL@NGKF.COM

THOMAS M. CITRON EXECUTIVE MANAGING DIRECTOR 212.372.2461 TCITRON@NGKF.COM

GINA DINAPOLI ASSOCIATE 212.850.5463 GDINAPOLI@NGKF.COM

NOAH BIRNBAUM ASSOCIATE 212.372.2483 NBIRNBAUM@NGKF.COM

ETHAN BERENZWEIG ASSOCIATE 212.372.0739 EBERENZWEIG@NGKF.COM

NEIGHBORHOOD

6.3 MILLION VISIT THE HIGHLINE ANNUALLY • OVER 5 MILLION SQUARE FEET OF OFFICE SPACE • 1,742 HOTEL ROOMS • 11.2 MILLION RIDERSHIP AT THE 14TH STREET A C E L SUBWAY STATION • 1,600 PEDESTRIANS PER HOUR IN GANSEVOORT PLAZA • 10.5 MILLION VISIT THE CHELSEA MARKET ANNUALLY • 2.6 MILLION ESTIMATED SQUARE FEET OF NEW DEVELOPMENT



NEIGHBORING TENANTS





www.ngkf.com/retail

