

550 Pharr Road, STE 200 Atlanta, GA 30305

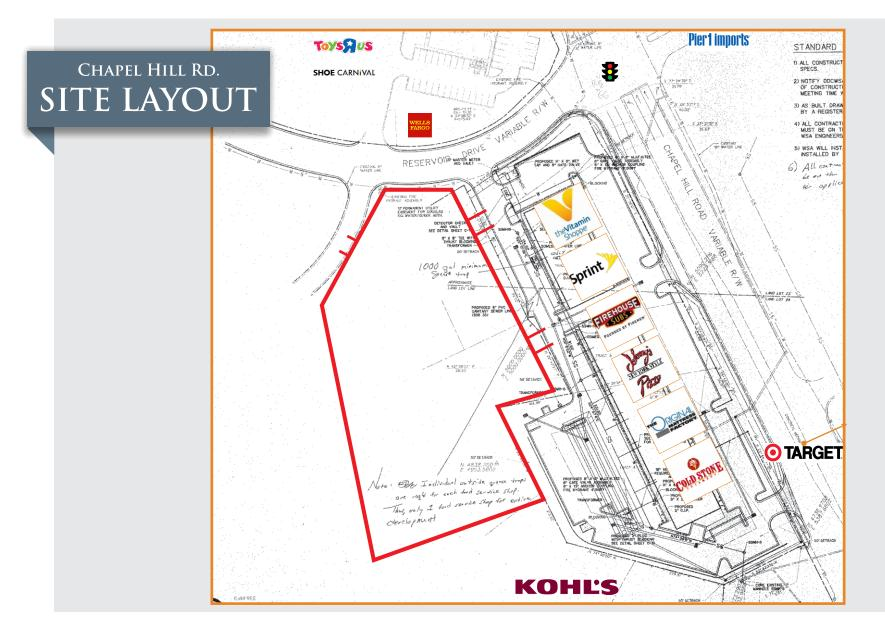
WWW.EDENROCKRE.COM



Brandon Ashkouti 404.512.9653 brandon@edenrockre.com GARRET LABLANC 404.904.3880 GARRET@EDENROCKRE.COM




WWW.EDENROCKRE.COM



Brandon Ashkouti 404.512.9653 brandon@edenrockre.com GARRET LABLANC 404.904.3880 GARRET@EDENROCKRE.COM





The City of Douglasville is *20 miles from downtown Atlanta*. Douglasville has numerous restaurants, hotels and shopping for convenience. Douglasville is the *retail hub of the West Atlanta MSA*.

ABOUT

Douglasville is a unique blend of *small-town charm coupled with metropolitan amenities*. We offer the ideal environment for *startups* and *small businesses*, providing high tech centers and fortune 500 companies the infrastructure for growth.

ECONMY

- Douglasville has one of the lowest municipal property tax rates in Metro Atlanta.
- There is no local income tax in Douglasville, only state income tax.
- Douglasville will provide *substantial property tax relief* and provides tax exempt bond financing for qualified new and expanding businesses.
- Manufacturing employment in Douglasville and Douglas County is 10.1%, which is a higher percentage than the Metro Atlanta Area rate of 7.9%.
- Douglas County has been designated one of twenty "*Entrepreneur Friendly*" communities by the Georgia Department of Economic Development.
- Job growth of 1.76% and future job growth over the next ten years is *predicted to be* 35.90%.





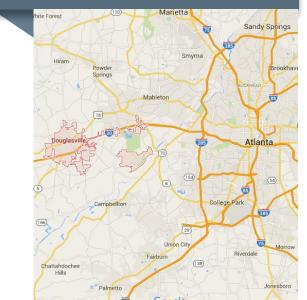
Brandon Ashkouti 404.512.9653 brandon@edenrockre.com Garret LaBlanc 404.904.3880 garret@edenrockre.com



550 Pharr Road, STE 200 Atlanta, GA 30305

WWW.EDENROCKRE.COM

DOUGLASVILLE DEMOGRAPHICS



Population	1 mile	3 mile	5 mile
2015 Male Population	994	21,159	45,454
2015 Female Population	1,085	23,460	49,540
% 2015 Male Population	47.81%	47.42%	47.85%
% 2015 Female Population	52.19%	52.58%	52.15%
2015 Total Population: Adult	1,572	33,018	69,484
2015 Total Daytime Population	5,848	50,691	87,405
2015 Total Employees	4,673	24,674	31,654
Population by Race			
2015 White alone	1,012	20,355	44,641
2015 Black or African American alone	914	20,370	42,123
2015 American Indian and Alaska Native alone	n/a	137	308
2015 Asian alone	54	862	1,499
2015 Native Hawaiian and OPI alone	1	43	107
2015 Some Other Race alone	28	1,495	3,538
2015 Two or More Races alone	70	1,357	2,778
2015 Hispanic	150	3,426	8,273
2015 Not Hispanic	1,929	41,193	86,721

Income	1 mile	3 mile	5 mile
2015 Household Income: Median	\$56,158	\$52,179	\$52,770
2015 Household Income: Average	\$75,684	\$68,216	\$68,038
2015 Per Capita Income	\$25,155	\$23,894	\$22,823