// FOR LEASE



PROPERTY DESCRIPTION

Introducing a prime leasing opportunity at 34 East Wellesley Ave in Spokane, WA 99207. This centrally located property offers a total of 4,186 square feet of flexible commercial space. Currently there is a 1,200 square feet unit and a 2,986 square feet unit, perfect for a wide range of businesses looking for a new home. Situated in a bustling area, this property boasts key features and amenities that cater to the needs of modern businesses. With its convenient location, ample space, and potential for customization, this property presents an exceptional opportunity for businesses seeking a dynamic and vibrant workspace in Spokane. Don't miss out on the chance to make this property your next business destination! Contact us today to schedule a tour.

PROPERTY HIGHLIGHTS

- Located across the street from Northtown Mall and just east of the Division & Wellesley signalized intersection
- Drive-Thru Opportunity
- NNN Lease
- Division St VPD : 42,072
- Wellesley Ave VPD: 18,090
- 4,186 SF Available


SPACES	LEASE RA	TE SPA	CE SIZE
34 E Wellesley	\$15.00 SF/y	r 1,20	0 SF
36 E Wellesley	\$15.00 SF/y	r 2,98	6 SF
DEMOGRAPHICS	1 MIL	E 3 MILES	5 MILES
Total Households	8,065	49,399	82,655
Total Population	19,816	124,411	203,357
Average HH Income	\$68,93	7 \$74,920	\$83,096


// PRESENTED BY:



34-36 E Wellesley // Spokane, WA 99207

// ADDITIONAL PHOTOS





// PRESENTED BY:



// DRIVE-THRU





// PRESENTED BY:



// RETAILER MAP

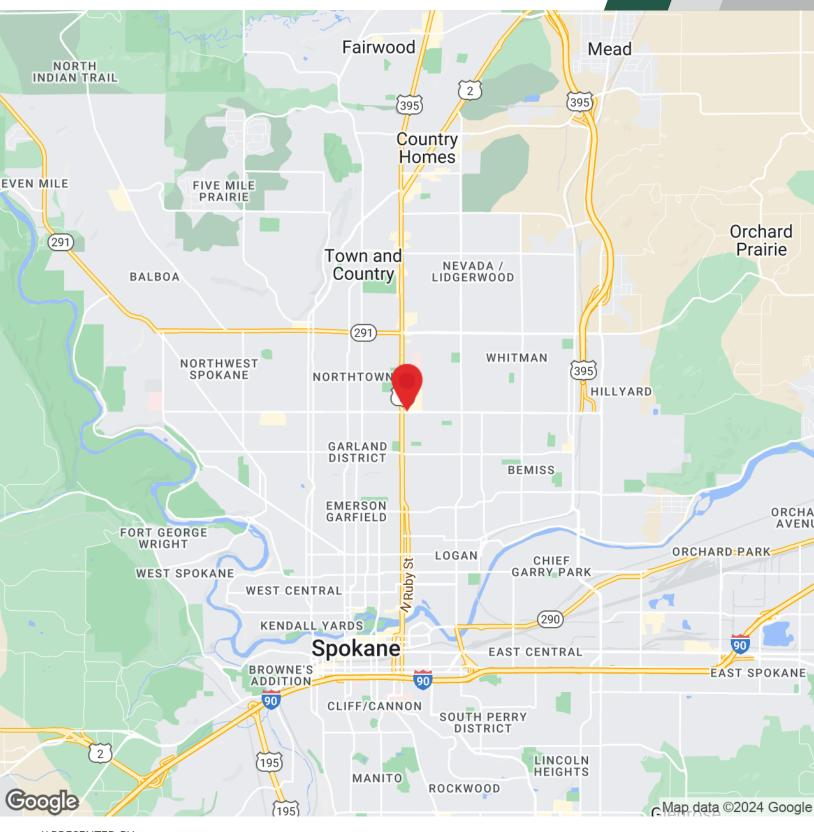


// PRESENTED BY:



34-36 E Wellesley // Spokane, WA 99207

// LOCATION MAP



// PRESENTED BY:

