

### **Laguna Pointe** Elk Grove

9245 Laguna Springs Drive | Elk Grove, CA

#### **Description**

Laguna Pointe is Elk Grove's premier mixed-use project. In addition to the Class A office building, the Project has numerous amenities within walking distance such as Hilton Garden Inn, BJ's Restaurant, East West Cafe, West Coast Sourdough and Five Guys Burgers.



For further information please contact us at (916) 381-8113 or jacksonprop.com

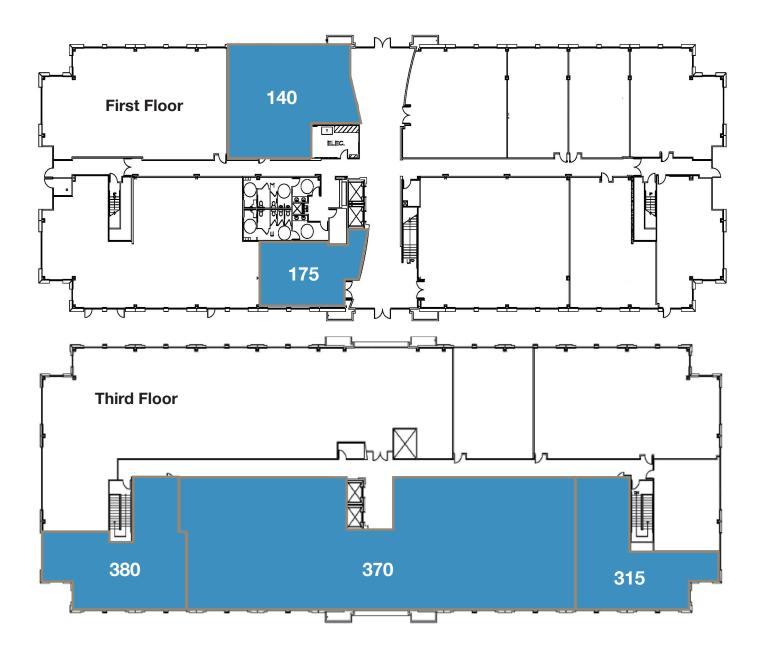
Broker participation is invited.

The information herein is provided from reliable sources; however, Jackson Properties, Inc. assumes no liability for accuracy. The individual broker or user should confirm the physical information for themselves. Prices subject to change without notice.

#### **Property Features**

±1,128 SF - ±7,280 SF

- Elk Grove's Premiere Office Location
- Excellent Freeway Visible Signage
- Great Ingress and Egress
- Pedestrian Friendly Development
- Adjacent to all Services
- Fantastic Mix of Tenants
- Additional 72,000 SF and 50,000 SF Buildings Planned



# 9245 Laguna Springs Drive Elk Grove, CA

Available Units	Total SF	<b>Monthly Rental Rate</b>
9245 Laguna Springs Drive, Suite 175*	±1,128 SF	\$2.75/SF FS
9245 Laguna Springs Drive, Suite 315*	±1,941 SF	\$2.60/SF FS
9245 Laguna Springs Drive, Suite 140	±2,063 SF	\$2.75/SF FS
9245 Laguna Springs Drive, Suite 380	±2,100 SF	\$2.70/SF FS
9245 Laguna Springs Drive, Suite 370*	±7,280 SF	\$2.60/SF FS



For further information please contact us at (916) 381-8113 or jacksonprop.com

Broker participation is invited.

The information herein is provided from reliable sources; however, Jackson Properties, Inc. assumes no liability for accuracy. The individual broker or user should confirm the physical information for themselves. Prices subject to change without notice. Disclaimer for 3-5 lease rate.



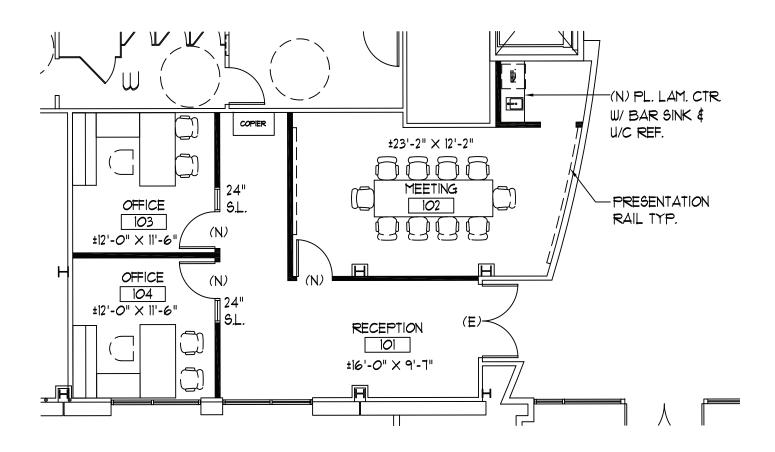
# **Laguna Pointe**Elk Grove

9245 Laguna Springs Drive | Elk Grove, CA



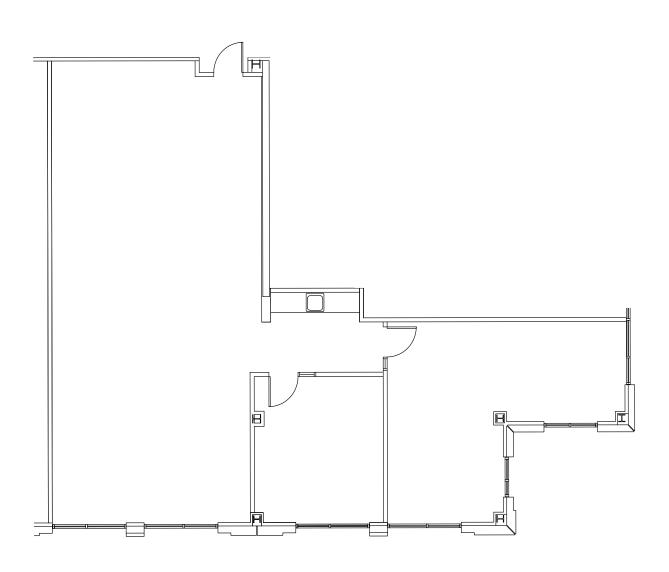


Suite 175 ±1,128 Office SF



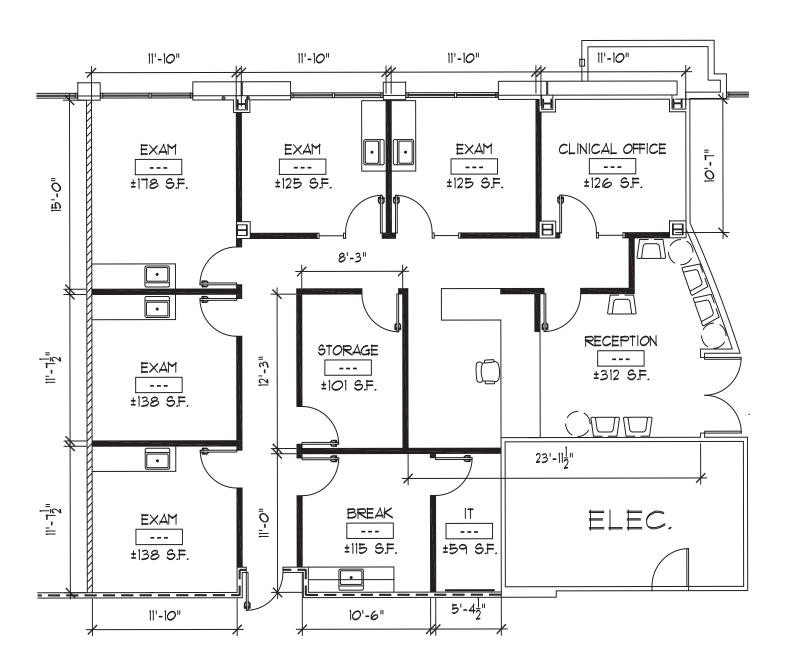


### 9245 Laguna Springs Dr., Elk Grove Suite 315 ±1,941 Office SF



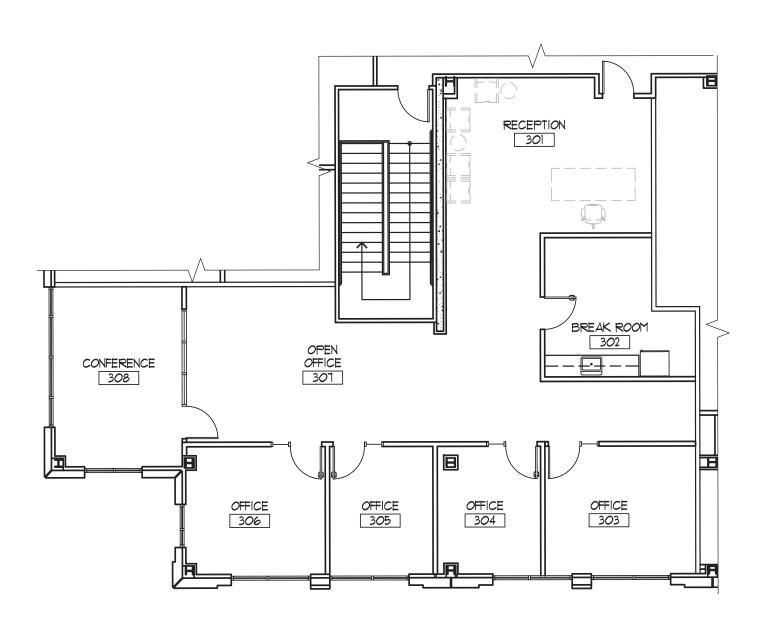


#### Suite 140 ±2,063 Office SF





#### Suite 380 ±2,100 Office SF





Suite 370 ±7,280 Office SF

