FOR LEASE

# Former Albertsons | Milton

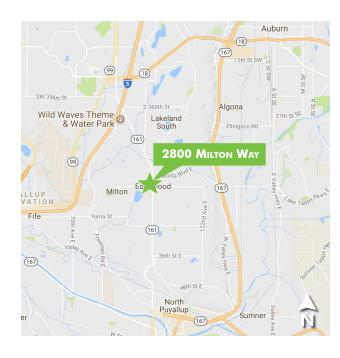


## **PROPERTY FEATURES**

- + Building size: 53,891 sq.ft.
- + Rental rate: \$12.00/SF, NNN
- + Co-tenants in the market include Safeway, Dollar Tree, Walgreens, Bank of America, La Petite Academy, Puerto Vallarta Mexican Restaurant and more
- + Across the street from new free-standing Taco Time and Starbucks with drive-through
- + Monument signage available
- + Abundant retail parking
- + Zoning: B Business District, City of Milton

### **TRAFFIC COUNTS**

+ Meridian Ave E. at 8th Street E. 43,000 VPD



**CONTACT US** 

### **Scott Blankenship**

### **CBRE**, Inc.

+1 206 292 6084 scott.blankenship@cbre.com

1420 5th Avenue, Suite 1700 Seattle, WA 98101

#### www.cbre.us/seattle



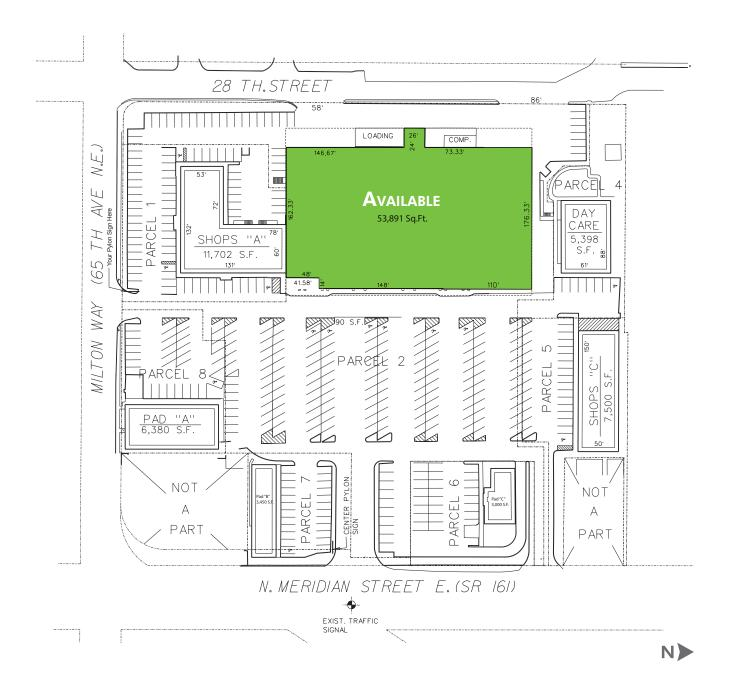
RETAIL

FOR LEASE

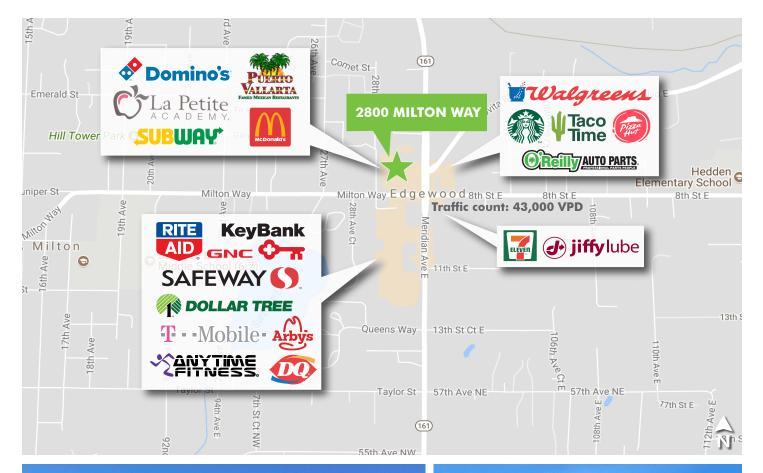
Former Albertsons | Milton

2800 MILTON WAY, MILTON, WA 98354

## SITE PLAN



## AMENITIES MAP



RETAIL



FOR LEASE

# Former Albertsons | Milton

### **Estimated Demographics**

		1 Mile	3 Miles	5 Miles
POPULATION	2017 Population - Current Year Estimate	8,805	48,280	176,118
	2022 Population - Five Year Projection	9,325	51,625	187,967
	2010 Population - Census	8,127	43,938	158,657
	2000 Population - Census	6,962	37,182	136,057
	2017 Median Age	39.1	38.5	36.8
HOUSEHOLDS	2017 Households - Current Year Estimate	3,298	17,914	66,387
	2022 Households - Five Year Projection	3,475	19,056	70,472
	2010 Households - Census	3,088	16,481	60,759
	2000 Households - Census	2,654	14,194	52,939
	Average Household Size	2.67	2.68	2.63
	Housing Units	3,191	17,713	65,856
RACE/ETHNICITY	White	77.2%	72.3%	67.2%
	Black or African American	3.1%	4.2%	5.6%
	Asian or Pacific Islander	10.1%	11.3%	13.1%
	American Indian or Alaska Native	1.1%	1.4%	1.5%
	Other Race	2.5%	4.7%	6.1%
	Hispanic	7.1%	10.8%	13.3%
INCOME	Average Household Income	\$93,535	\$89,032	\$80,714
	Median Household Income	\$74,431	\$71,122	\$63,760
	Per Capita Income	\$35,594	\$32,901	\$30,645
EDUCATION (Ages 25+)	Elementay (Grade Level 0 to 8)	1.2%	2.2%	3.4%
	Some High School (Grade Level 9 to 12)	3.8%	5.2%	5.3%
	High School Graduate	27.6%	25.7%	25.3%
	Some College	24.4%	25.4%	24.9%
	Associate`s Degree	13.1%	11.5%	11.2%
	Bachelor`s Degree	17.3%	17.3%	17.1%
	Graduate or Professional Degree	8.5%	8.1%	7.8%
BUSI- NESS	Total Businesses	258	1,567	7,175
	Total Employees	2,528	28,336	104,918

© 2019 CBRE, Inc. This information has been obtained from sources believed reliable. We have not verified it and make no guarantee, warranty or representation about it. Any projections, opinions, assumptions or estimates used are for example only and do not represent the current or future performance of the property. You and your advisors should conduct a careful, independent investigation of the property to determine to your satisfaction the suitability of the property for your needs. Photos herein are the property of their respective owners and use of these images without the express written consent of the United states and other context of the property of their respective owners and use of these images without the express written consent of the United States and other countries. All other marks displayed on this document are the property of their respective owners.

