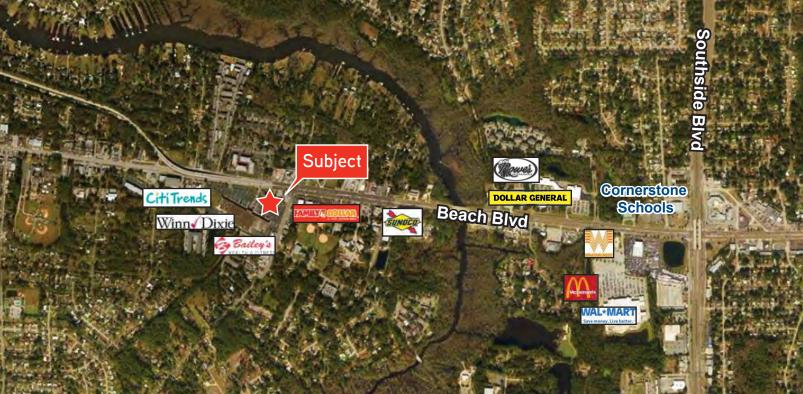
FOR SALE > RETAIL

Former Convenience Store on Beach Blvd

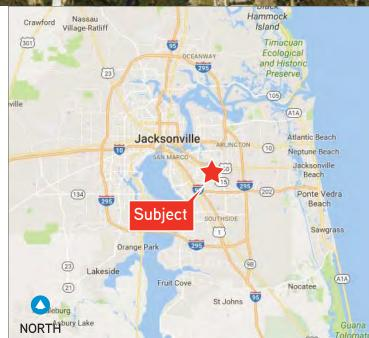


7624 BEACH BLVD, JACKSONVILLE, FL 32216 0.7± ACRES AVAILABLE



Property Features

- > Former Convenience Store
- > 2,300± SF building on 0.7± Acres of land
- > Zoning: CCG-2
- >62,500± cpd on Beach Blvd
- >11,500± cpd on Parental Home Rd
- > Existing Tire store on month-to-month lease
- Great location for a convenience store, liquor store, or pawn shop
- > Hard Corner with a traffic light
- > Asking Rate: \$700,000.00



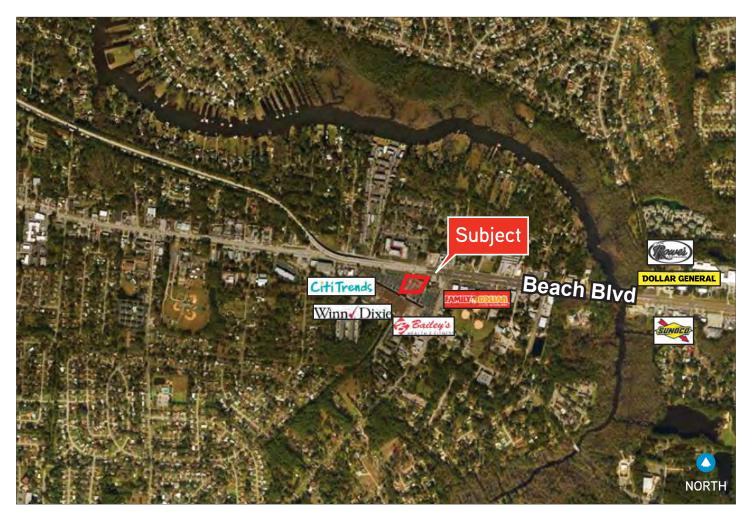
Street & Plat Map

7624 BEACH BLVD, JACKSONVILLE, FL 32216



Aerial

7624 BEACH BLVD, JACKSONVILLE, FL 32216



Demographics	1 Mile	3 Mile	5 Mile
Pop. Est. 2016	8,683	78,605	208,896
2016 Est. Households	3.771	33.524	86,651
2016 Est. Avg. HH Income	\$62,699	\$60,941	\$64,448

Source: Nielsen

Traffic Count	Daily	Trucks
Beach Blvd	25,000	3,100
Parental Home Rd	11.500	230

Source: Florida Department of Transportation (FDOT)

Demographics

7624 BEACH BLVD, JACKSONVILLE, FL 32216

2016 Est. Population by Single-Classification Race	8,683		78,605		208,896	
White Alone	6,869	79.11%	50,865	64.71%	131,809	63.10%
Black or African American Alone	1,124	12.95%	16,306	20.74%	47,900	22.93%
Amer. Indian and Alaska Native Alone	27	0.31%	318	0.40%	872	0.42%
Asian Alone	201	2.31%	4,474	5.69%	12,199	5.84%
Native Hawaiian and Other Pac. Isl. Alone	15	0.17%	70	0.09%	220	0.11%
Some Other Race Alone	213	2.45%	3,609	4.59%	8,097	3.88%
Two or More Races	234	2.70%	2,963	3.77%	7,798	3.73%
2016 Est. Population by Hispanic or Latino Origin	8,683		78,605		208,896	
Not Hispanic or Latino	7,851	90.41%	67,395	85.74%	181,639	86.95%
Hispanic or Latino	832	9.59%	11,210	14.26%	27,257	13.05%
Mexican	132	15.87%	2,562	22.85%	5,893	21.62%
Puerto Rican	238	28.64%	2,890	25.78%	7,785	28.56%
Cuban	189	22.73%	1,774	15.83%	4,049	14.85%
All Other Hispanic or Latino	273	32.76%	3,985	35.54%	9,531	34.97%
2016 Est. Hisp. or Latino Pop by Single-Class. Race	832		11,210		27,257	
White Alone	518	62.27%	6,391	57.01%	15,808	57.99%
Black or African American Alone	44	5.24%	556	4.96%	1,565	5.74%
American Indian and Alaska Native Alone	4	0.50%	92	0.82%	243	0.89%
Asian Alone	5	0.57%	45	0.40%	155	0.57%
Native Hawaiian and Other Pacific Islander Alone	0	0.05%	7	0.06%	23	0.09%
Some Other Race Alone	186	22.36%	3,364	30.00%	7,478	27.43%
Two or More Races	75	9.01%	754	6.73%	1,986	7.29%
2016 Est. Pop by Race, Asian Alone, by Category	201		4,474		12,199	
Chinese, except Taiwanese	29	14.32%	167	3.73%	645	5.29%
Filipino	32	15.93%	763	17.05%	3,307	27.11%
Japanese	2	1.18%	62	1.39%	100	0.82%
Asian Indian	95	47.44%	2,135	47.71%	3,611	29.60%
Korean	1	0.60%	301	6.73%	438	3.59%
Vietnamese	16	8.07%	443	9.90%	1,285	10.54%
Cambodian	10	5.13%	171	3.82%	364	2.98%
Hmong	0	0.00%	0	0.00%	0	0.00%
Laotian	0	0.00%	45	1.01%	94	0.77%
Thai	1	0.52%	21	0.47%	181	1.48%
All Other Asian Races Including 2+ Category	14	6.82%	366	8.19%	2,173	17.81%

0.7± Acres Available

7624 BEACH BLVD, JACKSONVILLE, FL 32216



Contact Us

GARY MONTOUR +1 904 358 1206 | EXT 1116 JACKSONVILLE, FL gary.montour@colliers.com

JEREMY MARTIN +1 904 358 1206 | EXT 1115 JACKSONVILLE, FL jeremy.martin@colliers.com

Please contact us to see this property

COLLIERS INTERNATIONAL NORTHEAST FLORIDA 50 N. Laura Street, Suite 1725 Jacksonville, FL 32202 www.colliers.com/jacksonville

This document has been prepared by COLLIERS INTERNATIONAL | Northeast Florida for advertising and general information only. COLLIERS INTERNATIONAL makes no guarantees, representations or warranties of any kind, expressed or implied, regarding the information including, but not limited to, warranties of content, accuracy and reliability. Any interested party should undertake their own inquiries as to the accuracy of the information. COLLIERS INTÉRNATIONAL excludes unequivocally all inferred or implied terms, conditions and warranties arising out of this document and excludes all liability for loss and damages arising there from. COLLIERS INTERNATIONAL is a worldwide affiliation of independently owned and operated companies. This publication is 7035 the copyrighted property of COLLIERS INTERNATIONAL and /or its licensor(s). © 2016. All rights reserved.





Summary (7035)



Building/Space

Construction Status: Existing
Primary Use: Retail
Secondary Use: Land - Retail

Year Built: 1968
Buildings: 1
Construction Type: Block

Utilities

Former Convenience Store on Beach Blvd 7624 Beach Blvd Jacksonville, FL 32216

County: Duval

Market: Jacksonville
Sub Market: Southside

Property Near: Near Parental Home Rd.

Land Size (Acres)0.7 AcresLot Dimensions (LxW):150Available SF:2,291 SFBuilding SF:2,291 SFRetail SF:2,291 SF

General Listing/Transaction Information1

Asking Price: \$700,000.00 \$305.54 Per SF

Max Contig SF:2,291 SFTransaction Type:Sale

Parking

Site

Land SF:30,492 SFParcel Number:136948-0010Zoning:CCG-2Access:GreatVisibility:Great

Frontage Traffic Count: 182' on Beach Blvd and 150' on

Parental Home Rd

Floodplain: 185

Contacts

Listing Broker(s) Gary Montour

Colliers International | Northeast Florida

904.861.1116

gary.montour@colliers.com

Jeremy Martin

Colliers International | Northeast Florida

904 861 1115

jeremy.martin@colliers.com

Comments

Listing Comments:

- -Former Convenience Store
- -2,300+/- sf building on 0.7 \pm Acres of land
- -Zoning: CCG-2
- -62,500 \pm cpd on Beach Blvd
- -11,500± cpd on Parental Home Rd
- -Existing Tire store on month-to-month lease
- -Great location for a convenience store, liquor store, or pawn shop
- -Hard Corner with a traffic light