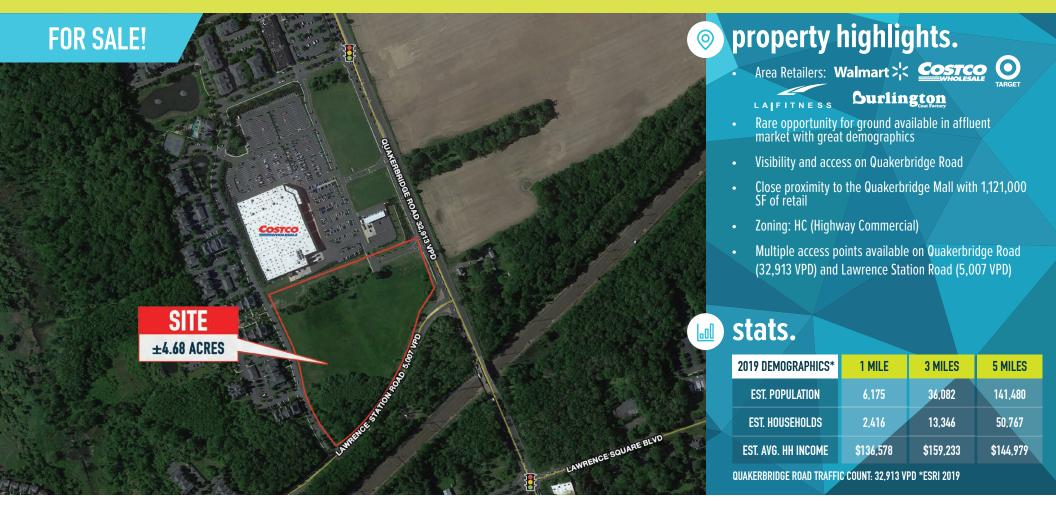
DEVELOPMENT OPPORTUNITY 4080 QUAKERBRIDGE ROAD LAWRENCEVILLE, NJ

±4.68 AC LAND FOR SALE!





GREG JONES

office 610.825.5222
direct 610.260.2662
gjones@metrocommercial.com

MELISSA LIPPE

office 610.825.5222 direct 610.260.2677 mlippe@metrocommercial.com

MetroCommercial.com | PHILADELPHIA, PA | PLYMOUTH MEETING, PA | MOUNT LAUREL, NJ | NAPLES, FL

METRO[®]

REAL ESTATE, INC.

demographic highlights:

*DEMOGRAPHICS BASED ON A 5-MILE RADIUS







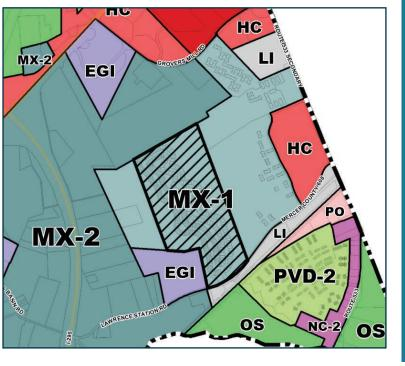
zoning:

Permitted Uses:

- Retail
- Restaurants
- Department
- Banks
- Office
- Theaters
- Recreation
- Auto Sales
- Car Wash
- Government

4080 QUAKERBRIDGE ROAD

LAWRENCEVILLE. NJ



💿 site data


- Acres:
- Square Foot:
- Zoning:
- ±4.68 AC ±204,266 SF of land area HC - Highway Commercial

Township: County: Lawrence Township, NJ Mercer County

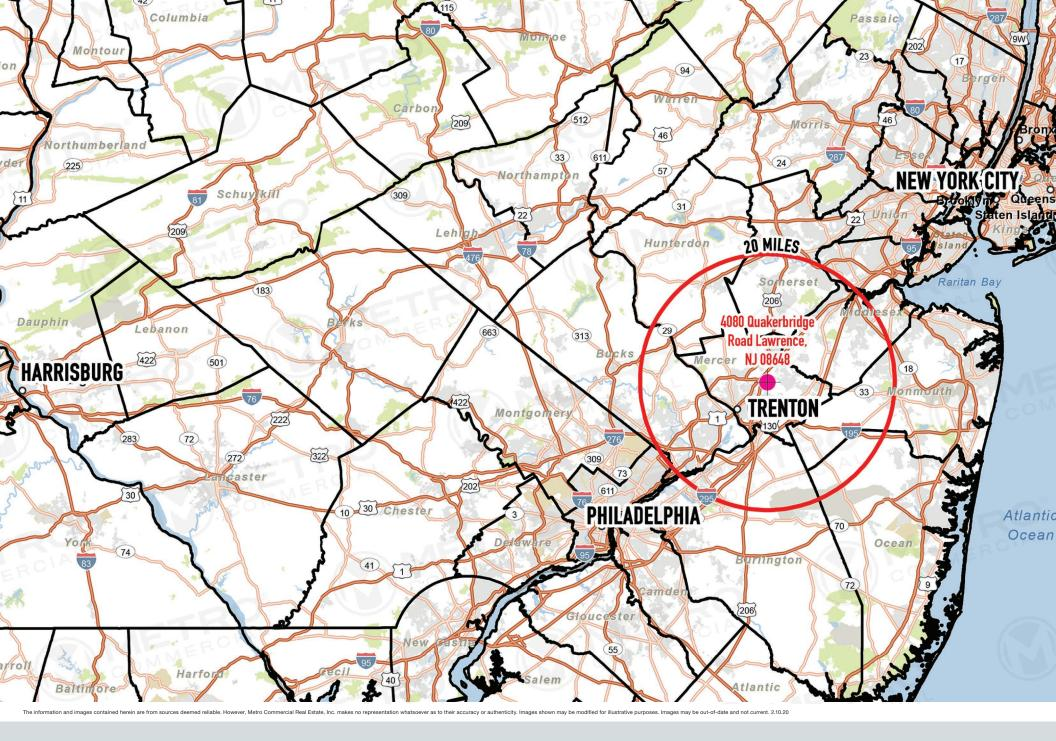
About Lawrenceville:

Lawrenceville is located within Lawrence Township in Mercer County, New Jersey approximately 42 miles from Center City Philadelphia. Lawrenceville is located roughly halfway between Princeton and Trenton. Lawrenceville is accessible by Intestate 95 and Route 1. Lawrenceville is commonly known for its prestigious hospitals, Capital Health and Princeton Healthcare System and distinguished schools including close proximity to Princeton University with approximately 8,623 students and continuously growing.

e information and images contained herein are from sources deemed reliable. However, Metro Commercial Real Estate, Inc. makes no representation whatsoever as to their accuracy or authenticity. Images shown may be modified for illustrative purposes. Images may be out-of-date and not current. 210







4080 QUAKERBRIDGE ROAD LAWRENCEVILLE, NJ

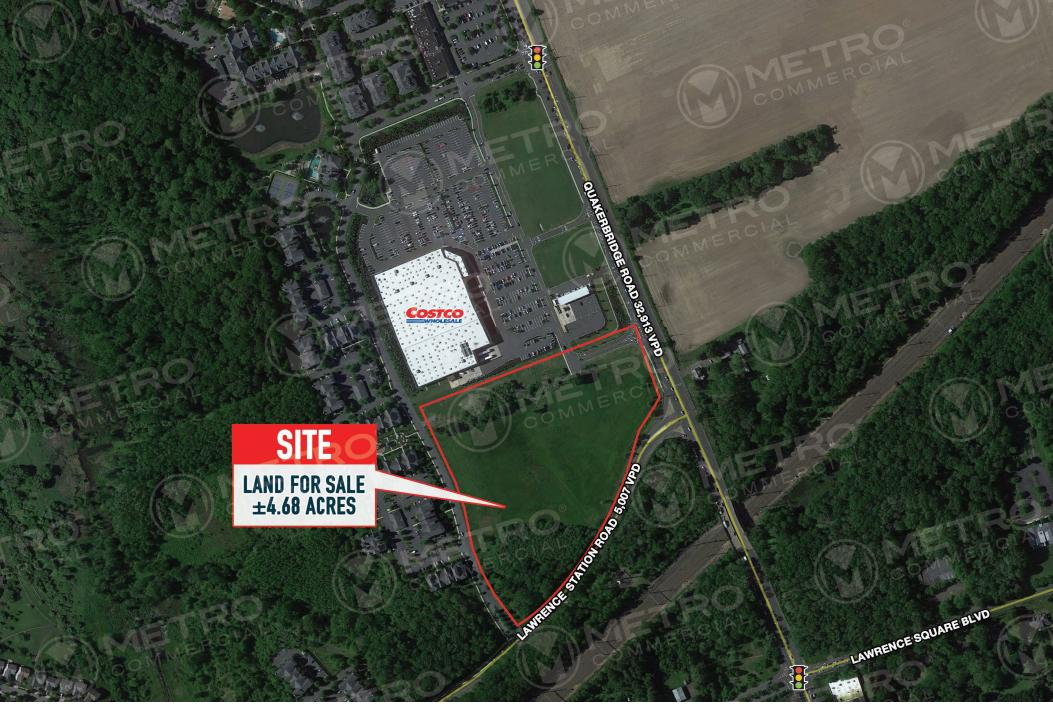




The information and images contained herein are from sources deemed reliable. However, Metro Commercial Real Estate, Inc. makes no representation whatsoever as to their accuracy or authenticity. Images shown may be modified for illustrative purposes. Images may be out-of-date and not current. 2.10.2







e information and images contained herein are from sources deemed reliable. However, Metro Commercial Real Estate, Inc. makes no representation whatsoever as to their accuracy or authenticity. Images shown may be modified for illustrative purposes. Images may be out-of-date and not current. 2.10.20



4080 QUAKERBRIDGE ROAD Lawrenceville, NJ

4080 QUAKERBRIDGE ROAD LAWRENCEVILLE, NJ



