### MILL CREEK DISTRIBUTION CENTER

21844 76th Avenue S, Kent



# For Lease



kiddermathews.com

## ±25,000 SF total; ±1,030 SF office

20 dock-high doors and 1 grade-level loading door

21'-22' clear height

Lease rates: \$0.40/SF shell, NNN; \$0.75/SF office, NNN

......

M-3 heavy industrial zoning

Cross-dock facility; up to 14 trailer stalls included

Available April 1, 2013

#### Contact

**Doug Klein, SIOR** Senior Vice President, Partner 206.248.7348

dklein@kiddermathews.com

Kraig Heeter
Associate Vice President
206.248.7313
kheeter@kiddermathews.com

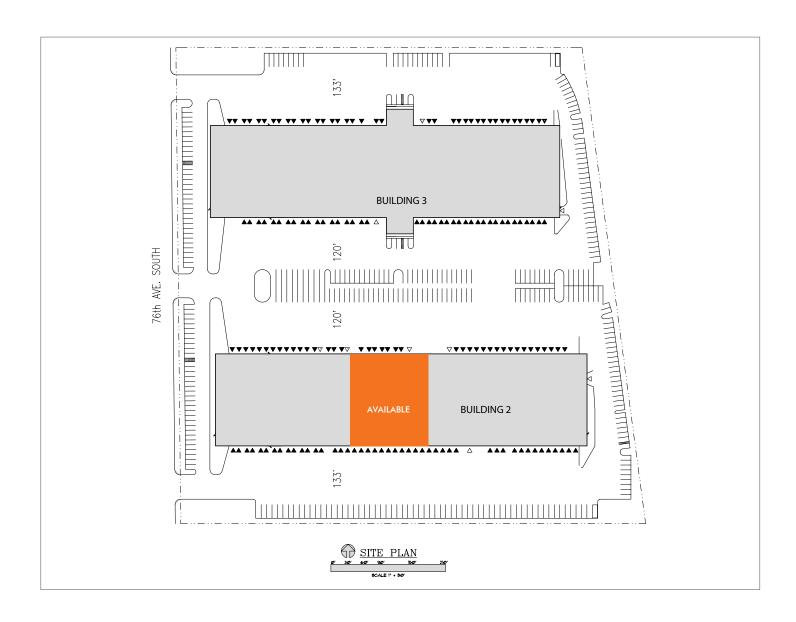
Owned by





## Mill Creek Distribution Center

Site Plan

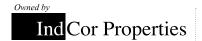


#### Contact

Doug Klein, SIOR
Senior Vice President, Partner
206.248.7348
dklein@kiddermathews.com

Kraig Heeter
Associate Vice President
206.248.7313
kheeter@kiddermathews.com

kiddermathews.com



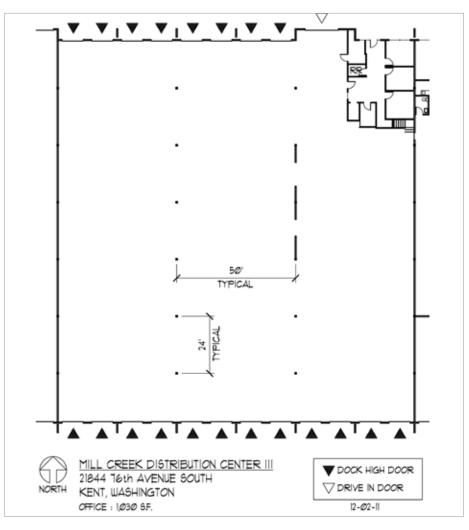


## Mill Creek Distribution Center

### Floor Plan

### Mill Creek Distribution Center

A 226,000 SF industrial park developed in 1989 and 1990 and features tremendous access to I-5 and SR-167 via 76th Avenue S and S 212th Street. The park is designed with tenants who require extensive use of dock doors for their operation and is unique as a result of the availability of trailer parking for most spaces. The park is professionally managed and leased by Kidder Mathews.



#### Contact

Doug Klein, SIOR Senior Vice President, Partner 206.248.7348 dklein@kiddermathews.com

Kraig Heeter
Associate Vice President
206.248.7313
kheeter@kiddermathews.com



kiddermathews.com



