

PROPERTY SUMMARY

Arcadia Green 6155 East Indian School Road | Scottsdale, AZ 85251



PROPERTY SUMMARY

Availability: 2nd Floor Spec Suite

3,498 RSF

Building Size: 10,437 RSF

Load Factor: 7.675%

Lease Rate: \$38.00/RSF Full Service

With Base Year

Type: General Office Parking: 3.85:1,000 SF

32 Covered

10 Uncovered

Zoning: S-R (Scottsdale)

SPEC SUITE

Move-in Ready white and light Class A Spec Suite with spectacular views of Camelback Mountain. Exposed ceilings. Frosted glass throughout. LAST SPACE AVAILABLE.

PROPERTY OVERVIEW

Two Story Garden Office Complex. The current owner has invested wisely in low water desert landscaping and solar panels that keep the expenses down, with timeless architecture and an impressive glass line. The property has common restrooms and an elevator to go along with a great outdoor courtyard for having lunch or meetings. Located less that 2 miles to the west of Old Town Scottsdale and just south from Arcadia. This truly is a unique and conveniently located building in a submarket with very few opportunities.



PROPERTY DESCRIPTION

Arcadia Green 6155 East Indian School Road | Scottsdale, AZ 85251



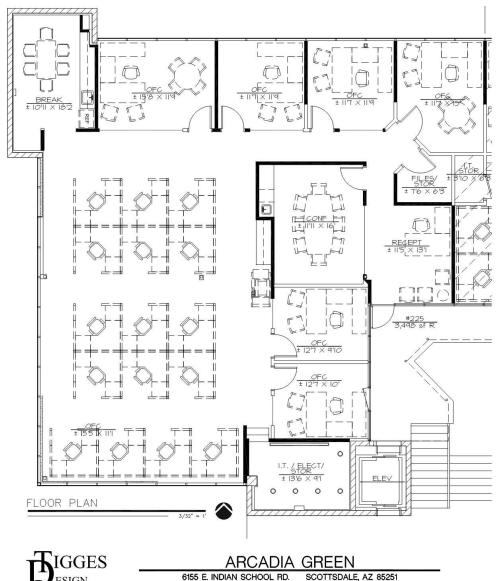
PROPERTY DESCRIPTION

Wakeman Integrity, LLC has been awarded the Exclusive Listing for Arcadia Green located at 6155 East Indian School Road. The property is a wonderful two-story office building consisting of approximately 10,437 square feet. A property like this doesn't come available often. With over 200 feet of frontage on Indian School, the signage potential is fantastic. The building was designed to take advantage of the Camelback Mountain views from the second floor.

The current owner has invested wisely in low water desert landscaping that keep the expenses down, along with timeless architecture and an impressive glass line. Owner invested \$750,000 in solar panels in 2009 bringing the expense for gas and electric to \$1,575 yearly. A Hugh Savings! Common restrooms and an elevator accompany a great outdoor courtyard that is ideal for lunch or meetings.

Located less that 2 miles west of Old Town Scottsdale and just south from Arcadia, this truly is a unique and conveniently located building in a submarket with very few opportunities.







SPEC SUITE #225 (3,498 sf R)

JOB # 2021-00

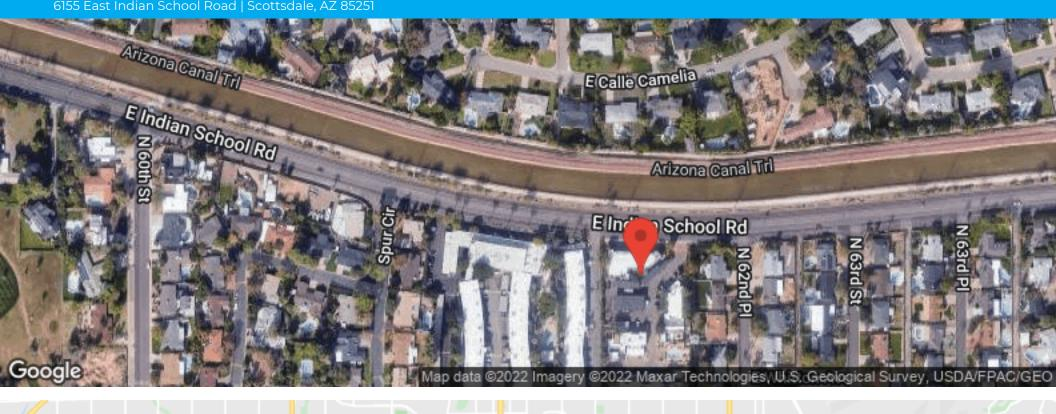
1-12-2022

DRAWN BY: JT



LOCATION MAPS

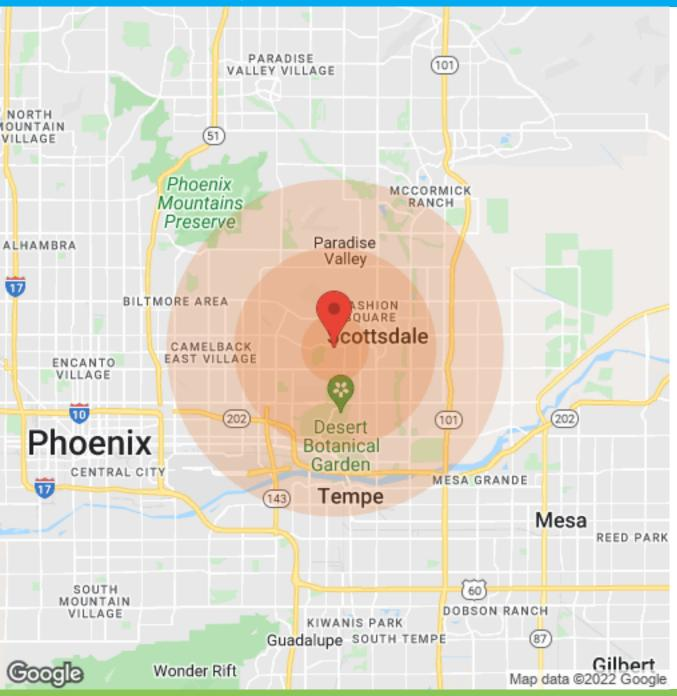
Arcadia Green 6155 East Indian School Road | Scottsdale, AZ 85251





DEMOGRAPHICS

Arcadia Green 6155 East Indian School Road | Scottsdale, AZ 85251



Population	1 Mile	3 Miles	5 Miles
Male	5,832	49,205	117,731
Female	6,002	49,745	118,280
Total Population	11,834	98,950	236,011
Age	1 Mile	3 Miles	5 Miles
Ages 0-14	2,251	17,129	43,347
Ages 15-24	1,405	9,911	25,417
Ages 55-64	1,423	11,788	26,569
Ages 65+	2,255	19,336	43,144
Race	1 Mile	3 Miles	5 Miles
White	10,599	80,438	179,332
Black	241	3,774	9,953
Am In/AK Nat	56	1,628	5,292
Hawaiian	N/A	50	111
Hispanic	2,666	23,861	75,635
Multi-Racial	1,766	23,670	75,360
Income	1 Mile	3 Miles	5 Miles
Income Median	1 Mile \$58,195	3 Miles \$49,646	5 Miles \$46,756
Median	\$58,195	\$49,646	\$46,756
Median < \$15,000	\$58,195 518	\$49,646 6,685	\$46,756 15,857
Median < \$15,000 \$15,000-\$24,999	\$58,195 518 625	\$49,646 6,685 5,247	\$46,756 15,857 12,312
Median < \$15,000 \$15,000-\$24,999 \$25,000-\$34,999	\$58,195 518 625 584	\$49,646 6,685 5,247 5,337	\$46,756 15,857 12,312 12,149
Median < \$15,000 \$15,000-\$24,999 \$25,000-\$34,999 \$35,000-\$49,999	\$58,195 518 625 584 488	\$49,646 6,685 5,247 5,337 6,759	\$46,756 15,857 12,312 12,149 14,527
Median < \$15,000 \$15,000-\$24,999 \$25,000-\$34,999 \$35,000-\$49,999 \$50,000-\$74,999	\$58,195 518 625 584 488 975	\$49,646 6,685 5,247 5,337 6,759 7,802	\$46,756 15,857 12,312 12,149 14,527 17,098
Median < \$15,000 \$15,000-\$24,999 \$25,000-\$34,999 \$35,000-\$49,999 \$50,000-\$74,999 \$75,000-\$99,999	\$58,195 518 625 584 488 975 550	\$49,646 6,685 5,247 5,337 6,759 7,802 5,321	\$46,756 15,857 12,312 12,149 14,527 17,098 10,428
Median < \$15,000 \$15,000-\$24,999 \$25,000-\$34,999 \$35,000-\$49,999 \$50,000-\$74,999 \$75,000-\$99,999 \$10,0000-\$149,999	\$58,195 518 625 584 488 975 550	\$49,646 6,685 5,247 5,337 6,759 7,802 5,321 5,005	\$46,756 15,857 12,312 12,149 14,527 17,098 10,428 10,515
Median < \$15,000 \$15,000-\$24,999 \$25,000-\$34,999 \$35,000-\$49,999 \$50,000-\$74,999 \$75,000-\$99,999 \$10,0000-\$149,999 \$150,000-\$199,999	\$58,195 518 625 584 488 975 550 631 263	\$49,646 6,685 5,247 5,337 6,759 7,802 5,321 5,005 1,991	\$46,756 15,857 12,312 12,149 14,527 17,098 10,428 10,515 3,971
Median < \$15,000 \$15,000-\$24,999 \$25,000-\$34,999 \$35,000-\$49,999 \$50,000-\$74,999 \$75,000-\$99,999 \$10,0000-\$149,999 \$150,000-\$199,999 > \$200,000	\$58,195 518 625 584 488 975 550 631 263 619	\$49,646 6,685 5,247 5,337 6,759 7,802 5,321 5,005 1,991 2,601	\$46,756 15,857 12,312 12,149 14,527 17,098 10,428 10,515 3,971 5,531
Median < \$15,000 \$15,000-\$24,999 \$25,000-\$34,999 \$35,000-\$49,999 \$50,000-\$74,999 \$75,000-\$99,999 \$10,0000-\$149,999 \$150,000-\$199,999 > \$200,000 Housing	\$58,195 518 625 584 488 975 550 631 263 619	\$49,646 6,685 5,247 5,337 6,759 7,802 5,321 5,005 1,991 2,601 3 Miles	\$46,756 15,857 12,312 12,149 14,527 17,098 10,428 10,515 3,971 5,531
Median < \$15,000 \$15,000-\$24,999 \$25,000-\$34,999 \$35,000-\$49,999 \$50,000-\$74,999 \$10,0000-\$149,999 \$150,000-\$199,999 > \$200,000 Housing Total Units	\$58,195 518 625 584 488 975 550 631 263 619 1 Mile 6,798	\$49,646 6,685 5,247 5,337 6,759 7,802 5,321 5,005 1,991 2,601 3 Miles 59,153	\$46,756 15,857 12,312 12,149 14,527 17,098 10,428 10,515 3,971 5,531 5 Miles
Median < \$15,000 \$15,000-\$24,999 \$25,000-\$34,999 \$35,000-\$49,999 \$50,000-\$74,999 \$75,000-\$99,999 \$10,0000-\$149,999 \$150,000 Housing Total Units Occupied	\$58,195 518 625 584 488 975 550 631 263 619 1 Mile 6,798 5,699	\$49,646 6,685 5,247 5,337 6,759 7,802 5,321 5,005 1,991 2,601 3 Miles 59,153 49,397	\$46,756 15,857 12,312 12,149 14,527 17,098 10,428 10,515 3,971 5,531 5 Miles 128,151 107,455

